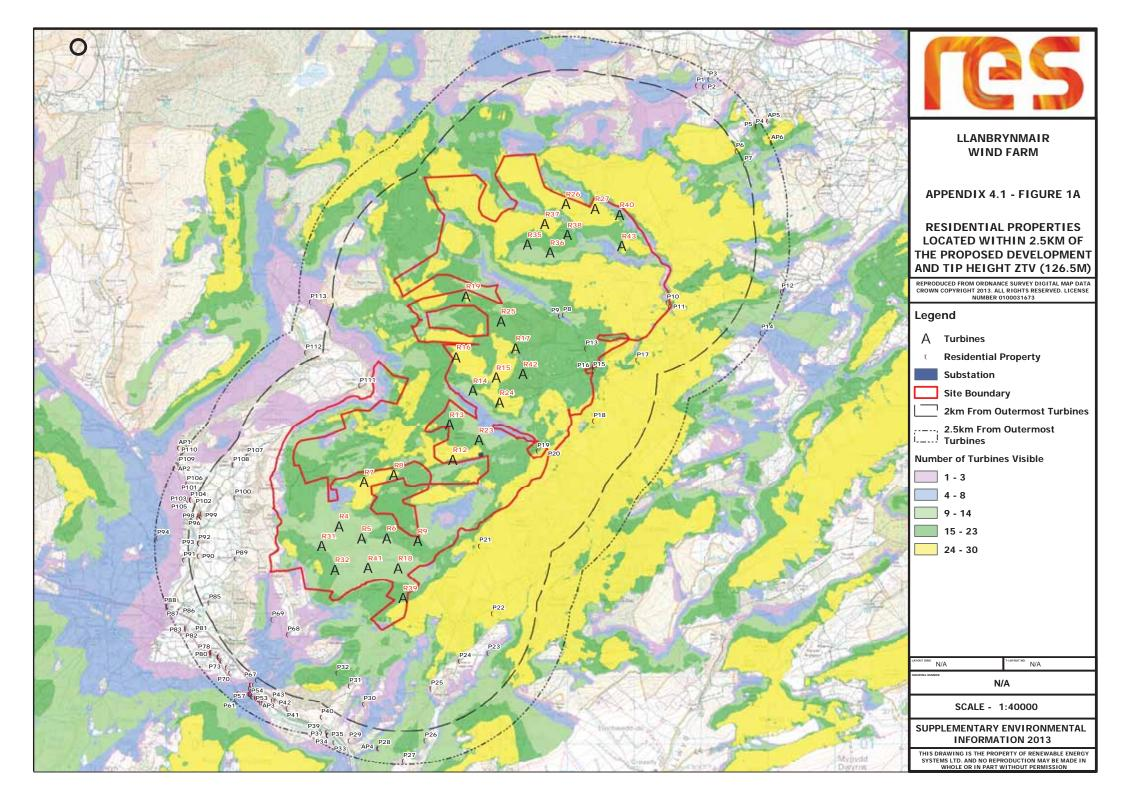
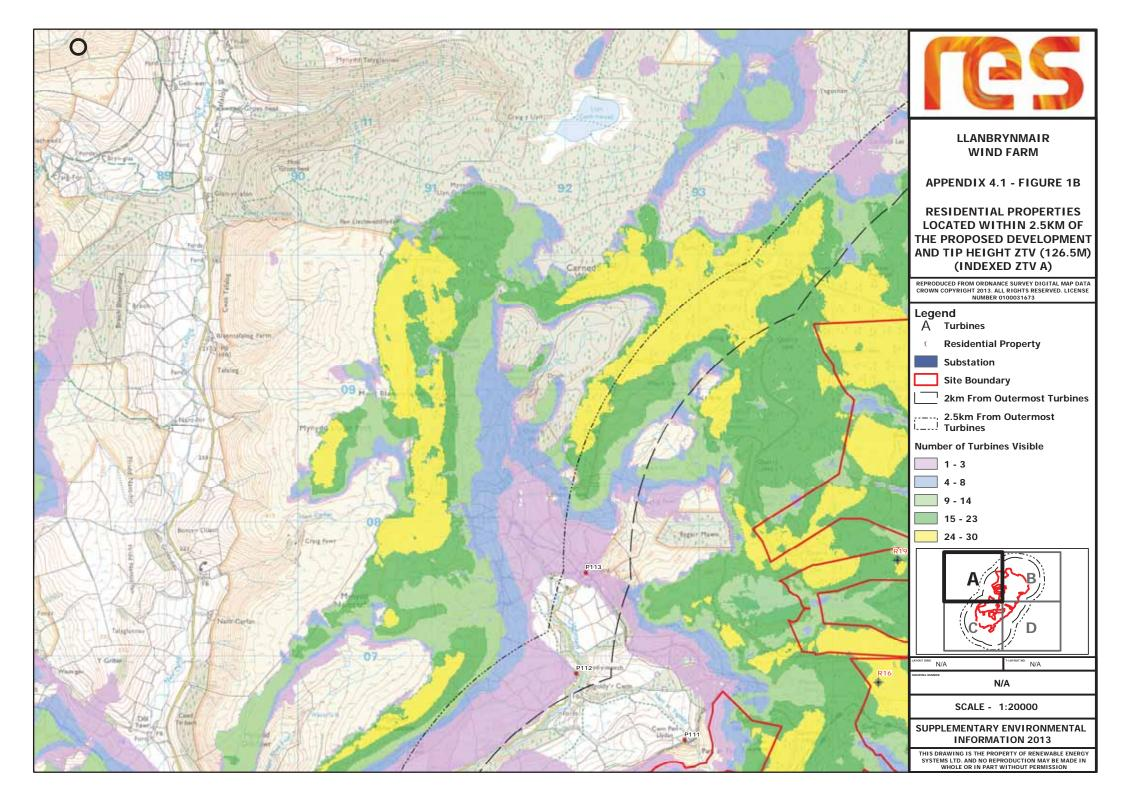
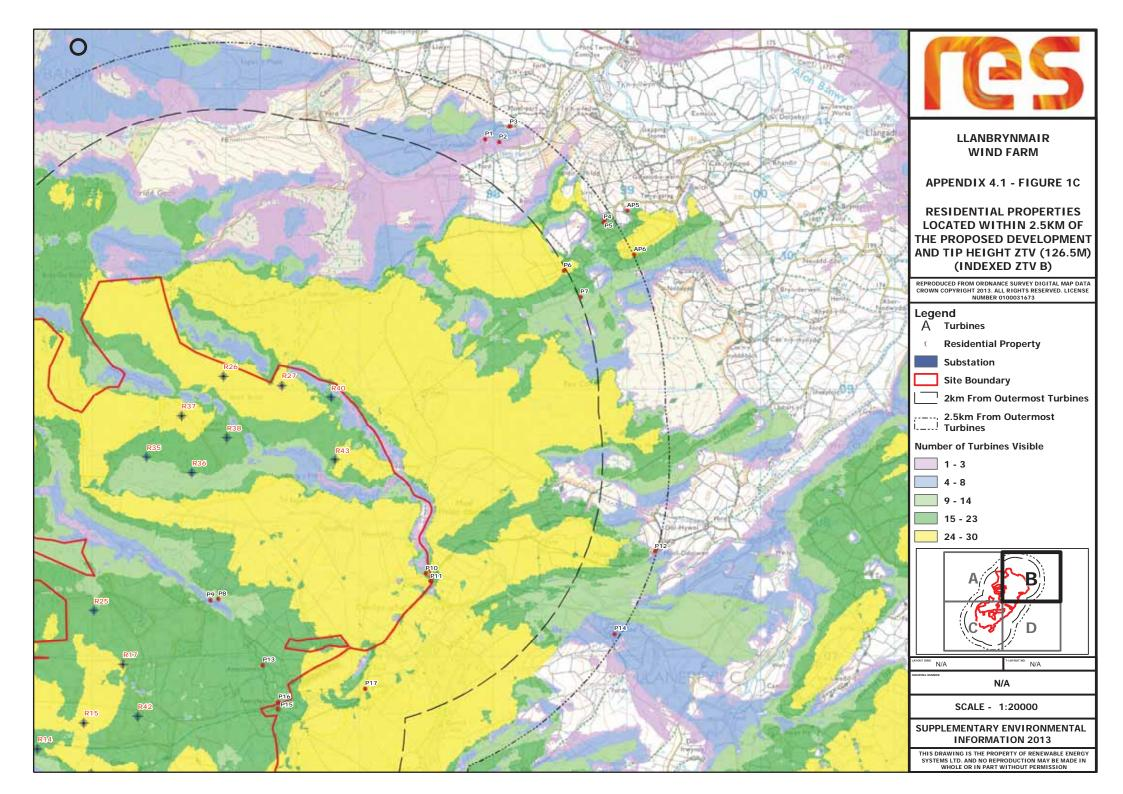
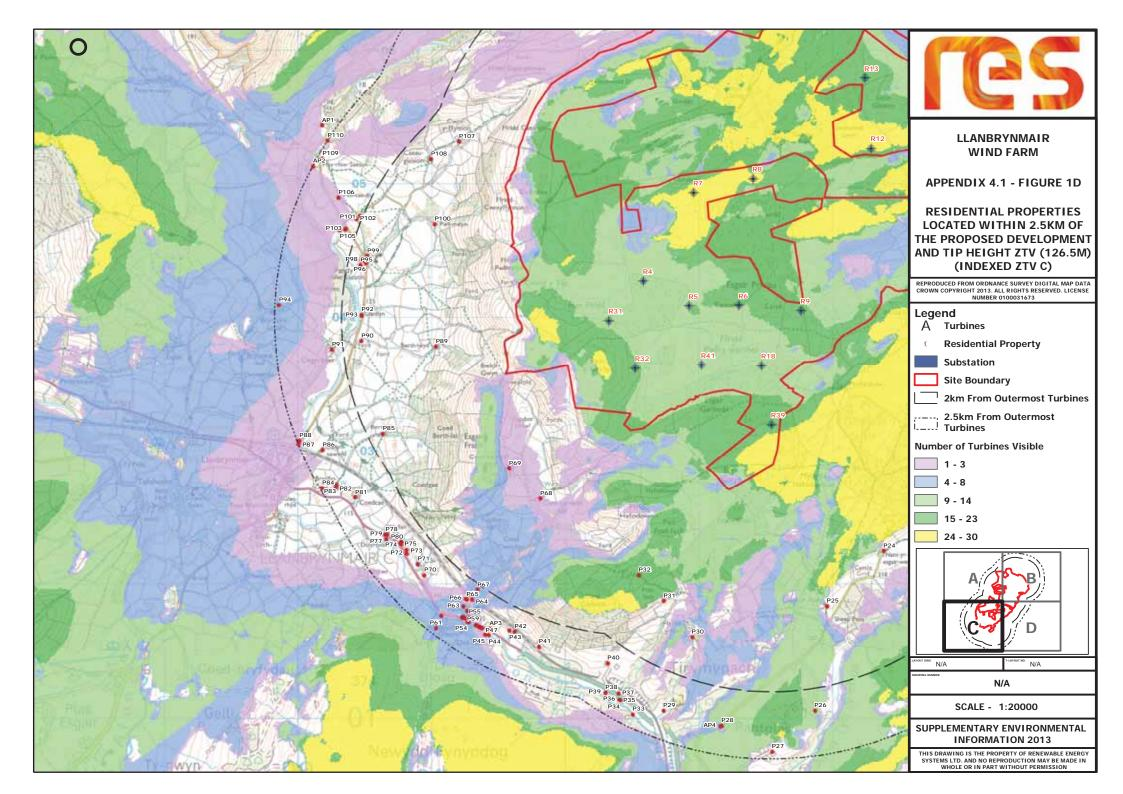
APPENDIX 3.3 - LANDSCAPE AND VISUAL IMPACT ASSESSMENT RESIDENTIAL AMENITY SECTION 4.1

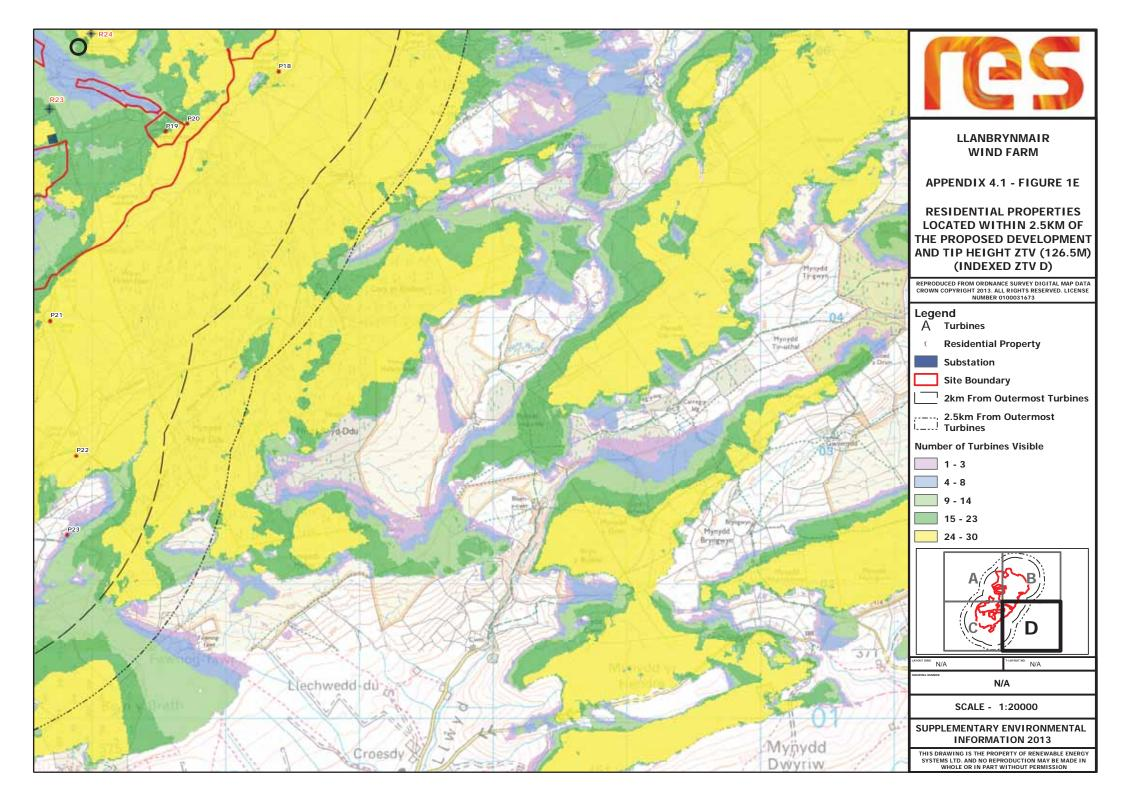
APPENDIX 4.1: RESIDENTIAL VISUAL AMENITY ASSESSMENT - FIGURES

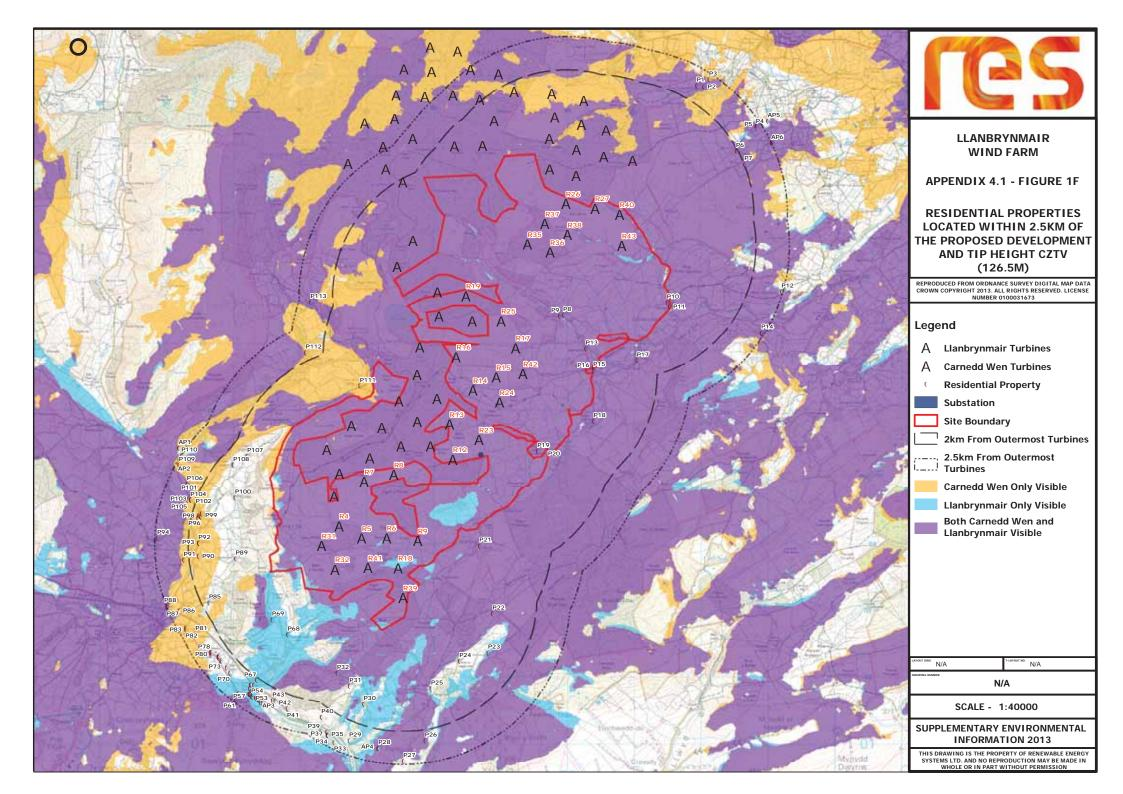


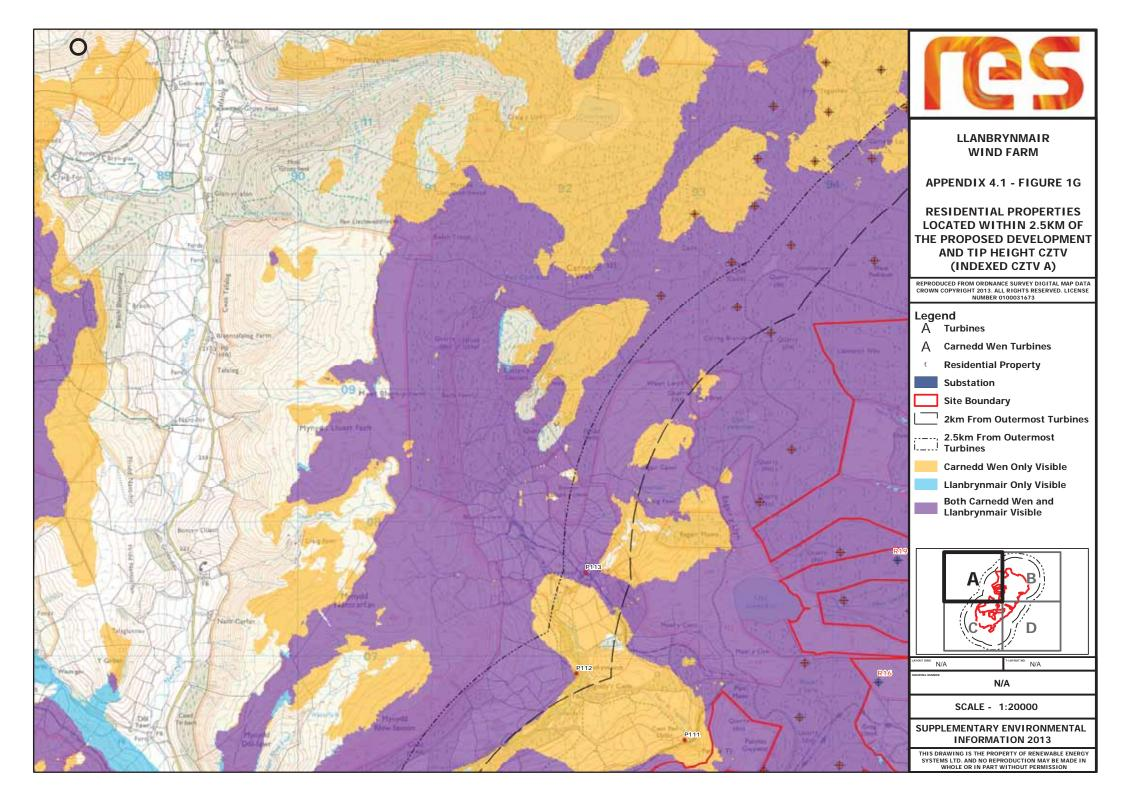


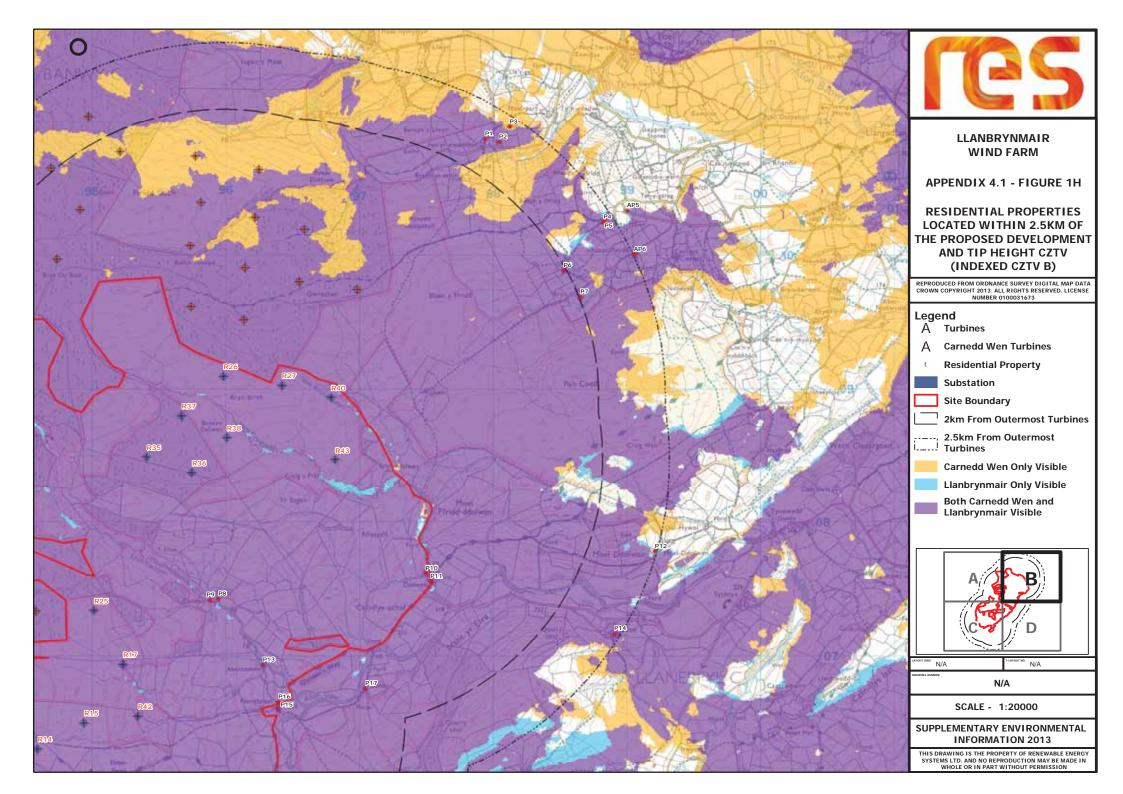


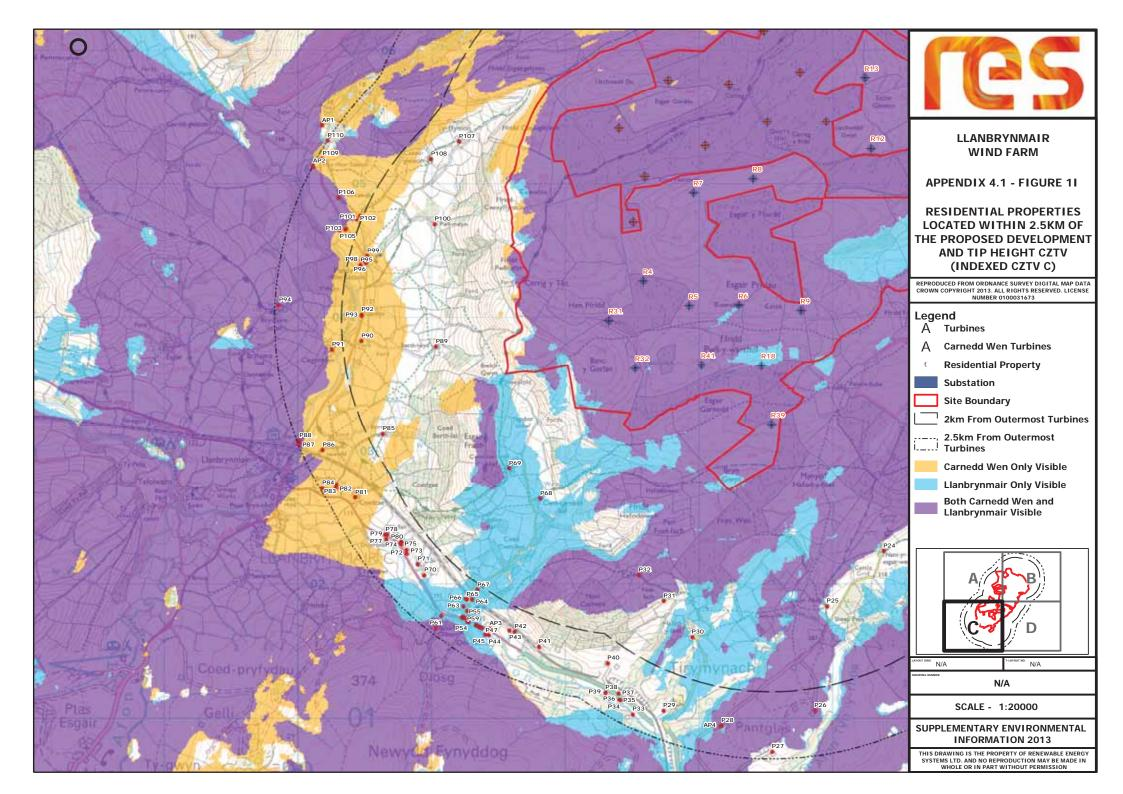


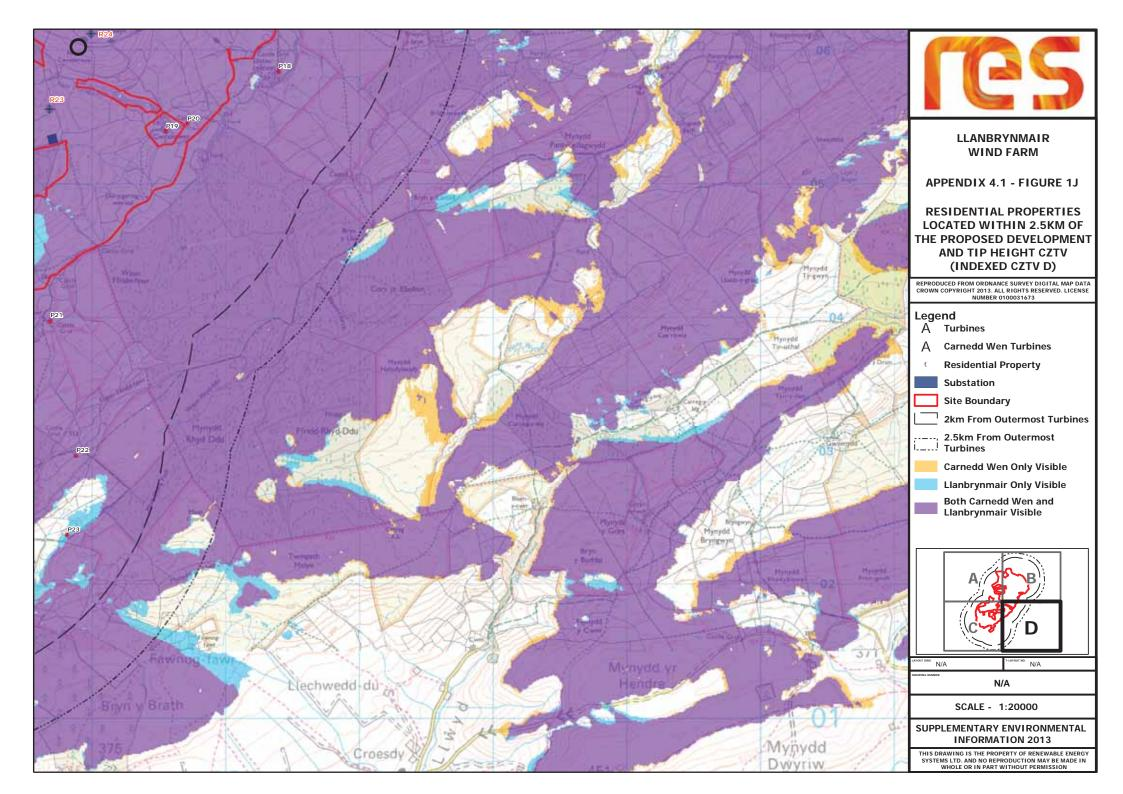










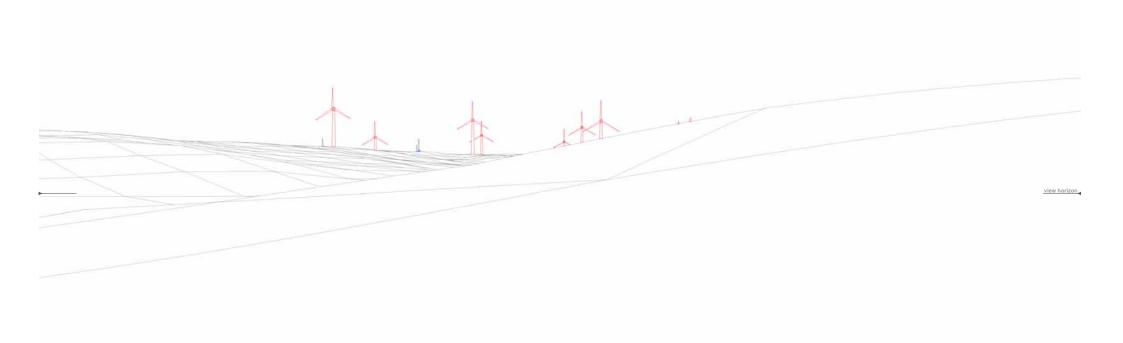




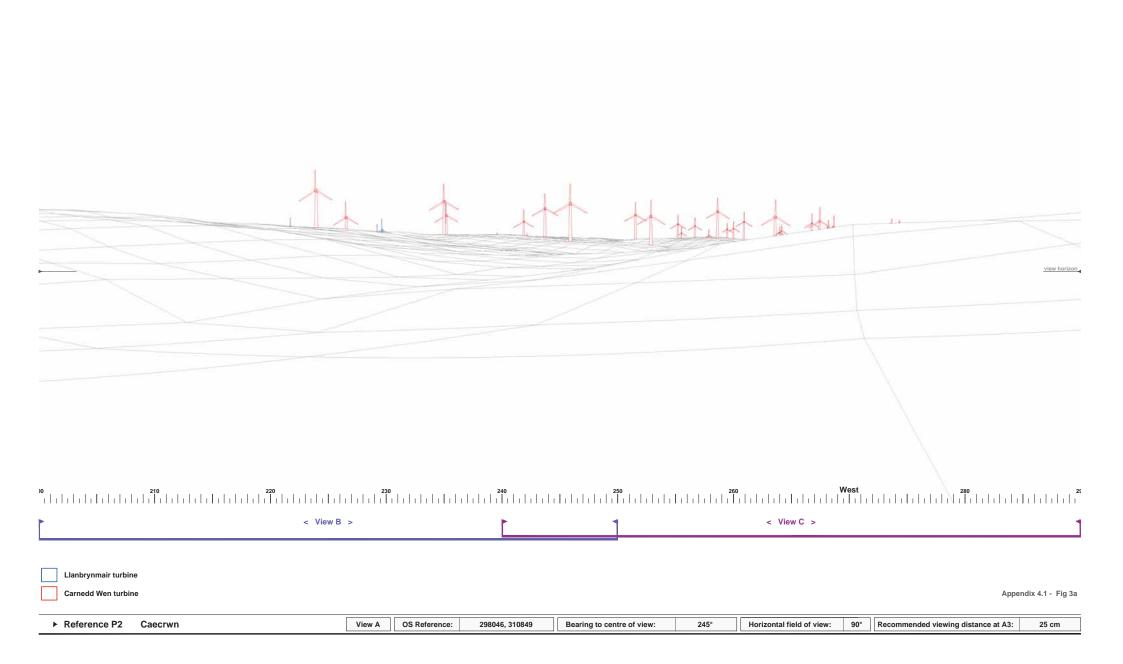
APPENDIX 4.1: RESIDENTIAL VISUAL AMENITY ASSESSMENT - WIREFRAMES

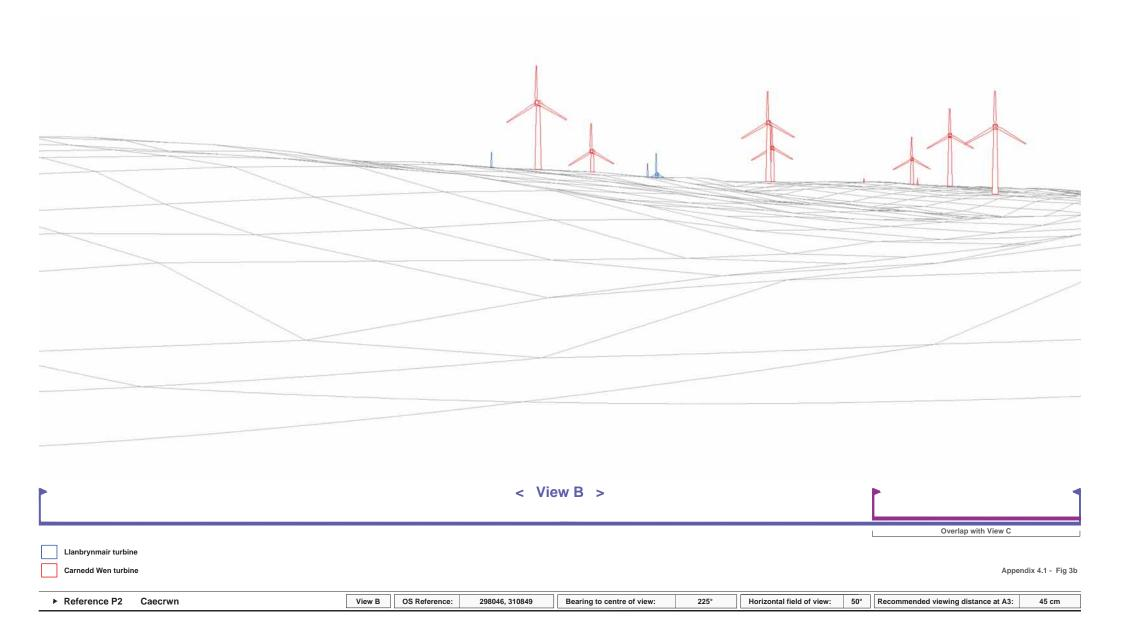


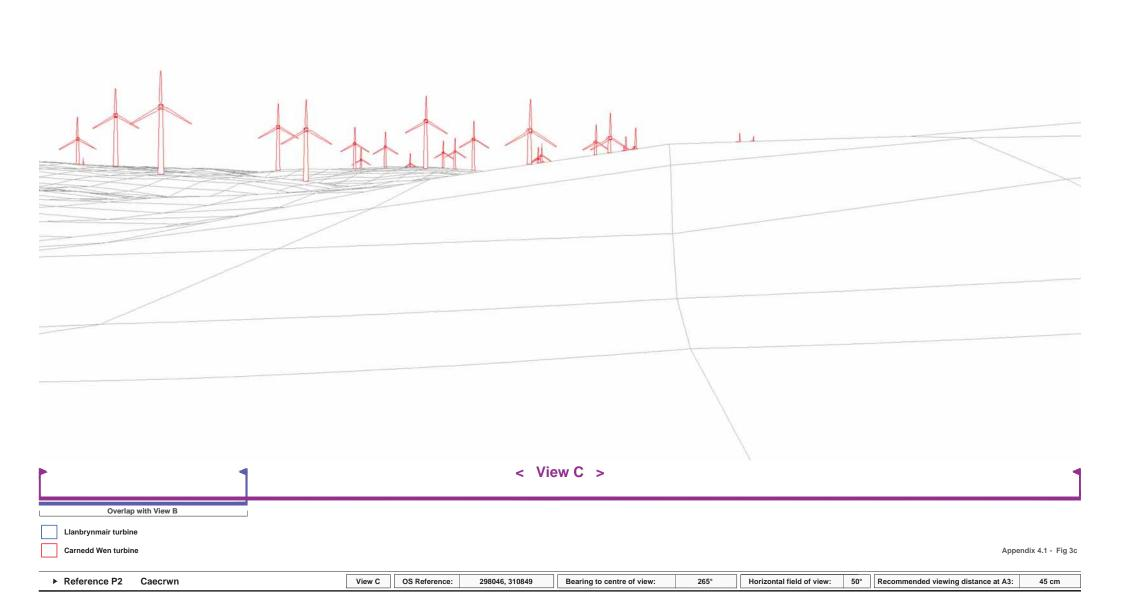
Llanbrynmair turbine									
Carnedd Wen turbine								Арре	endix 4.1 - Fig 2a
► Reference P1 Pen Yr Eisteddfod	View A	OS Reference:	297941, 310870	Bearing to centre of view:	240°	Horizontal field of view:	90°	Recommended viewing distance at A3:	25 cm



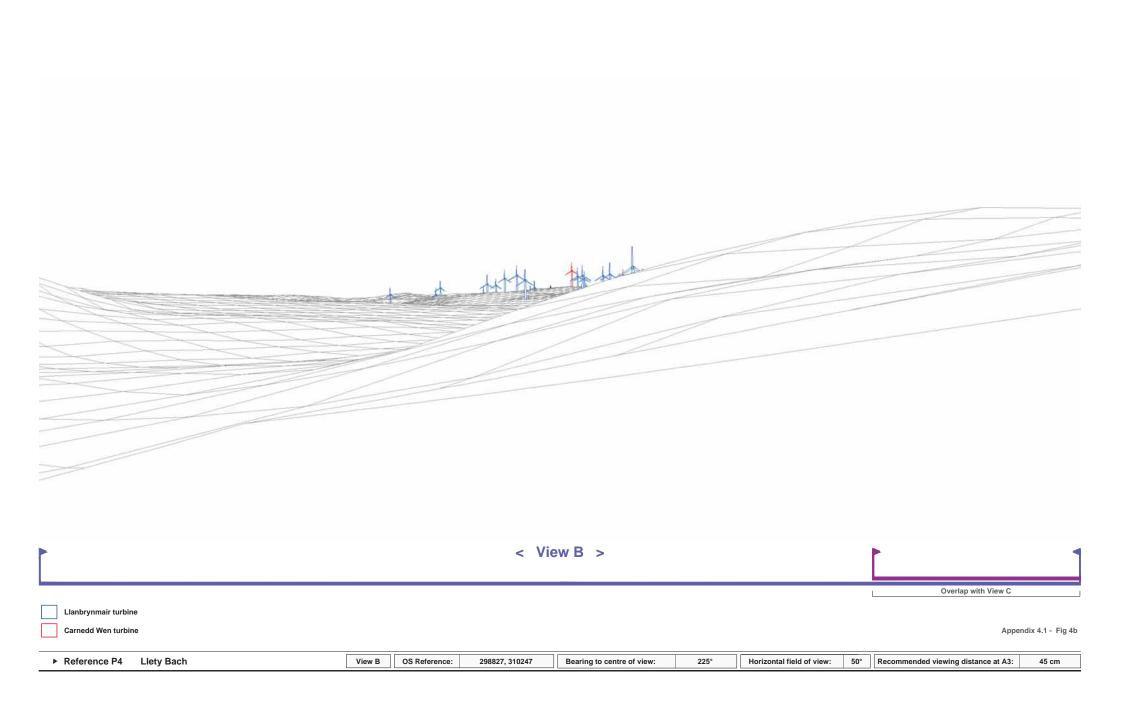
		< View B >			1
Llanbrynmair turbine					
Carnedd Wen turbine					Appendix 4.1 - Fig 2b
► Reference P1 Pen Yr Eisteddfod	View B OS Reference: 297941,	310870 Bearing to centre of view:	238° Horizontal field of	of view: 50° Recommended viewing	distance at A3: 45 cm







					a.			
					L I			
		1						
	at at the the							view hor
210 	220 	230 	240 	250	: Tililili	260 	₩est 2 ↓	80
	< View B >			1		< View C >		
Llanbrynmair turbine								
Llanbrynmair turbine Carnedd Wen turbine								Appendix 4.1 - Fig



	< V	/iew C >		1
Overlap with View B Llanbrynmair turbine Carnedd Wen turbine				Appendix 4.1 - Fig 4c
► Reference P4 Llety Bach	View C OS Reference: 298827, 310247	Bearing to centre of view: 265°	Horizontal field of view: 50° R	ecommended viewing distance at A3: 45 cm

						í .				
	at att the the	ALL								
										<u>view horizo</u>
								14//		
) 	220 	230	1.1.1.1.1.1.1	240 	250 	1.1.1.1.1.1.	260 		280	hhhhh
•	< View B	>			1		< View C >			
Llanbrynmair turbine									А	ppendix 4.1 - Fig 5a

			HHH-						
			< Vi	ew B >					
Llanbrynmair turbine Carnedd Wen turbine									pendix 4.1 - Fig 5b
Reference P5 Llety Mawr	View B	OS Reference:	298836, 310271	Bearing to centre of view:	225°	Horizontal field of view:	50°	Recommended viewing distance at A3	45 cm

1	< \	ïew C >		1
Overlap with View B				
Carnedd Wen turbine				Appendix 4.1 - Fig 5c
► Reference P5 Llety Mawr	View C OS Reference: 298836, 310271	Bearing to centre of view: 265°	Horizontal field of view: 50°	Recommended viewing distance at A3: 45 cm

with the the the the the the vlew h

	< View B >			1		< View C >		4
Llanbrynmair turbine								
Carnedd Wen turbine							Append	dix 4.1 - Fig 6a
► Reference P6 Ffridd Newydd	Vlew A	OS Reference:	298529, 309887	Bearing to centre of view:	245°	Horizontal field of view: 90° Re	ecommended viewing distance at A3:	25 cm

< View	w B >	
Llanbrynmair turbine Carnedd Wen turbine Reference P6 Ffridd Newydd View B OS Reference: 298529.309887	Bearing to centre of view: 225° Horizontal field	Overlap with View C Appendix 4.1 - Fig 6b

The hash	


1			< Vie	ew C >					1
Overlap with View B									
Llanbrynmair turbine									
Carnedd Wen turbine								Appen	ndlx 4.1 - Flg 6c
► Reference P6 Ffridd Newydd	Vlew C	OS Reference:	298529, 309887	Bearing to centre of view:	265°	Horizontal field of view:	50°	Recommended viewing distance at A3:	45 cm

						view horizon
10 220 230 1 1 1 1 1 1 1 1 1 1 1 1 1 1 1 1 1 1 1	240	250 	260 	West	280 290 	30
< View B	>		1	< View C >		1
Llanbrynmair turbine Carnedd Wen turbine ► Reference P7 Bryn Du	View A OS Reference:	298655, 309689	Bearing to centre of view:	255° Horizontal field of view:	90° Recommended viewing dist	Appendix 4.1 - Fig 7a

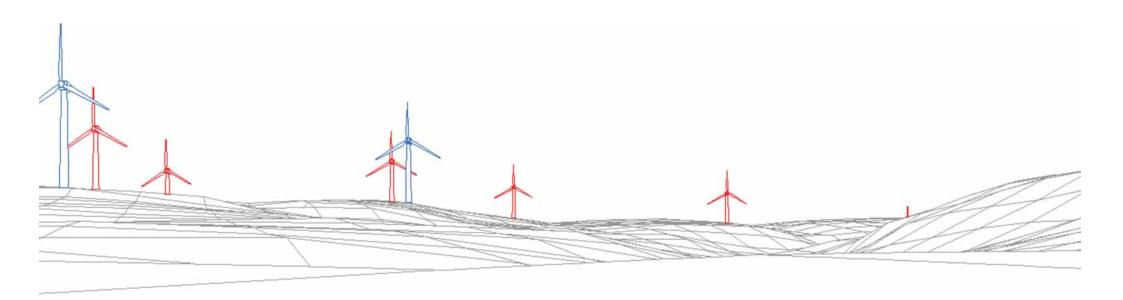
Llanbrynmair turbine Carnedd Wen turbine ► Reference P7 Bryn Du	View B	OS Reference:	< Vie 298655, 309689	ew B >	riew: 23	85°	Horizontal field of view:	50°	Overlap with View C Apper	ndix 4.1 - Fig 7b

Overlap with View B Llanbrynmair turbine Carnedd Wen turbine Keference P7 Bryn Du	View C OS Reference: 298655, 3	< View C >	Append Horizontal field of view: 50° Recommended viewing distance at A3:	dix 4.1 - Fig 7c

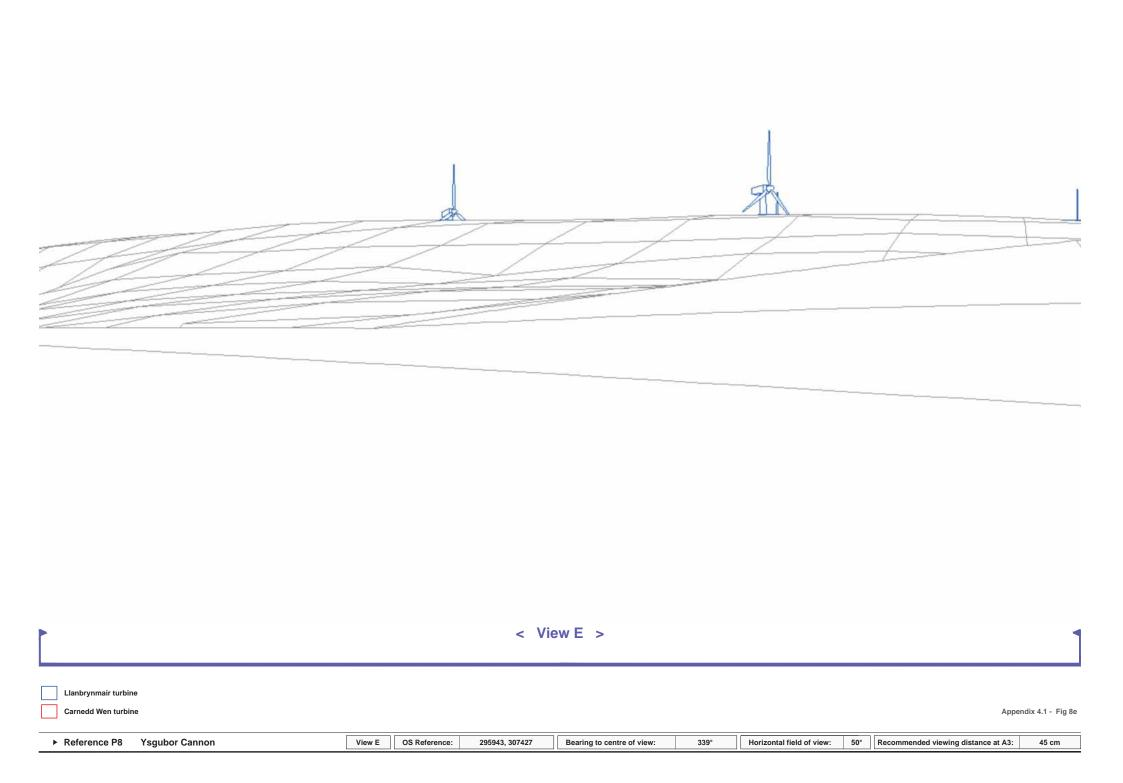
					<u>view horizon</u> ₄
^y 0 220 		250 	260 West	280 	25
Llanbrynmair turbine Carnedd Wen turbine				Appendix 4.	.1 - Fig 8a
► Reference P8 Ysgubor Cannon	View A OS Reference: 295943, 307427	Bearing to centre of view: 245	Horizontal field of view: 90°	Recommended viewing distance at A3: 25	25 cm

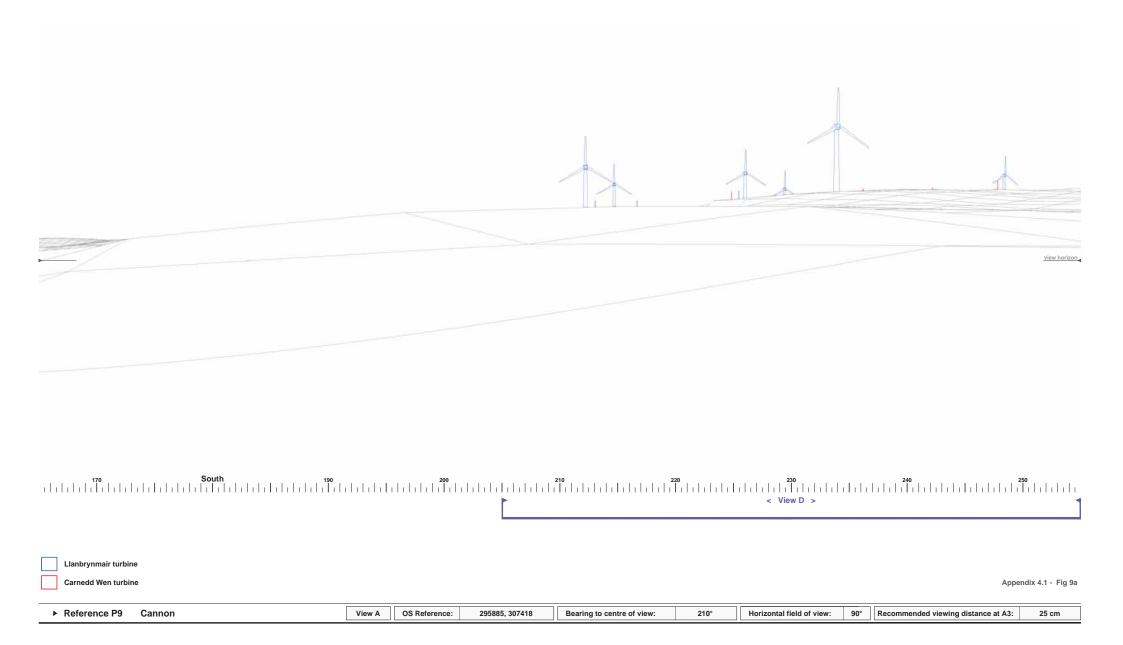


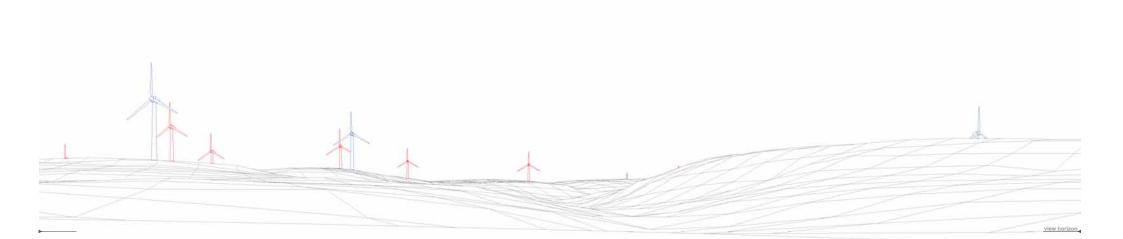
		< V	iew C >			
Llanbrynmair turbine Carnedd Wen turbine	[]				500 10	Appendix 4.1 - Fig 8c
► Reference P8 Ysgubor Cannon	View C	OS Reference: 295943, 307427	Bearing to centre of view:	239° Horizontal field of vie	w: 50° Recommended viewing	g distance at A3: 45 cm




			< Vie	ew D >					1
Llanbrynmair turbine Carnedd Wen turbine								Apper	ndix 4.1 - Fig 8d
► Reference P8 Ysgubor Cannon	View D	OS Reference:	295943, 307427	Bearing to centre of view:	289°	Horizontal field of view:	50°	Recommended viewing distance at A3:	45 cm










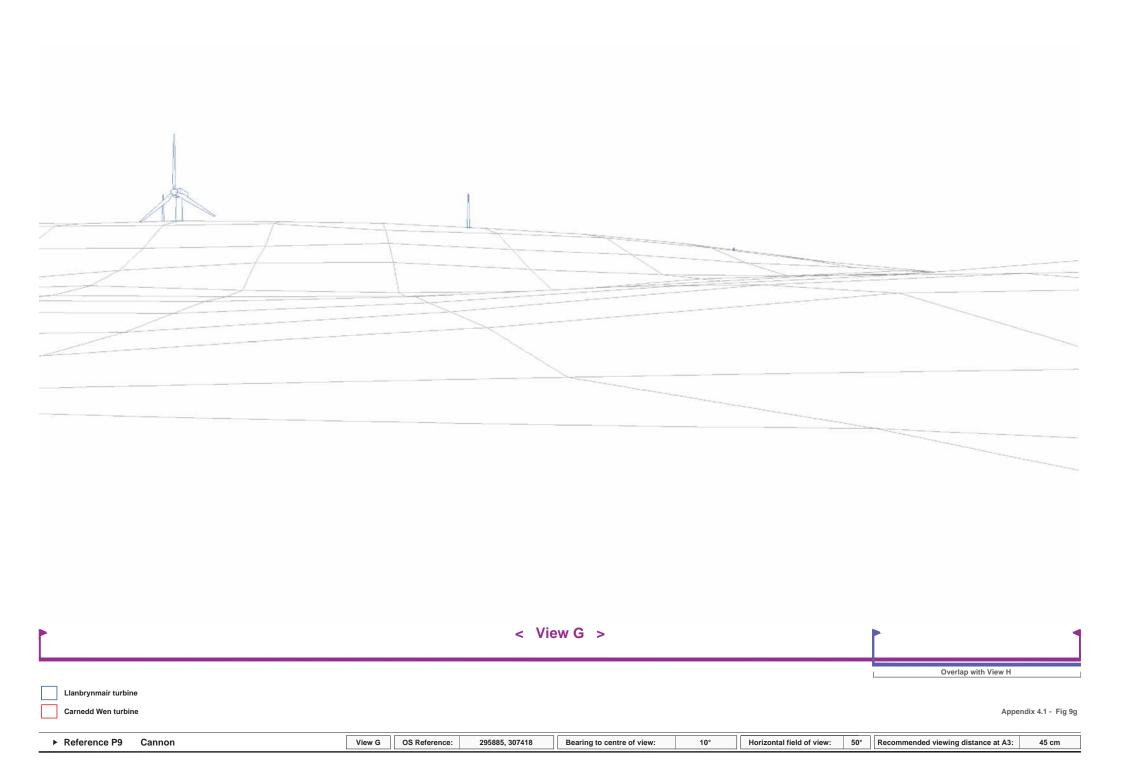
< Vi	wE>			1		< View F >		1
Llanbrynmair turbine								
Carnedd Wen turbine							Appe	ndix 4.1 - Fig 9b
► Reference P9 Cannon	View B	OS Reference:	295885, 307418	Bearing to centre of view:	300°	Horizontal field of view: 90°	Recommended viewing distance at A3:	25 cm

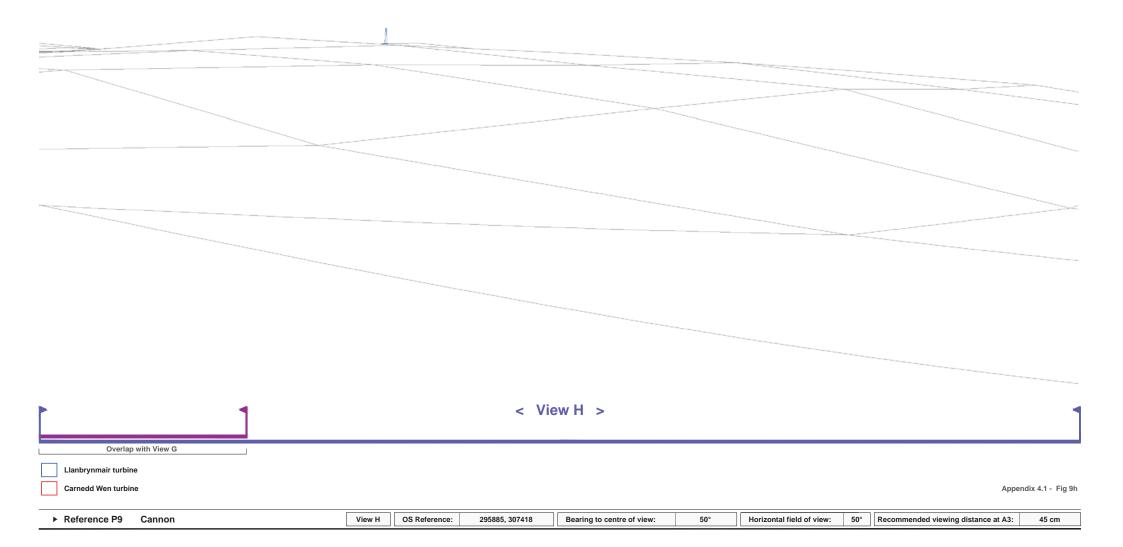


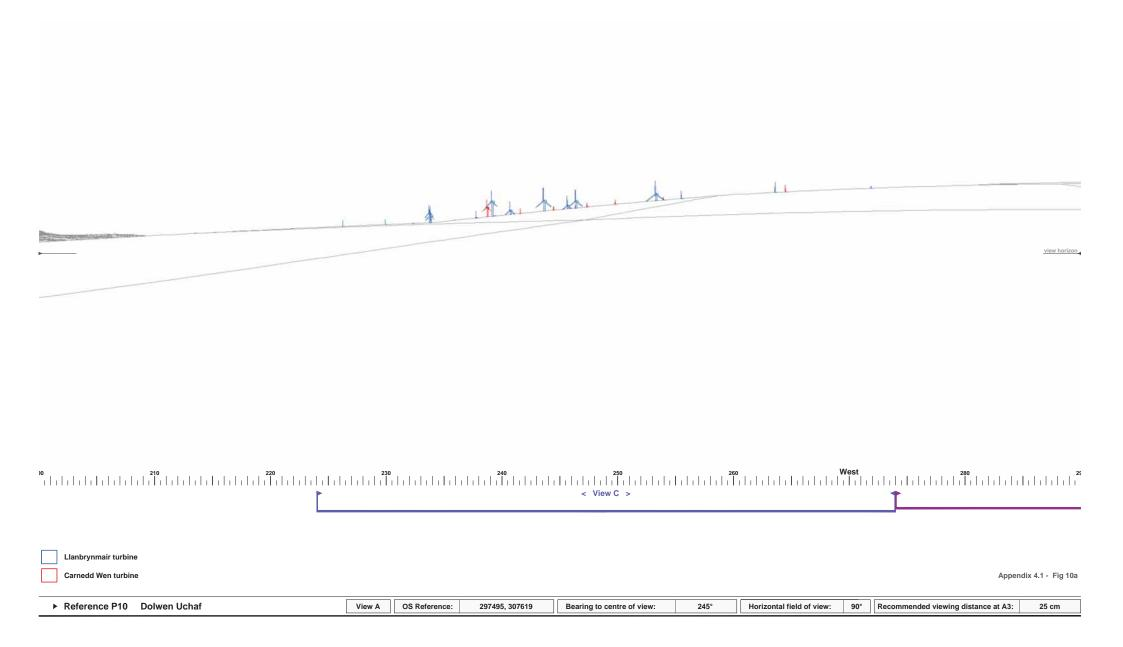


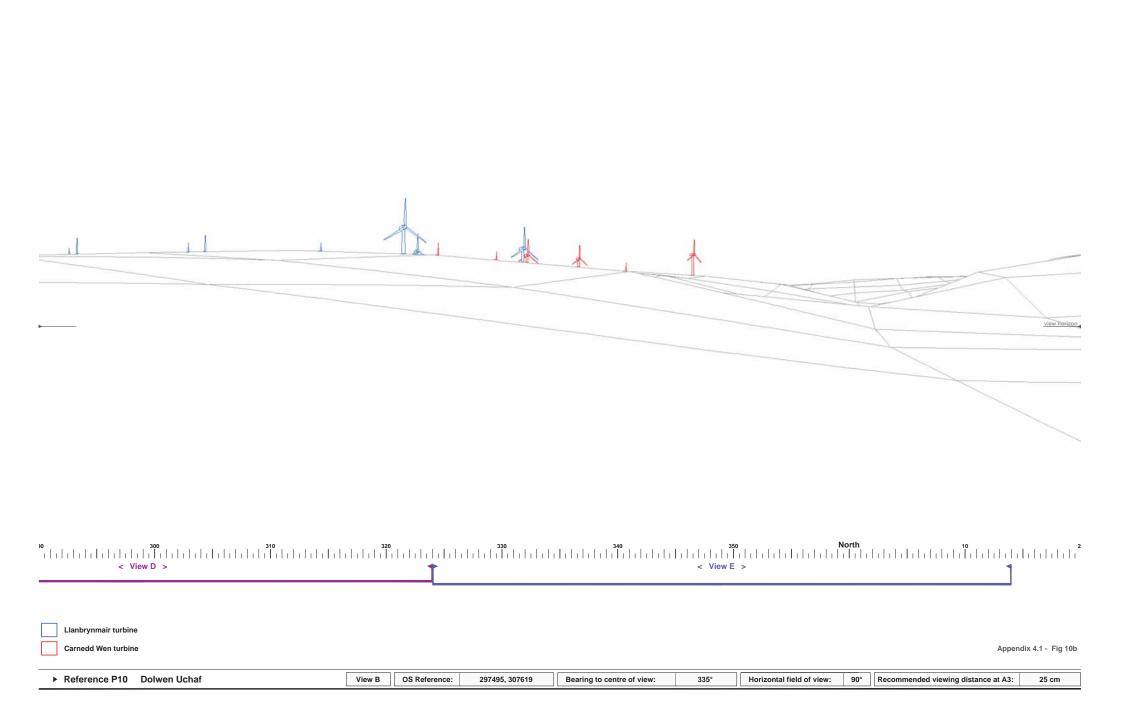




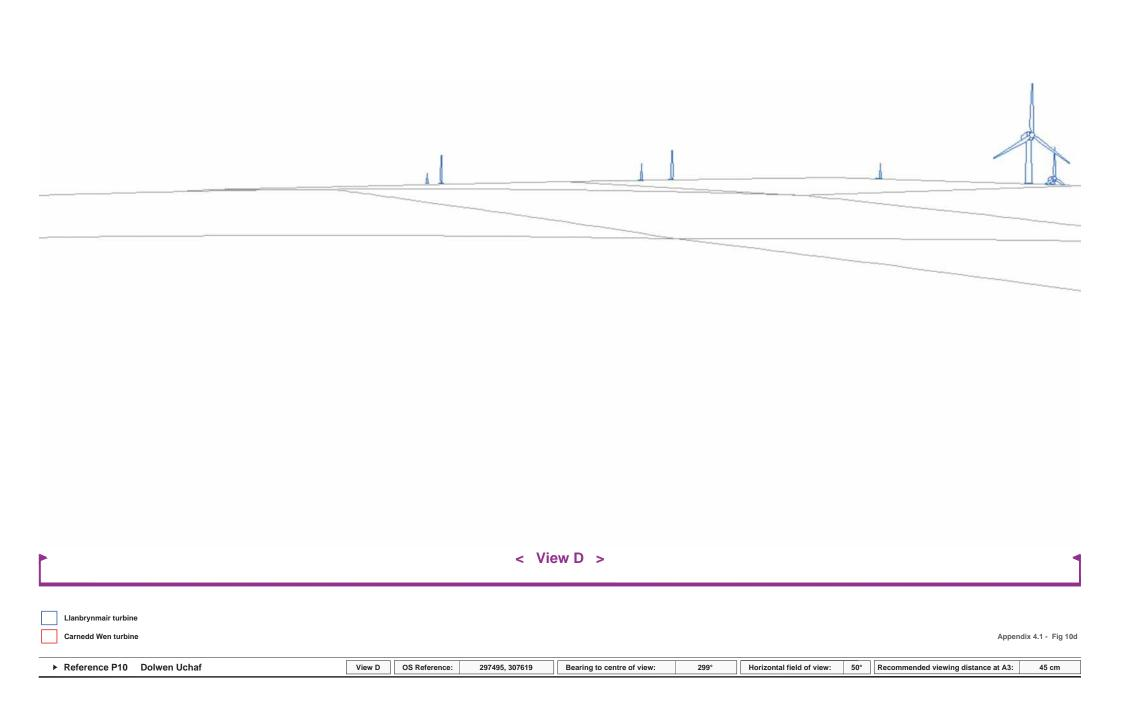


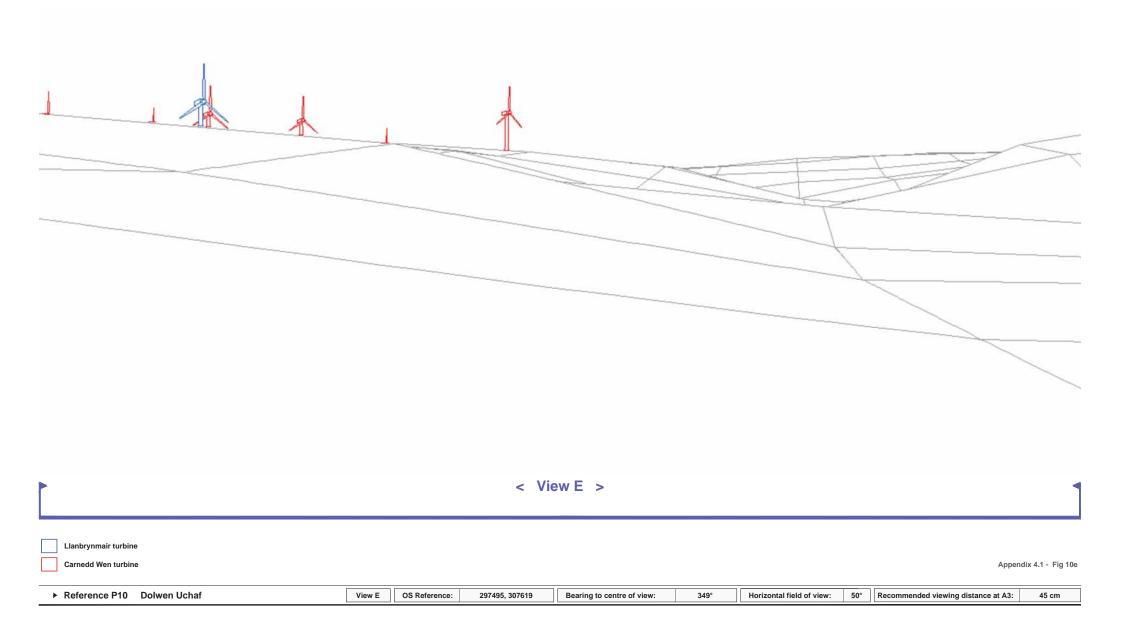




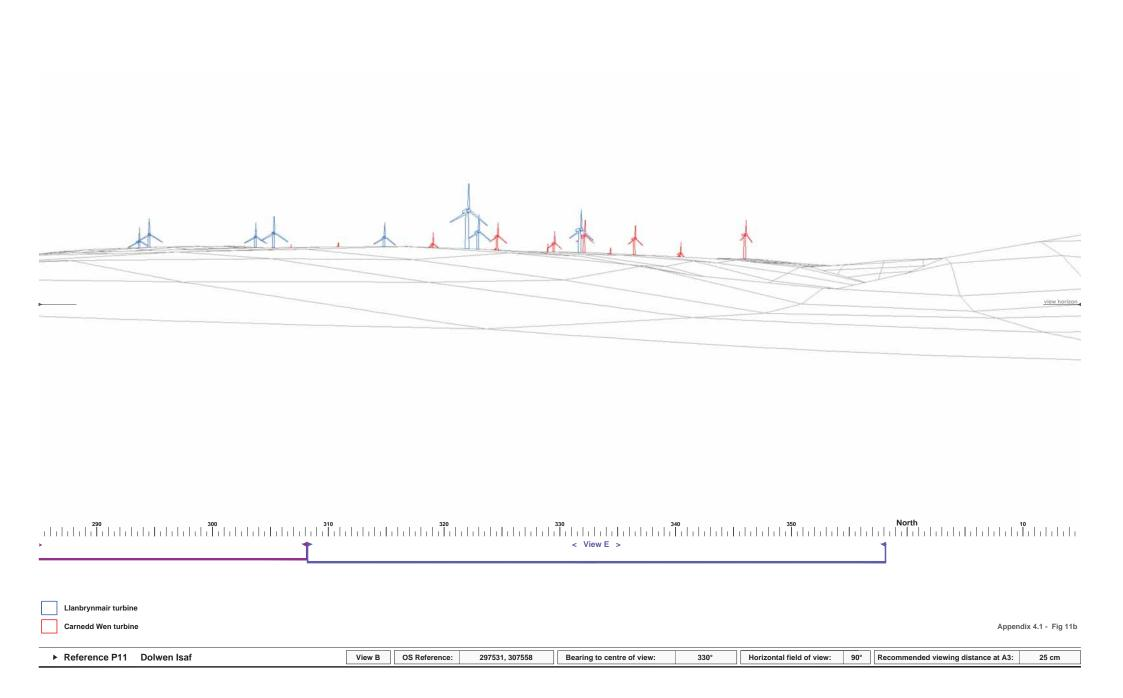


Llanbrynmair turbine		< View C >				
Carnedd Wen turbine	View C OS Reference: 29	97495, 307619 Bearing to centre of vie	w: 249°	Horizontal field of view: 50	App P Recommended viewing distance at A3	pendix 4.1 - Fig 10c 3: 45 cm





the the the the the the the	
1 11 1 2 wiew horizon	-
200 210 220 230 240 250 260 West 280 	;
Llanbrynmair turbine Carnedd Wen turbine Appendix 4.1 - Fig 11a	1
▶ Reference P11 Dolwen Isaf View A OS Reference: 297531, 307558 Bearing to centre of view: 240° Horizontal field of view: 90° Recommended viewing distance at A3: 25 cm	Ī



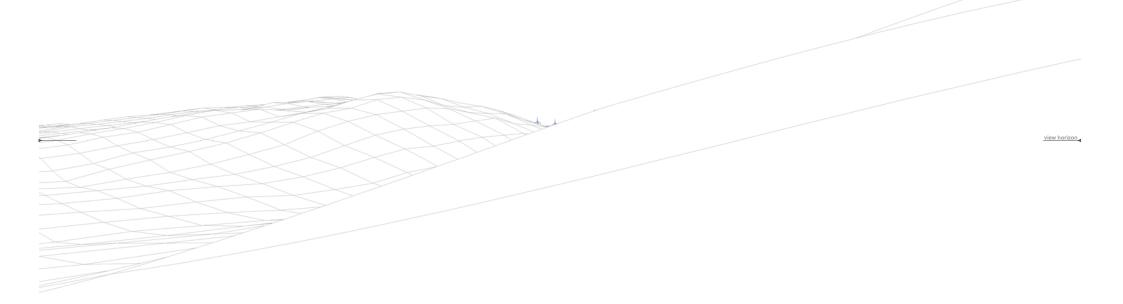
			< Vi	ew C >					1
Llanbrynmair turbine Carnedd Wen turbine Feference P11 Dolwen Isaf	View C	OS Reference:	297531, 307558	Bearing to centre of view:	233°	Horizontal field of view:	50°	Recommended viewing di	< 4.1 - Fig 11c

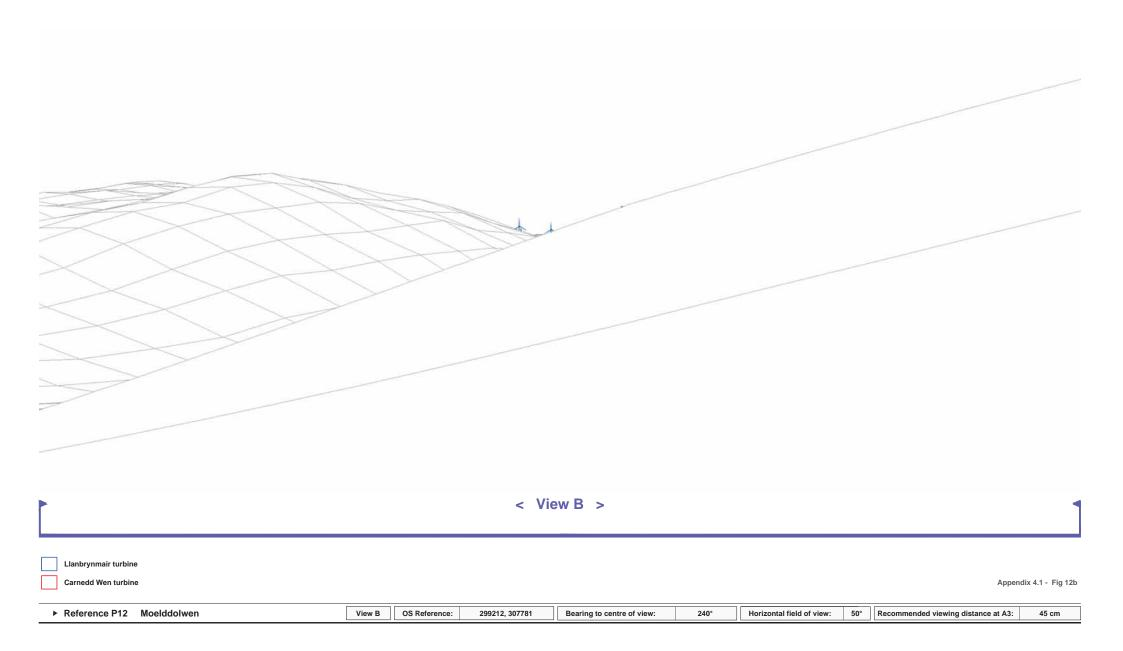
			< View	/ D >					1
Carnedd Wen turbine									dix 4.1 - Fig 11d
► Reference P11 Dolwen Isaf	View D	OS Reference: 2975	531, 307558	Bearing to centre of view:	283°	Horizontal field of view:	50° Rec	commended viewing distance at A3:	45 cm

	< Vi	ew E >		1
Llanbrynmair turbine Carnedd Wen turbine				Appendix 4.1 - Fig 11e
► Reference P11 Dolwen Isaf	View E OS Reference: 297531, 307558	Bearing to centre of view: 333°	Horizontal field of view: 50°	Recommended viewing distance at A3: 45 cm



			< V	iew B >			1		
_									
Llanbrynmair turbine Carnedd Wen turbine								Appen	dix 4.1 - Fig 12a
Reference P12 Moelddolwen	View A	OS Reference:	299212, 307781	Bearing to centre of view:	240°	Horizontal field of view:	90°	Recommended viewing distance at A3:	25 cm

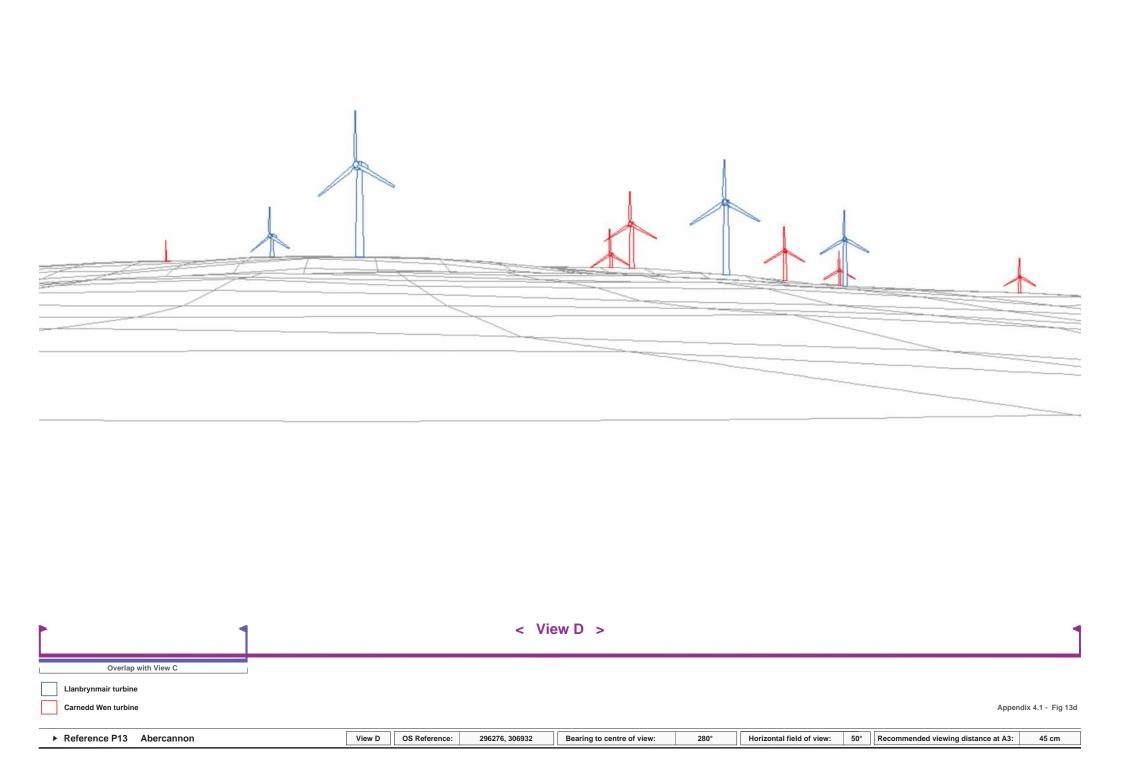





									view horizon
220 240 >	250 	2	бо V 	/est 	280 	1.1.1.1.	290 	300 1 1 1 1 1 1 1
Llanbrynmair turbine Carnedd Wen turbine Reference P13 Abercannon	View A C	DS Reference: 296	3276, 306932	Bearing to centre of view:	260°	Horizontal field of view:	90°	Recommended viewing distanc	Appendix 4.1 - Fig 13a e at A3: 25 cm

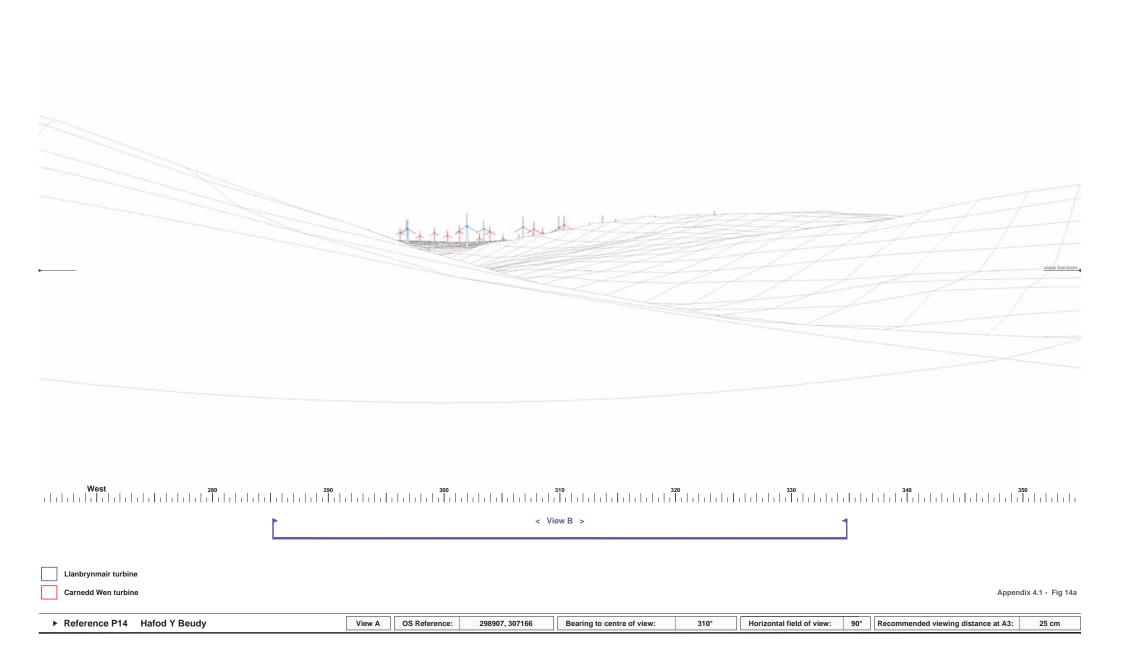
310 320 North 10 20 10 20 10				k		view herison,
► Reference P13 Abercannon View B OS Reference: 296276, 306932 Bearing to centre of view: 350° Horizontal field of view: 90° Recommended viewing distance at A3: 25 cm	Llanbrynmair turbine Carnedd Wen turbine					Appendix 4.1 - Fig 13b

	<	View C >				
Llanbrynmair turbine Carnedd Wen turbine					Overlap with View D	endix 4.1 - Fig 13c
► Reference P13 Abercannon	iew C OS Reference: 296276, 30693	2 Bearing to centre of view:	240° Horizo	ntal field of view: 50°	Recommended viewing distance at A3	: 45 cm



	< Vi	ew E >		
Llanbrynmair turbine Carnedd Wen turbine				Overlap with View F Appendix 4.1 - Fig 13e
Reference P13 Abercannon	View E OS Reference: 296276, 306932	Bearing to centre of view: 330°	Horizontal field of view: 50° Recon	nmended viewing distance at A3: 45 cm






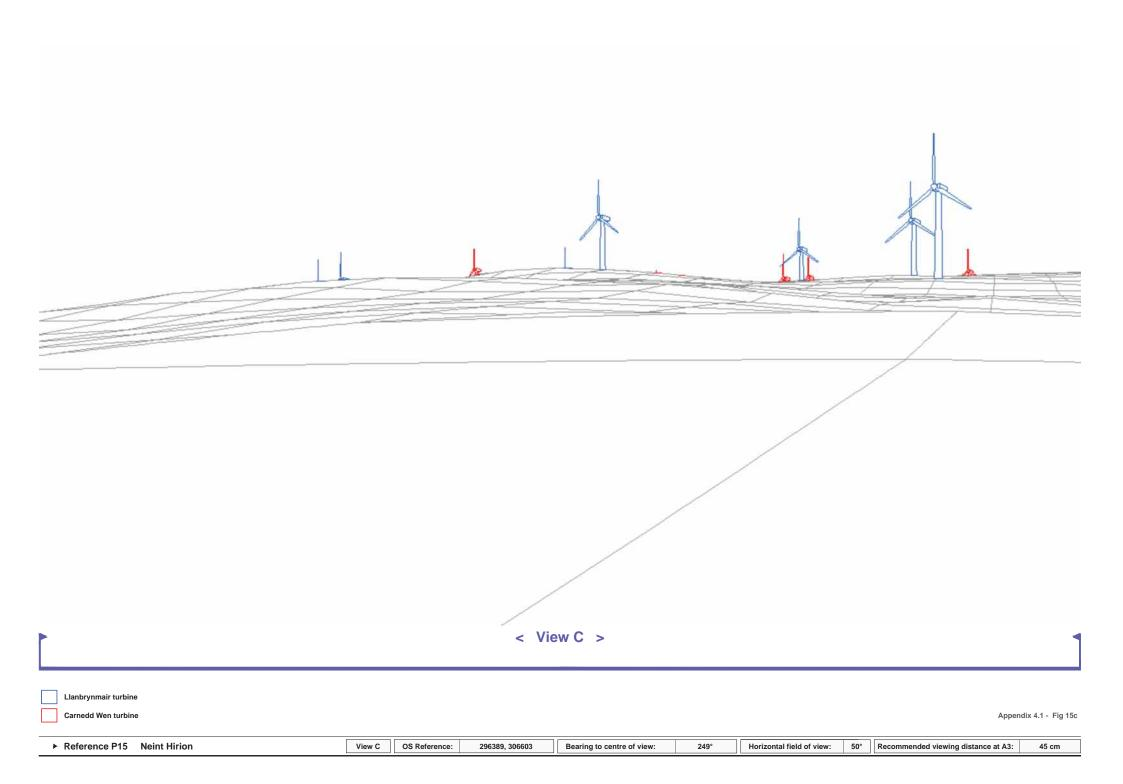
			< Vi	ew B >					1
Llanbrynmair turbine Carnedd Wen turbine ► Reference P14 Hafod Y Beudy	View B	OS Reference:	298907, 307166	Bearing to centre of view:	310°	Horizontal field of view:	50°	Appendix Recommended viewing distance at A3:	4.1 - Fig 14b
r Neierenie F14 Halou I Deuuy	VIEW D	oo kelelende:	230301, 301100	bearing to centre of view:	310	nonzontal held of view:	50	Recommended viewing distance at A3:	-J CIII

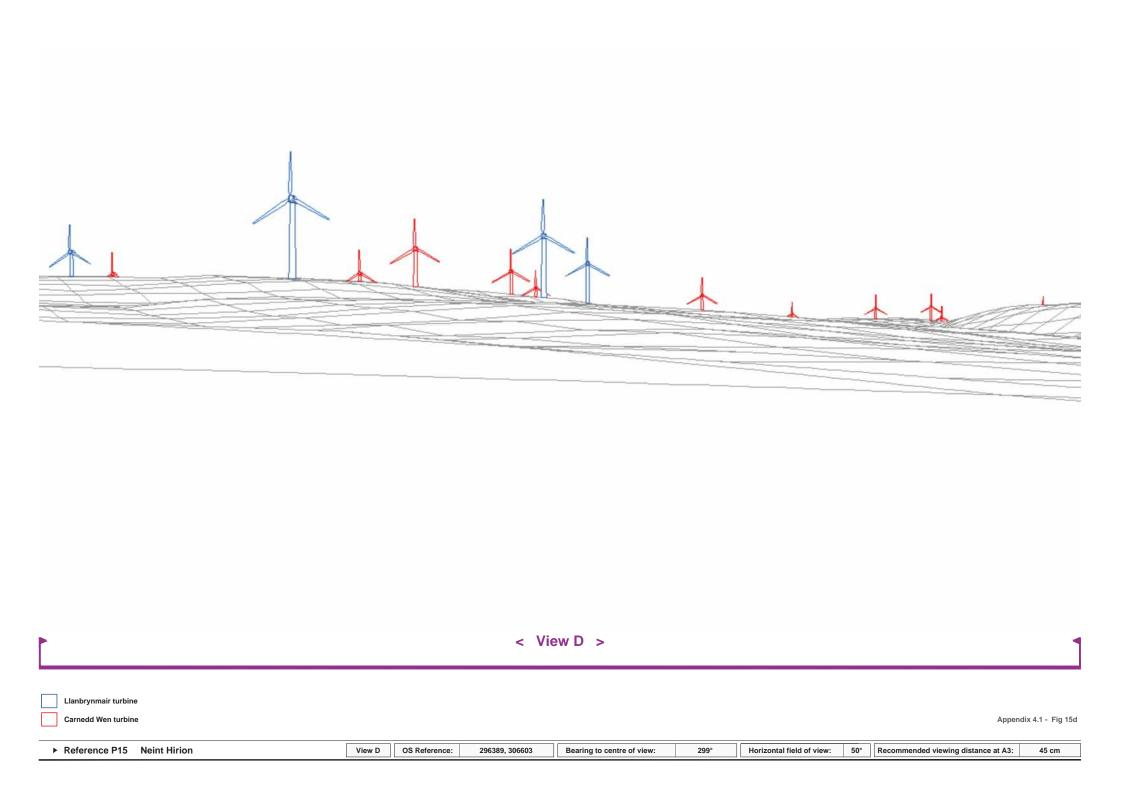
	J.								
									view horizon
	/								
220 	111111	250 < View C >		260 W	est 	280 	ilili	290 :: 	300 D >
Llanbrynmair turbine								Apper	ıdix 4.1 - Fig 15a
► Reference P15 Neint Hirion	View A	OS Reference:	296389, 306603	Bearing to centre of view:	260°	Horizontal field of view:	90°	Recommended viewing distance at A3:	25 cm

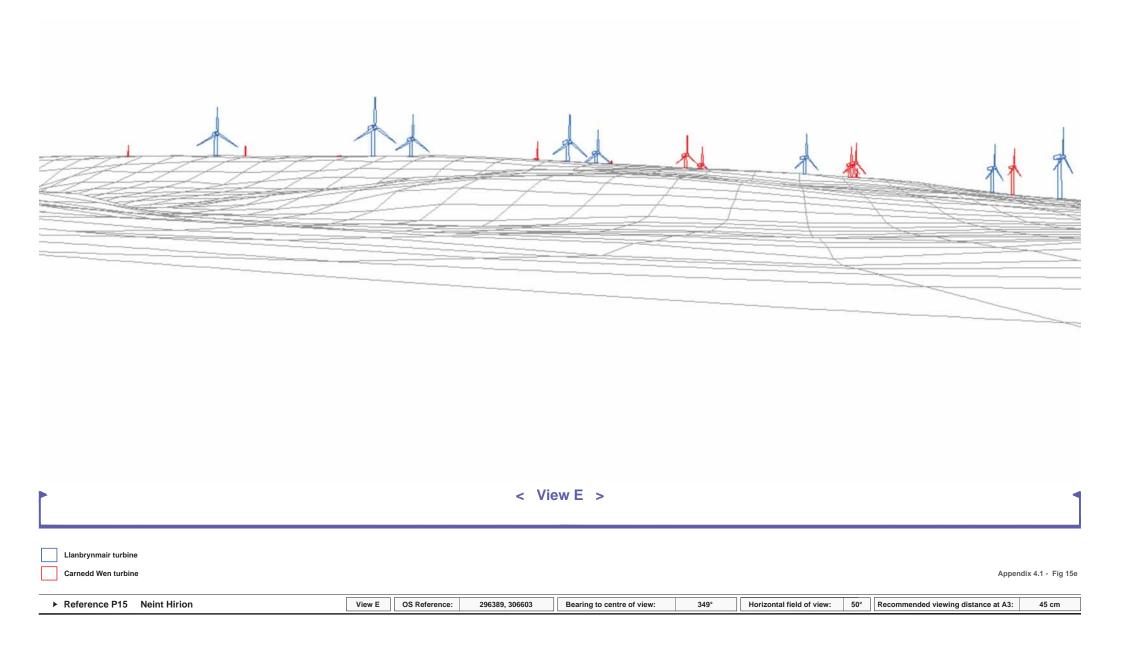


Llanbrynmair turbine									
Carnedd Wen turbine								Appen	dix 4.1 - Fig 15b
Reference P15 Neint Hirion	View B	OS Reference:	296389, 306603	Bearing to centre of view:	350°	Horizontal field of view:	90°	Recommended viewing distance at A3:	25 cm





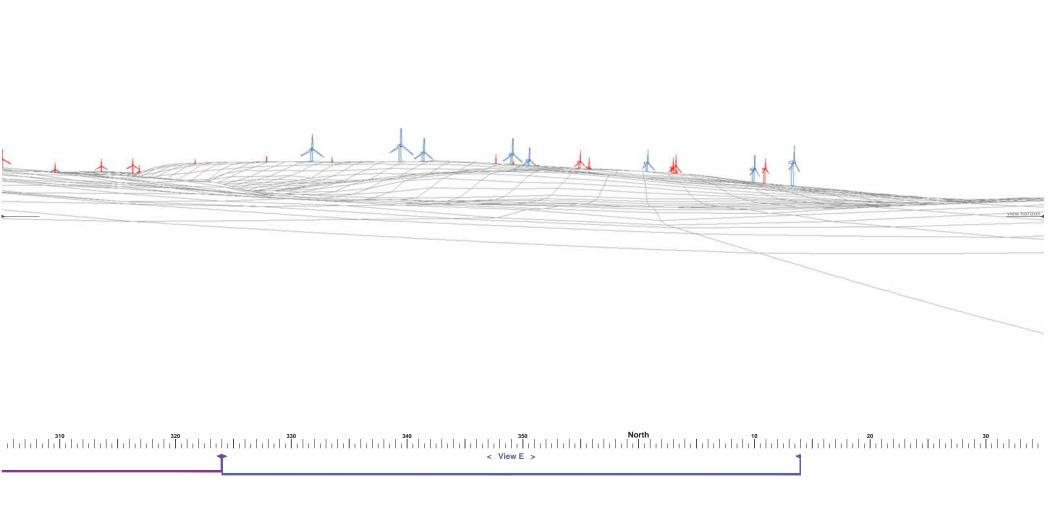





							view horizon
220 	250 		260 WV	əst 	280 	290 	300
Llanbrynmair turbine Carnedd Wen turbine							Appendix 4.1 - Fig 16a
Reference P16 Beulah Chapel House	View A OS Reference:	296392, 306656	Bearing to centre of view:	260°	Horizontal field of view: 90°	Recommended viewing dis	stance at A3: 25 cm



Llanbrynmair turbine										
Carnedd Wen turbine								Appen	dix 4.1 - Fig 16b	
Reference P16 Beulah Chapel House	View B	OS Reference:	296392, 306656	Bearing to centre of view:	350°	Horizontal field of view:	90°	Recommended viewing distance at A3:	25 cm	



Llanbrynmair turbine			< Vie	ew C >					1
Carnedd Wen turbine Reference P16 Beulah Chapel House	View C OS R	eference:	296392, 306656	Bearing to centre of view:	249°	Horizontal field of view:	50° Recommend	Appendi	4.1 - Fig 16c

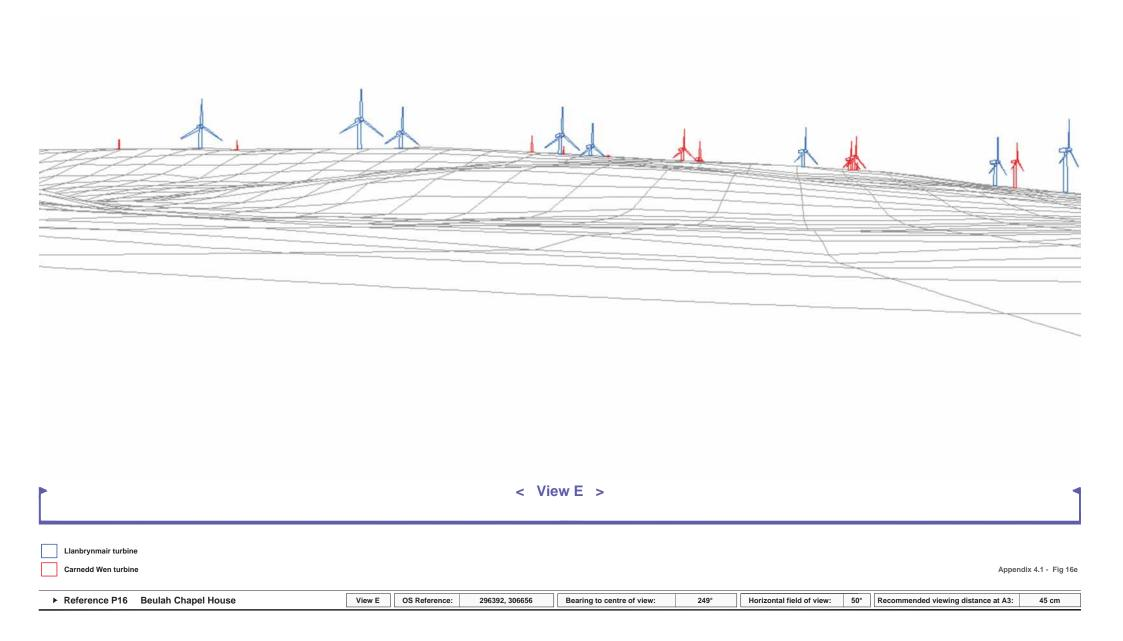


Carnedd Wen turbine

Appendix 4.1 - Fig 16d

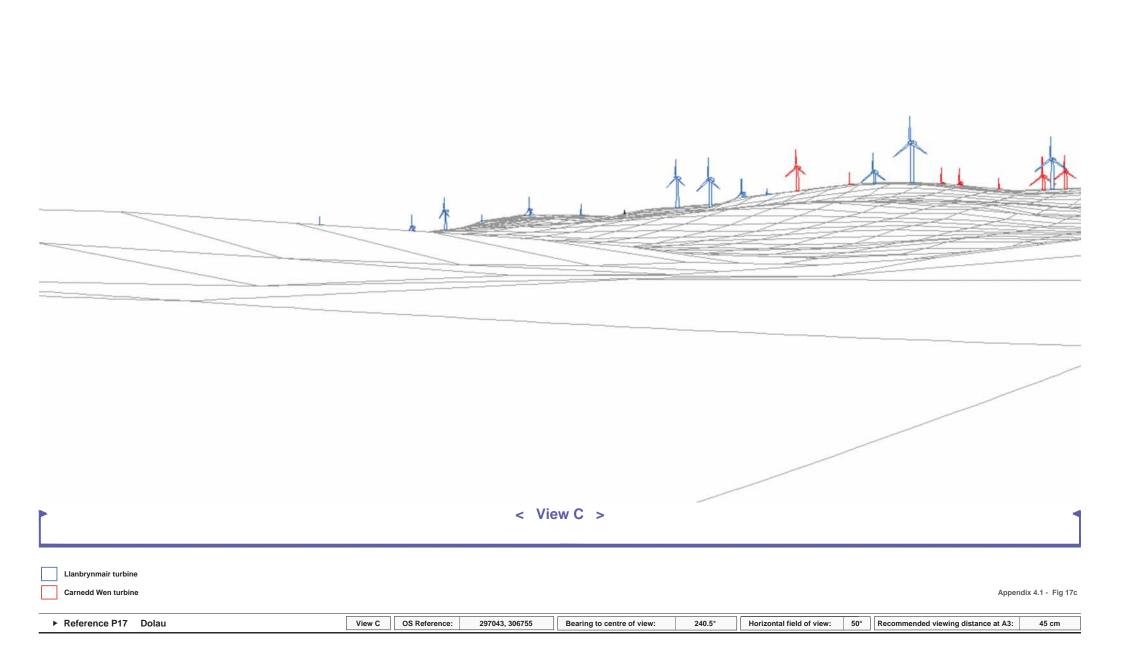
Reference P16 Beulah Chapel House

 View D
 OS Reference:
 296392, 306656
 Bearing to centre of view:
 299°
 Horizontal field of view:
 50°
 Recommended viewing distance at A3:
 45 cm

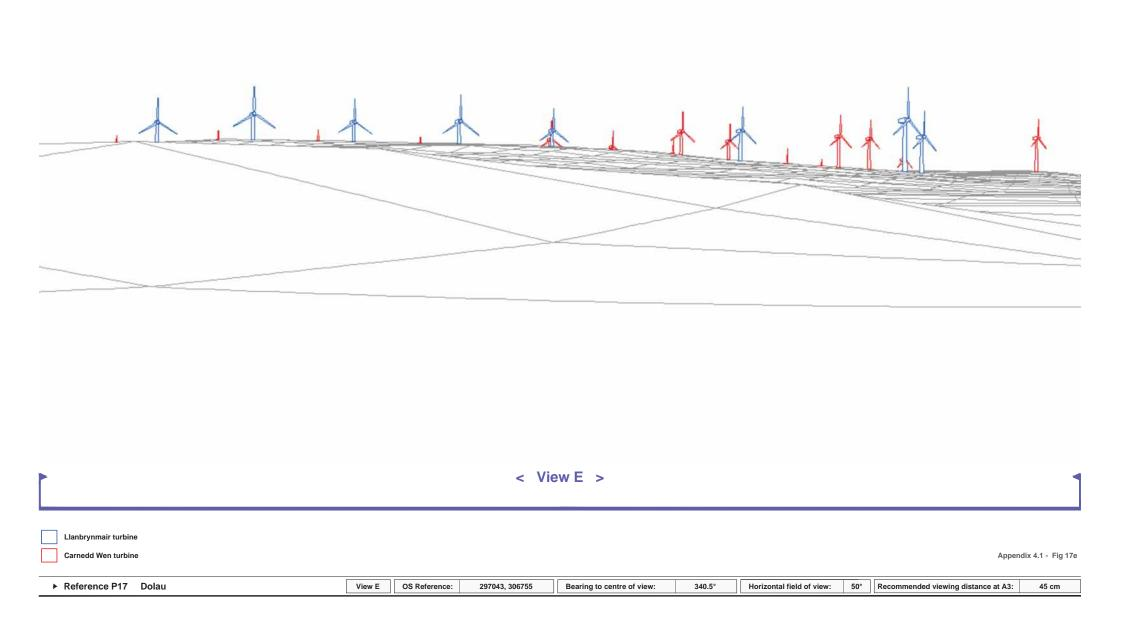


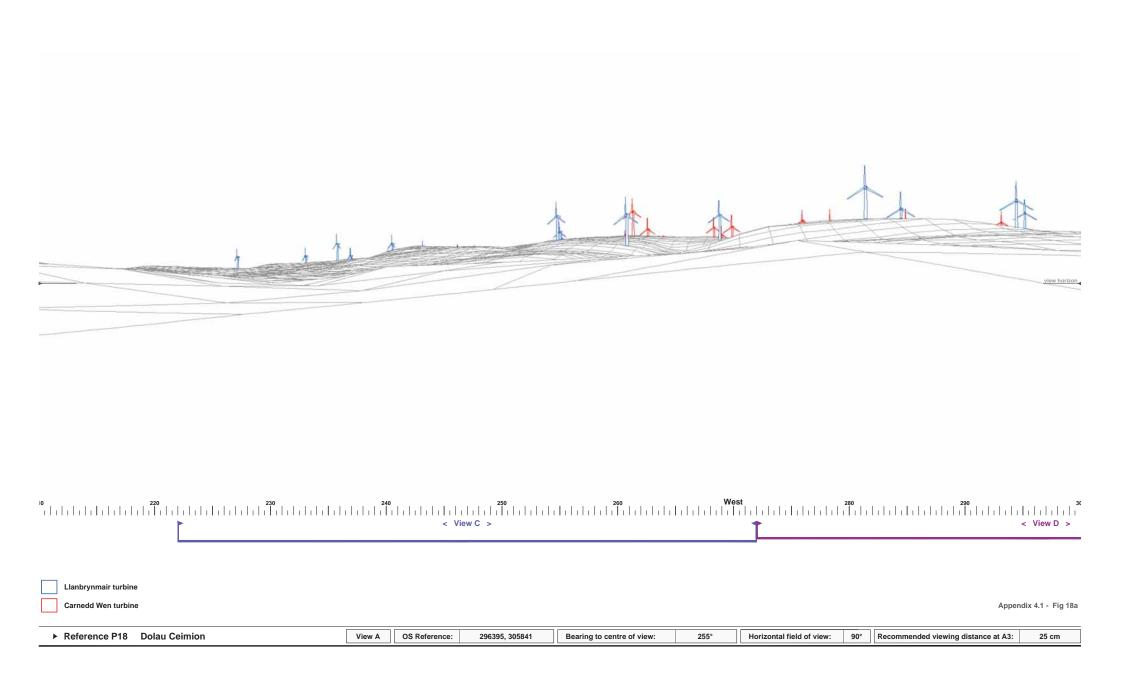
		tut	the the		* *	1		View horizon
210 1 1 1 1 1 1 1 1 1 1 1 1 1 1 1 1 1 1 1	240	250 	260	/est 	280 	290 	dalah dalah
Llanbrynmair turbine Carnedd Wen turbine	< View C >			<u>Ì</u>				ndix 4.1 - Fig 17a
► Reference P17 Dolau	iew A OS Reference:	297043, 306755	Bearing to centre of view:	254.5°	Horizontal field of view:	90° Reco	mmended viewing distance at A3:	25 cm

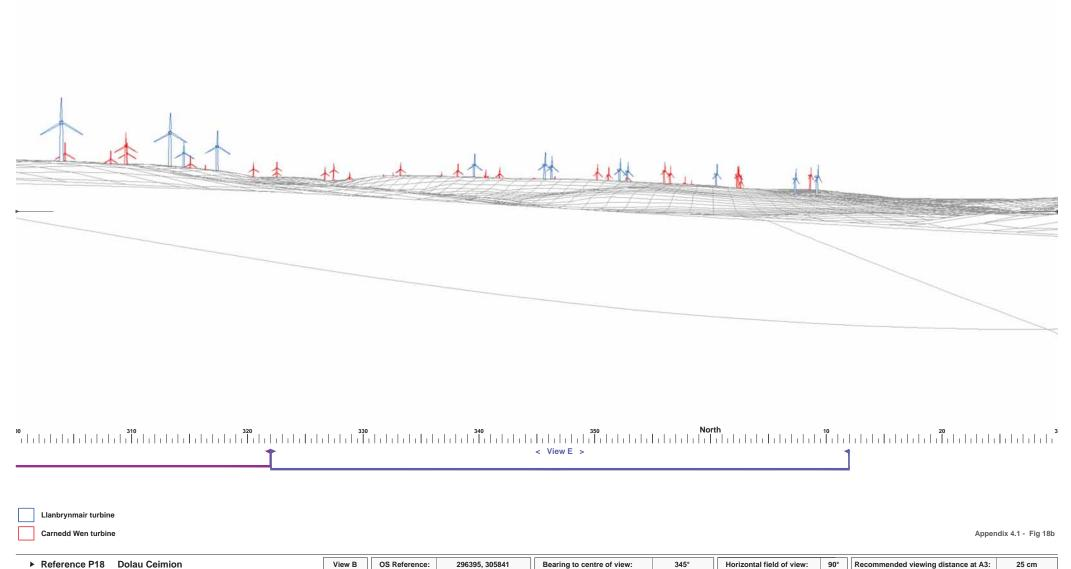
								View Itorison
300 → Llanbrynmair turbine Carnedd Wen turbine ► Reference P17 Dolau	33 	0 		350	No 	rth 	10 90°	4.1 - Fig 17b



Llanbrynmair turbine Carnedd Wen turbine • Reference P17 Dolau	View D	OS Reference: 293	< Vie	WD>	290.5°	Horizontal field of view:	50°	Apper	ndix 4.1 - Fig 17d





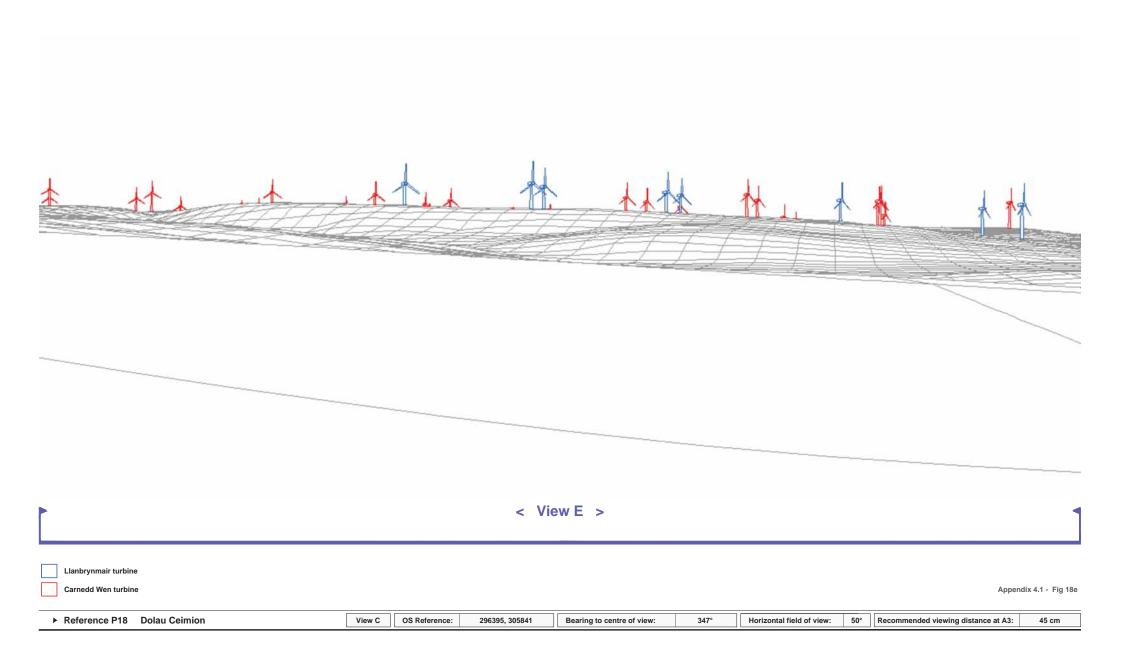


▶ Reference P18 Dolau Ceimion View B OS Reference: Horizontal field of view:

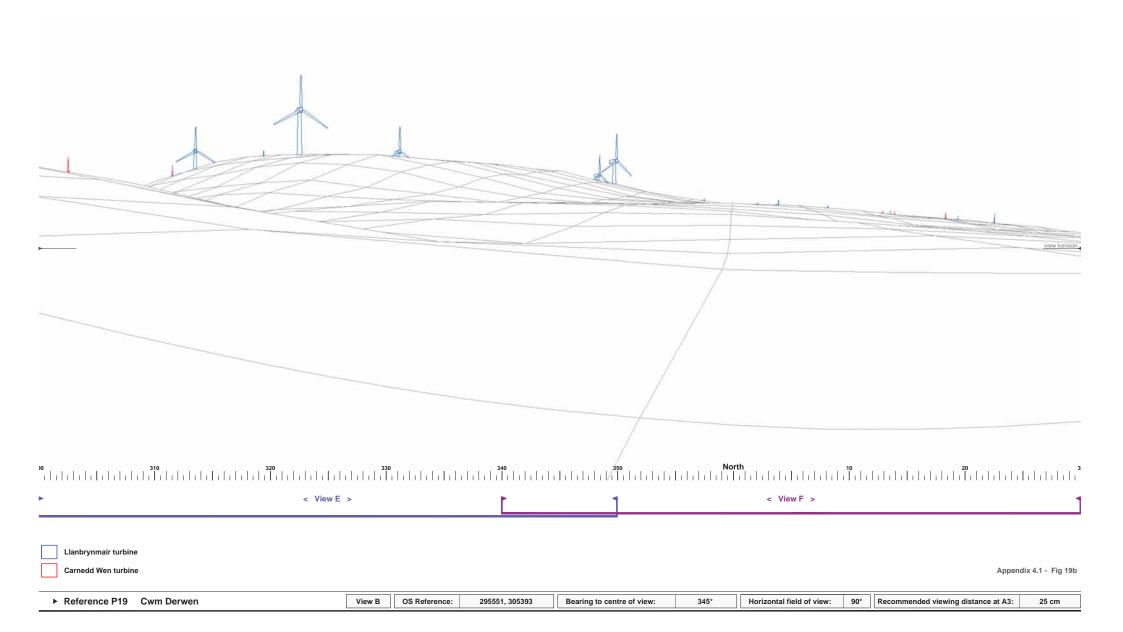
25 cm

		< Vie	ew C >			1
Llanbrynmair turbine Carnedd Wen turbine						Appendix 4.1 - Fig 18c
► Reference P18 Dolau Ceimion	View C OS Reference:	296395, 305841	Bearing to centre of view: 247°	Horizontal field of view:	50° Recommended viewing dis	stance at A3: 45 cm

	< View D >	1
Llanbrynmair turbine		Appendix 4.1 - Fig 18d
► Reference P18 Dolau Ceimion View C	OS Reference: 296395, 305841 Bearing to centre of vie	

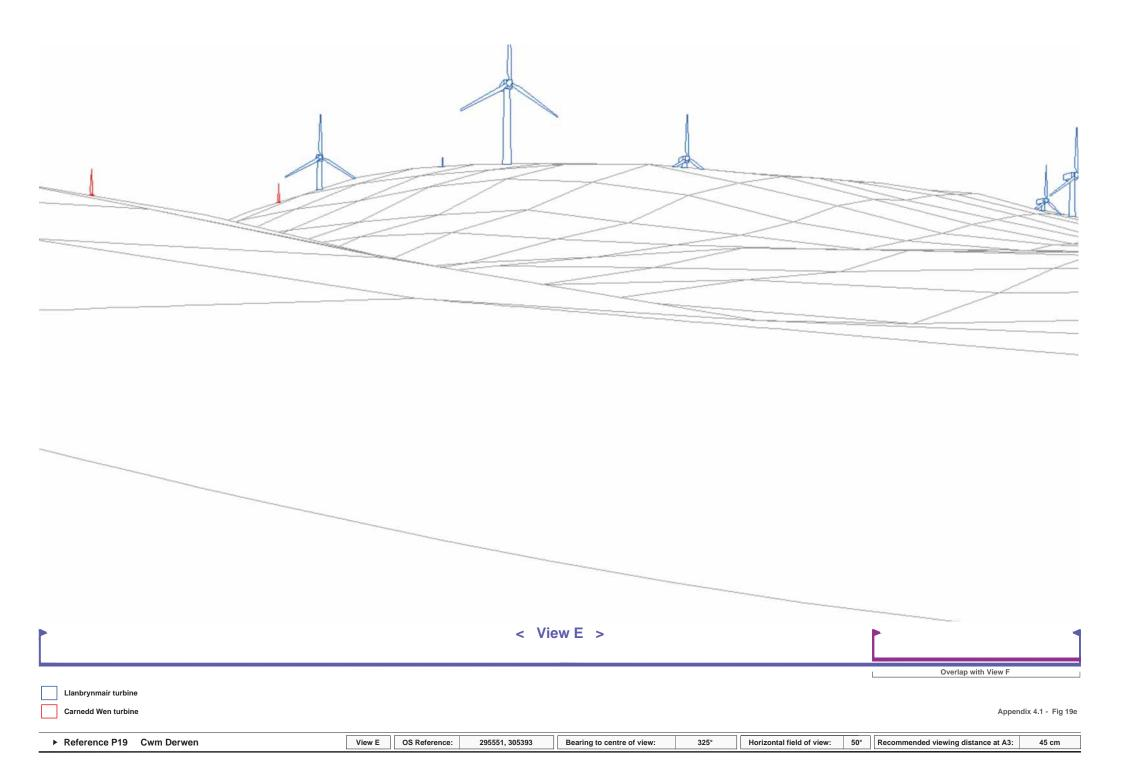


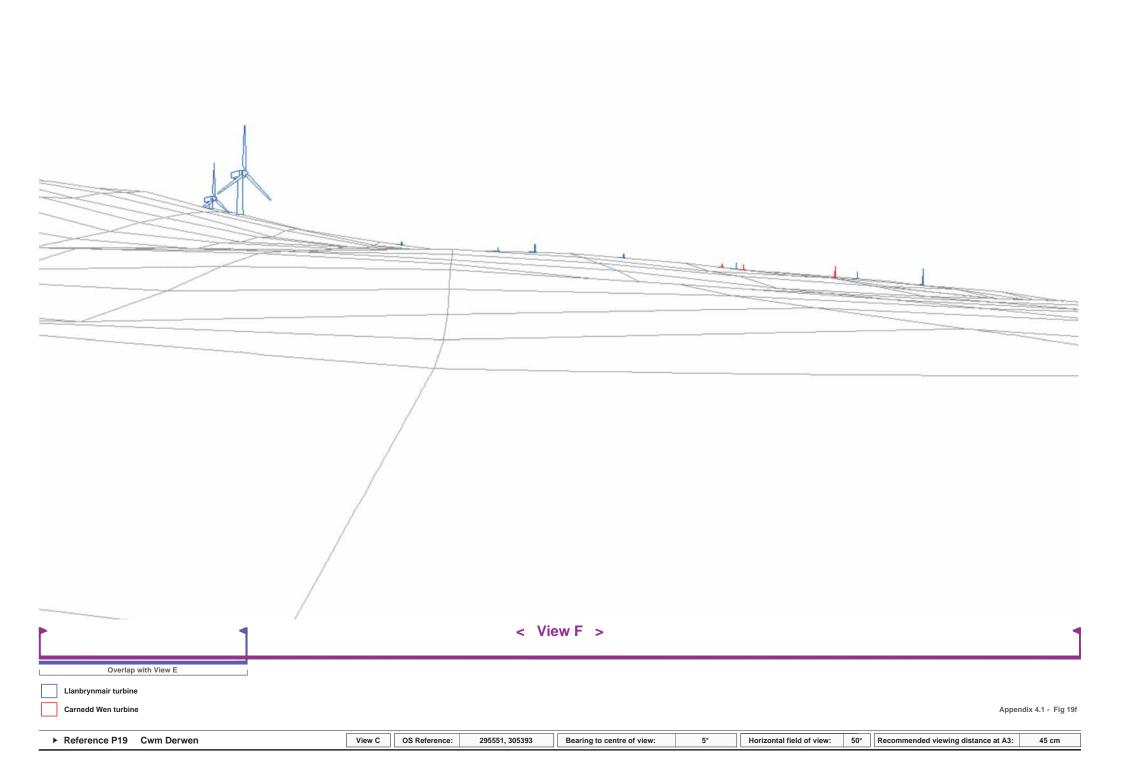
							view horizon,
10 1 1 1 1 1 1 1 1 1 1		250 	260 	Wes	it	290 	30
Llanbrynmair turbine Carnedd Wen turbine						Appen	dix 4.1 - Fig 19a
► Reference P19 Cwm Derwen	View A OS Reference:	295551, 305393	Bearing to centre of view:	255°	Horizontal field of view: 90°	Recommended viewing distance at A3:	25 cm



			< Vie	ew C >					1
Llanbrynmair turbine Carnedd Wen turbine ► Reference P19 Cwm Derwen	View C	OS Reference:	295551, 305393	Bearing to centre of view:	235°	Horizontal field of view:	50°	Overlap with View E App	pendix 4.1 - Fig 19c

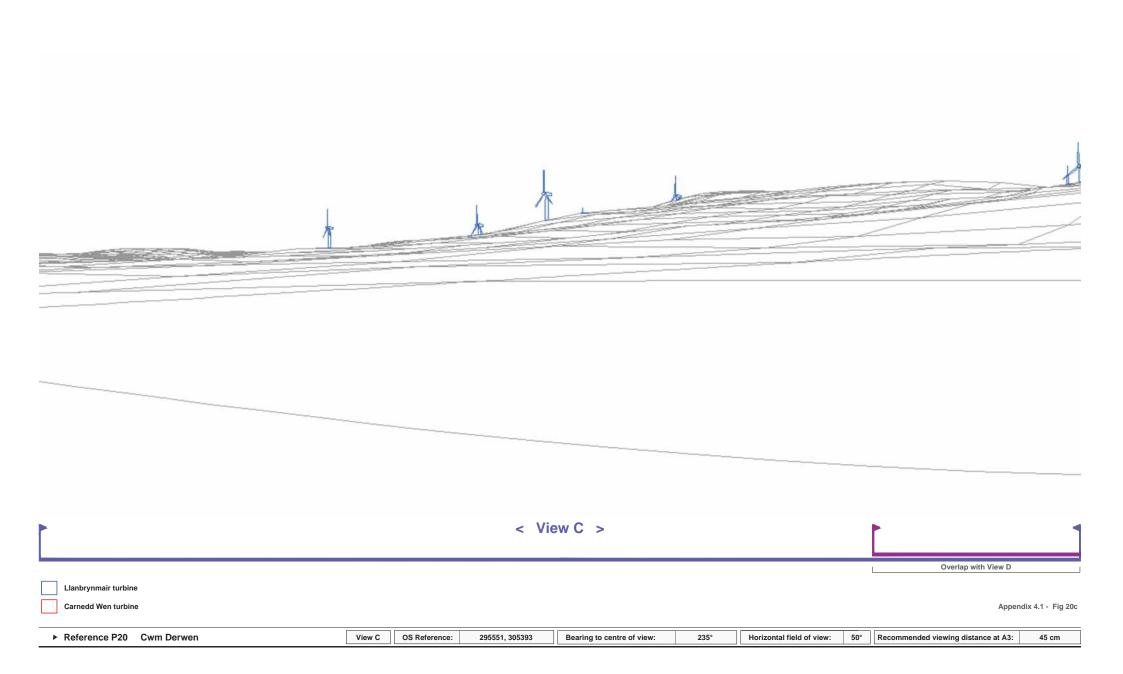
Overlap with View C Llanbrynmair turbine Carnedd Wen turbine Carnedd Wen turbine Reference P19 Cwm Derwen	View D	OS Reference:	< Vi 295551, 305393	ew D >	275°	Horizontal field of view:	50°	Appendi	ix 4.1 - Fig 19d

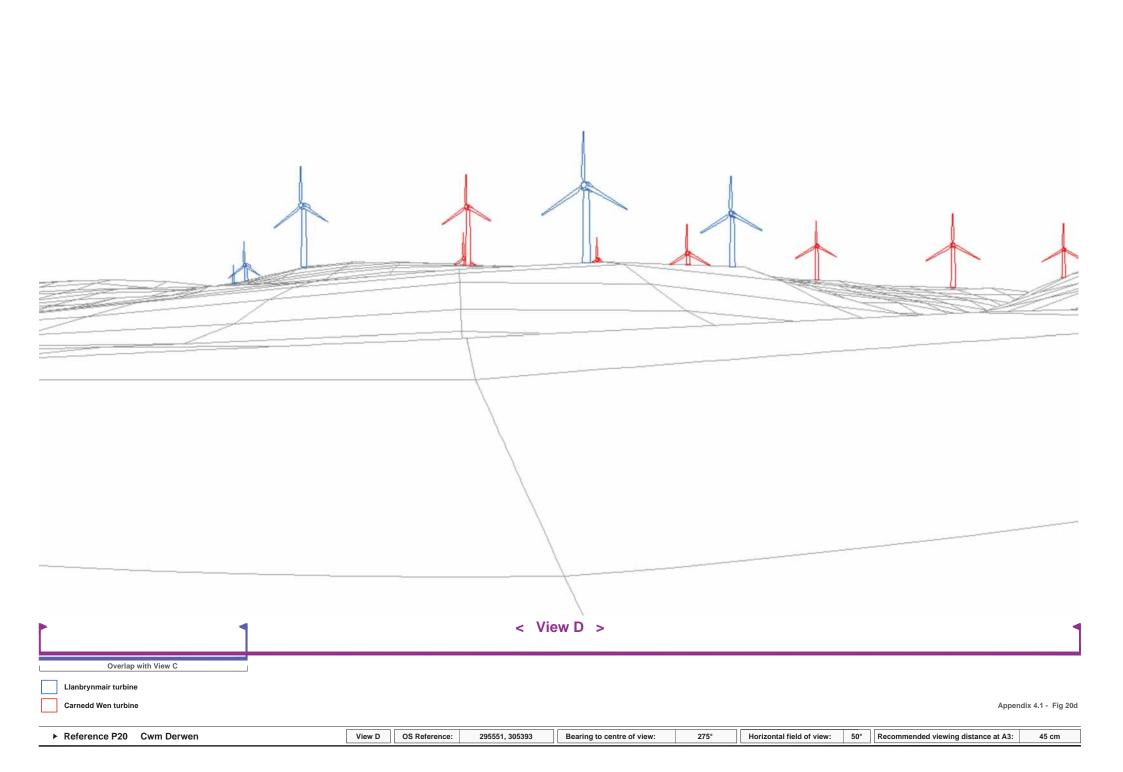


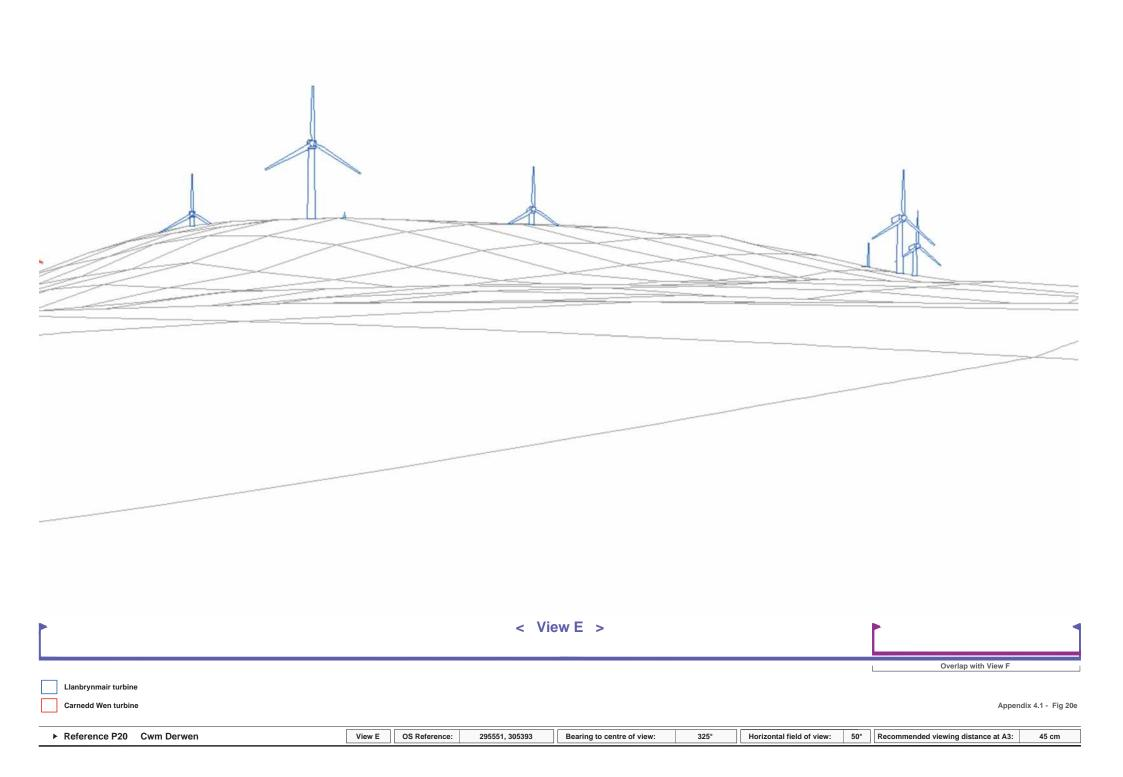


		4		
t t				
				view horizon
10 	0 	260 	West 280 	290
Llanbrynmair turbine				
Carnedd Wen turbine				Appendix 4.1 - Fig 20a
► Reference P20 Delfryn View A	OS Reference: 295711, 305449	Bearing to centre of view: 25	55° Horizontal field of view: 90	Recommended viewing distance at A3: 25 cm

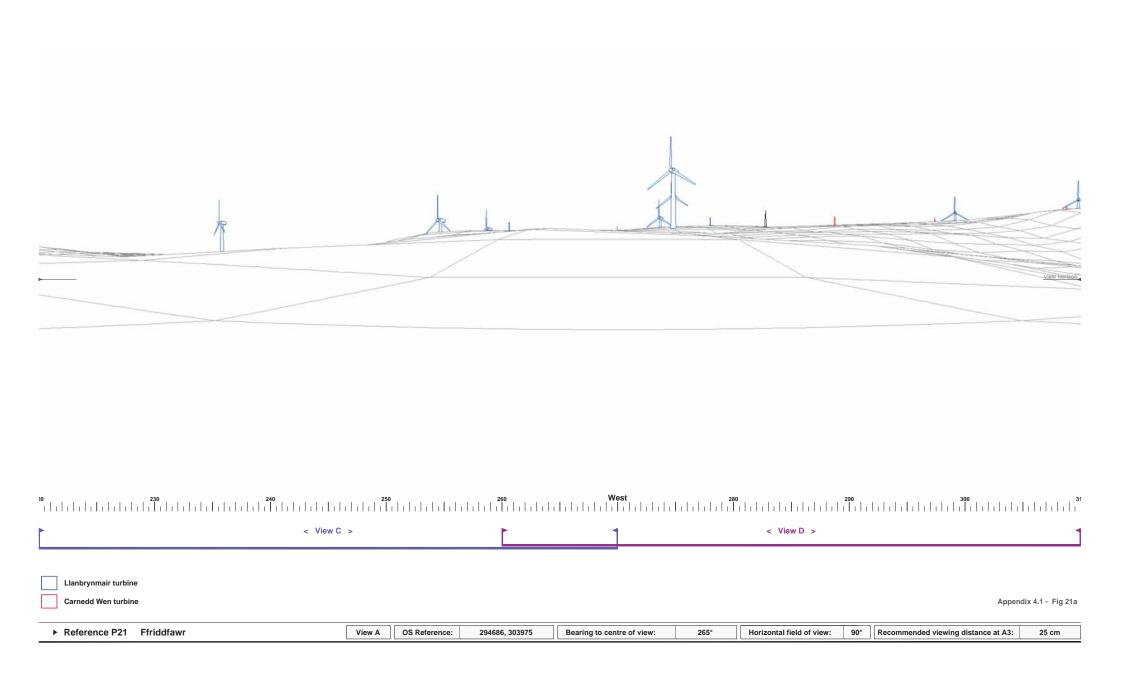
					A		
							view horizon
²⁰ 1 1 1 1 1 1 1 1 1 1 1 1 1 1 1 1 1 1 1		340 	350 	Nor	th 10 	20 	11111111 1
Carnedd Wen turbine ► Reference P20 Delfryn	View B OS Re	ference: 295711, 305449	Bearing to centre of view:	345°	Horizontal field of view: 90'		ndix 4.1 - Fig 20b

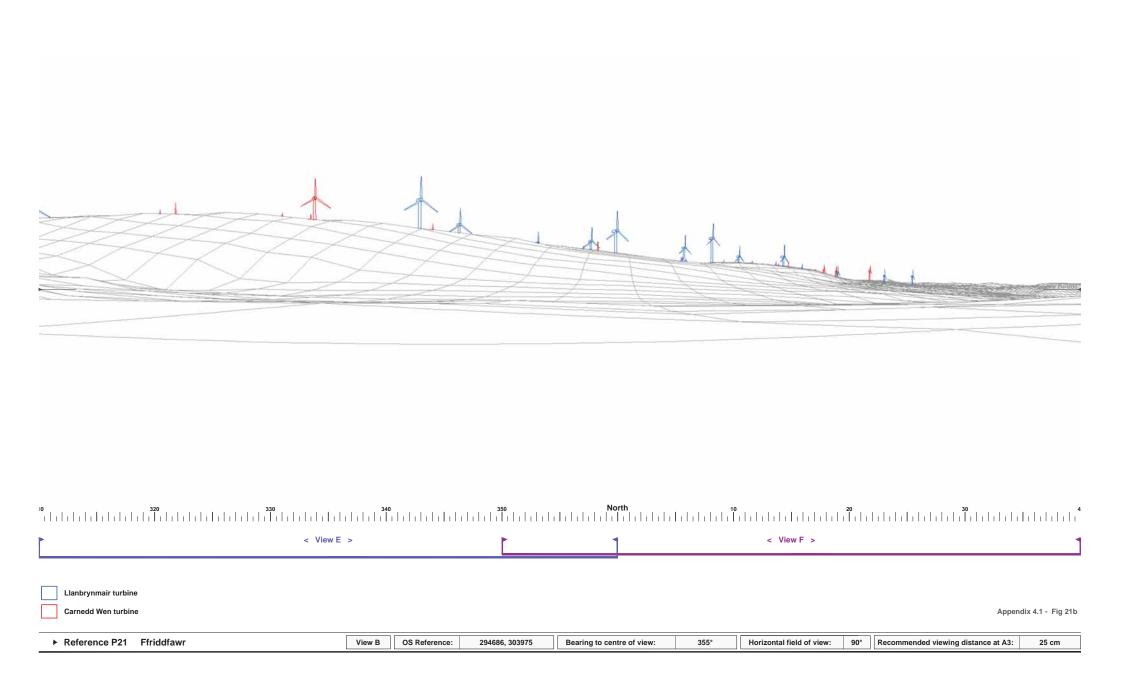


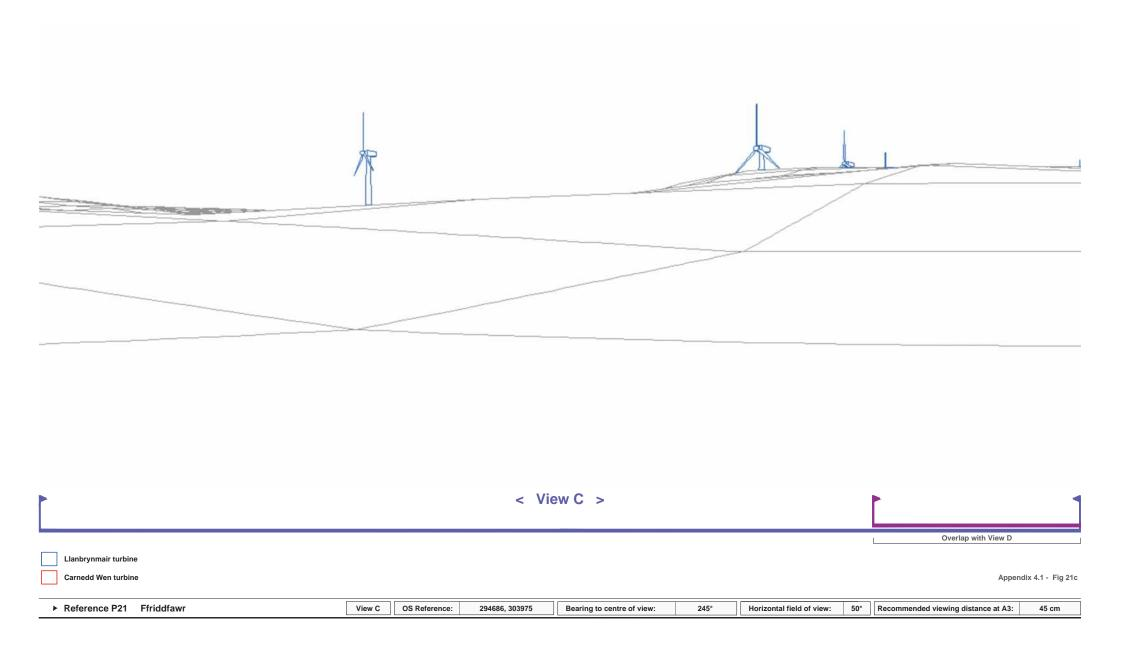





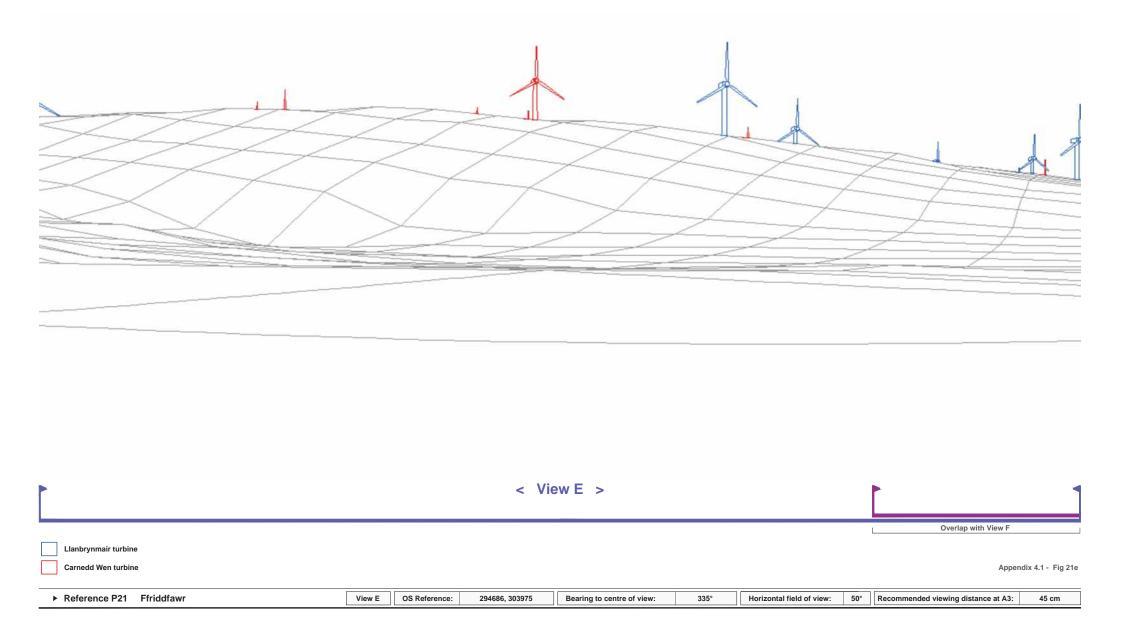
1			< Vi	ewF>					•
Overlap with View E									
Llanbrynmair turbine									
Carnedd Wen turbine									ndix 4.1 - Fig 20f
Reference P20 Cwm Derwen	View C	OS Reference:	295551, 305393	Bearing to centre of view:	5°	Horizontal field of view:	50°	Recommended viewing distance at A3:	45 cm

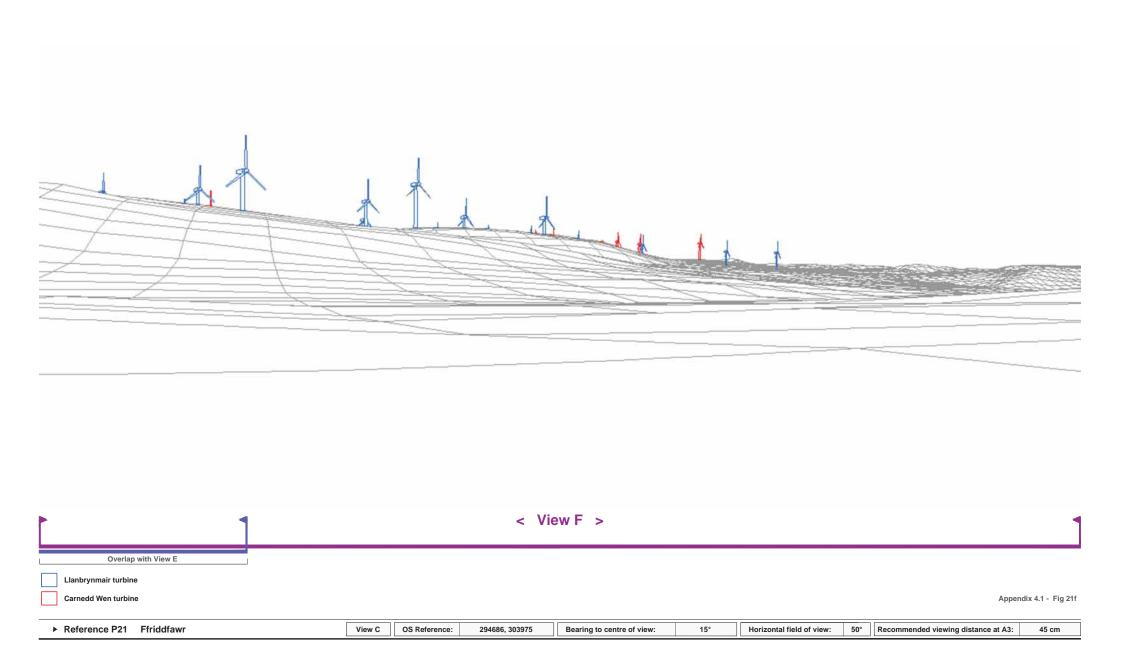







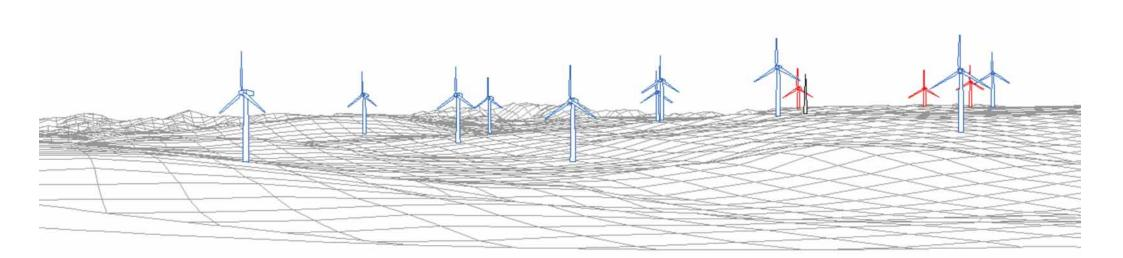




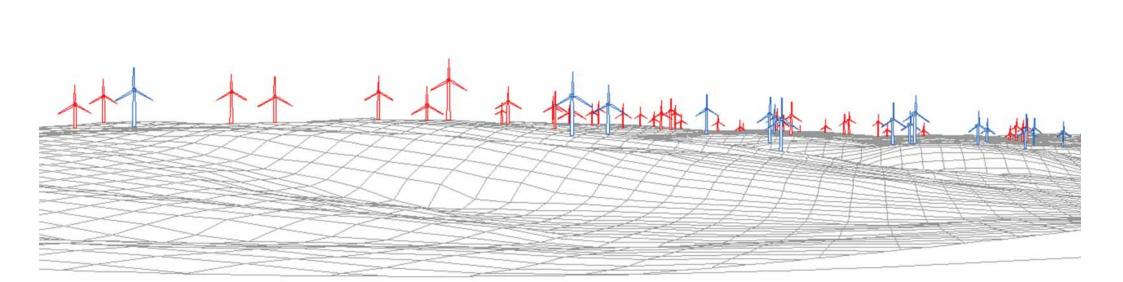





Llanbrynmair turbine										
Carnedd Wen turbine								Append	dix 4.1 - Fig 22b	
► Reference P22 Castell Y Gwynt	View B	OS Reference:	294882, 302964	Bearing to centre of view:	15°	Horizontal field of view:	90°	Recommended viewing distance at A3:	25 cm	



			< Vie	ew C >					1
Llanbrynmair turbine Carnedd Wen turbine								Appen	dix 4.1 - Fig 22c
► Reference P22 Castell Y Gwynt	View C	OS Reference:	294882, 302964	Bearing to centre of view:	295°	Horizontal field of view:	50°	Recommended viewing distance at A3:	45 cm

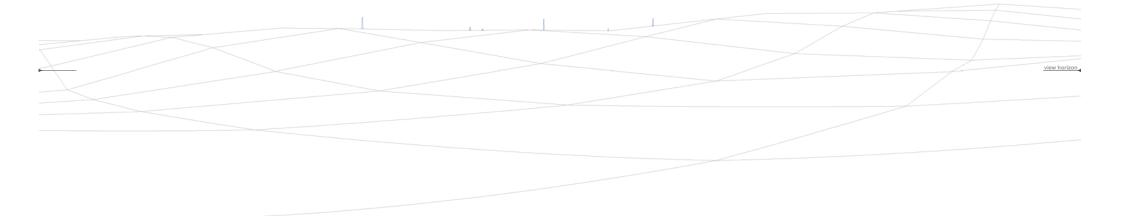






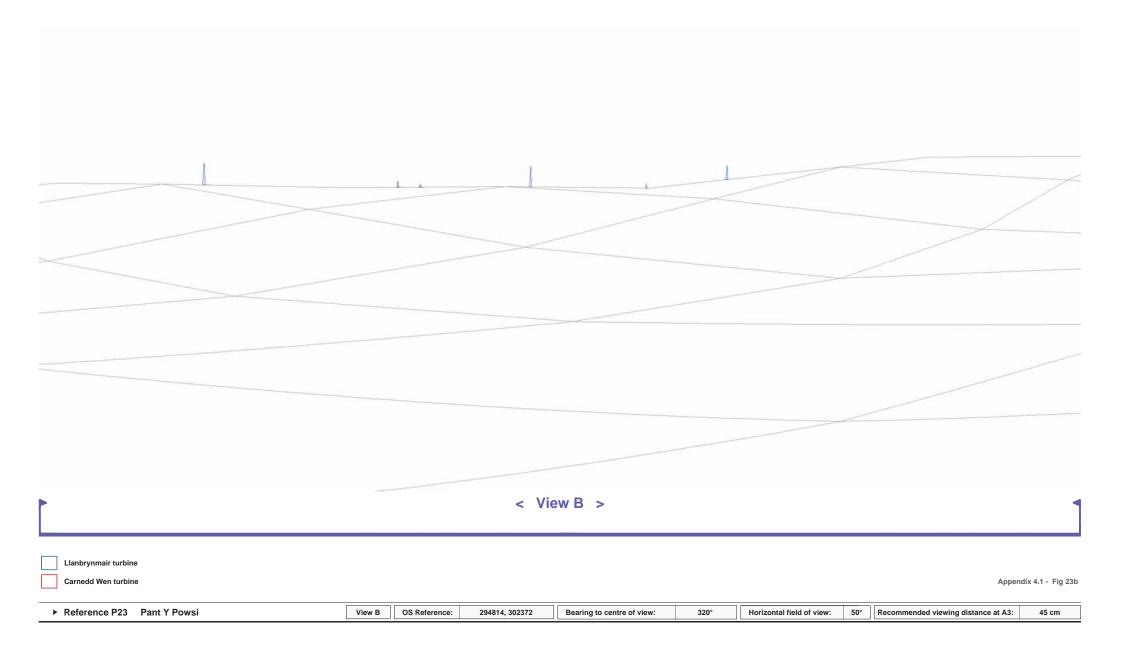
			< Vie	ewE>					1
Llanbrynmair turbine Carnedd Wen turbine								Appen	ıdix 4.1 - Fig 22e
Reference P22 Castell Y Gwynt	View E	OS Reference:	294882, 302964	Bearing to centre of view:	35°	Horizontal field of view:	50°	Recommended viewing distance at A3:	45 cm

Blank Page



220 220 300 310 320 300 310 320 300 300 North

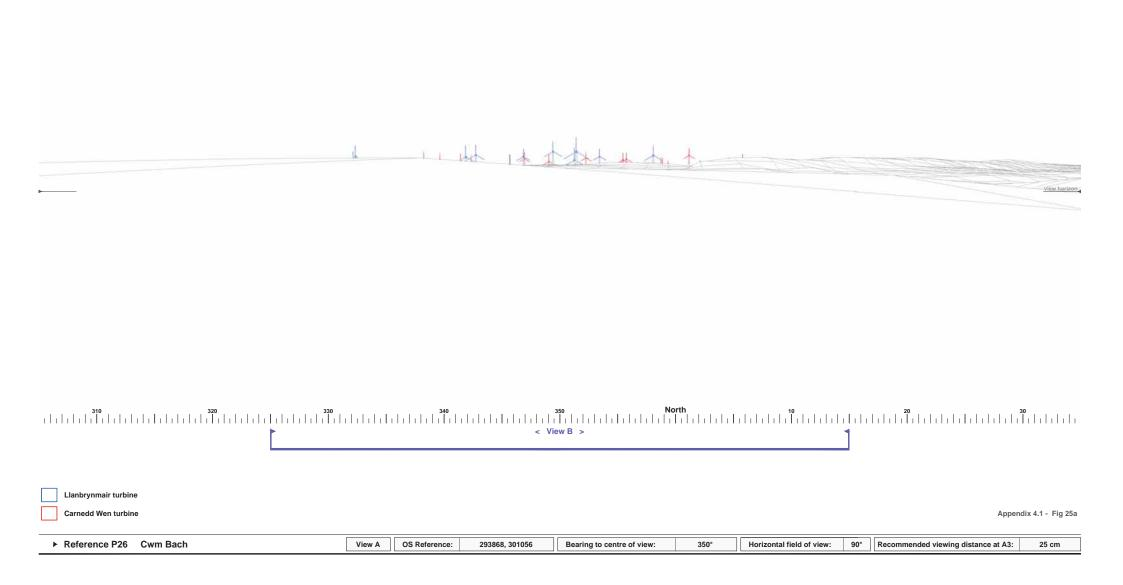
Llanbrynmair turbine									
Carnedd Wen turbine								Apper	dix 4.1 - Fig 23a
► Reference P23 Pant Y Powsi	View A	OS Reference:	294814, 302372	Bearing to centre of view:	320°	Horizontal field of view:	90°	Recommended viewing distance at A3:	25 cm






Llanbrynmair turbine Carnedd Wen turbine								Appen	dix 4.1 - Fig 25a
► Reference P25 Capel Yr Aber	View A	OS Reference:	293960, 301839	Bearing to centre of view:	10°	Horizontal field of view:	90°	Recommended viewing distance at A3:	25 cm

			< Vi	ew B >					
Llanbrynmair turbine Carnedd Wen turbine Reference P25 Capel Yr Aber	View B	OS Reference:	293960, 301839	Bearing to centre of view:	10°	Horizontal field of view:	50°	Append Recommended viewing distance at A3:	dix 4.1 - Fig 25b



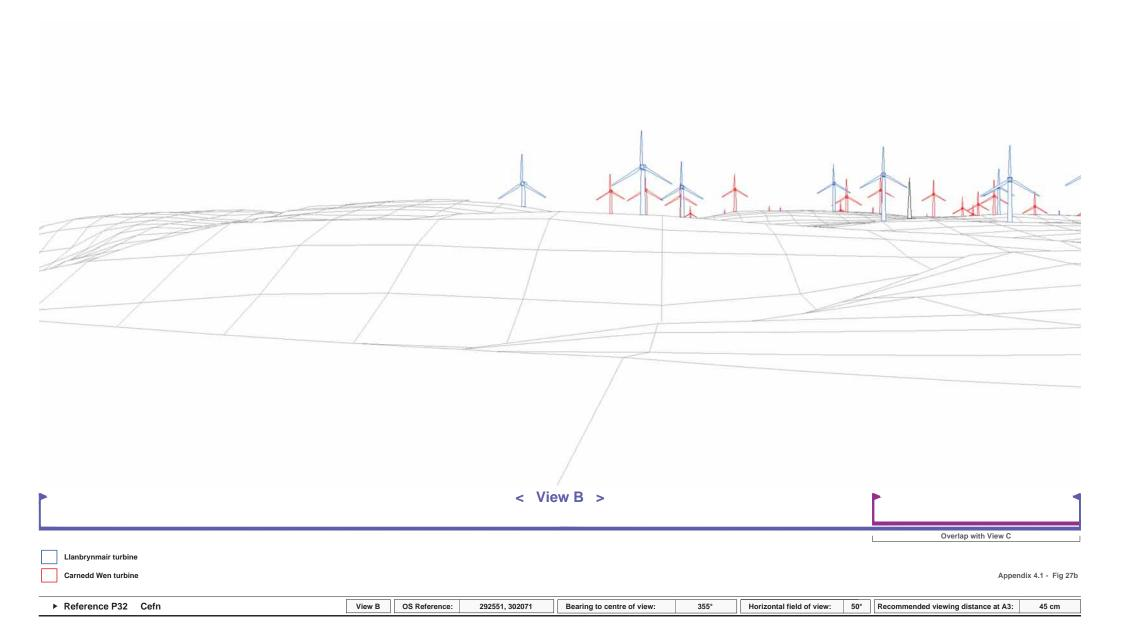
Llanbrynmair turbine Carnedd Wen turbine Reference P26 Cwm Bach	< View B > View B OS Reference: 293868, 301056 Bearing to centre of view: 350° Horizontal field of view: 50° Recommended view	Appendix 4.1 - Fig 25b




			< Vi	ew B >					
Llanbrynmair turbine Carnedd Wen turbine								Appen	dix 4.1 - Fig 26b
► Reference P28 Pant Glas	View B	OS Reference:	293171, 300944	Bearing to centre of view:	0°	Horizontal field of view:	50°	Recommended viewing distance at A3:	45 cm

							visw horizon,
10 		10 	20 			50 	, , , , , , , , , , ,
< View B	>		1	<	: View C >		1
Llanbrynmair turbine Carnedd Wen turbine						Арр	endix 4.1 - Fig 27a
► Reference P32 Cefn	View A OS Reference:	292551, 302071	Bearing to centre of view:	15° Horizo	ontal field of view: 90°	Recommended viewing distance at A3:	25 cm

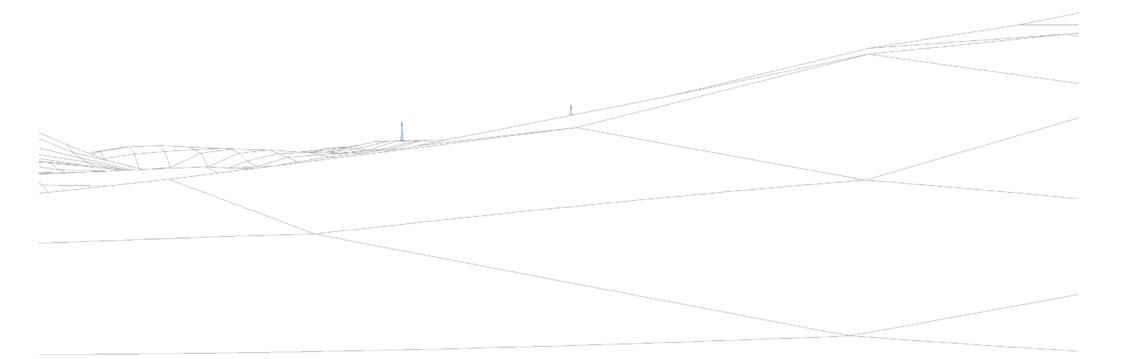
Blank Page




1	< Vie	ew C >		1
Overlap with View B Llanbrynmair turbine Carnedd Wen turbine Reference P32 Cefn	View C OS Reference: 292551, 302071	Bearing to centre of view: 35°	Horizontal field of view: 50°	Appendix 4.1 - Fig 27c Recommended viewing distance at A3: 45 cm



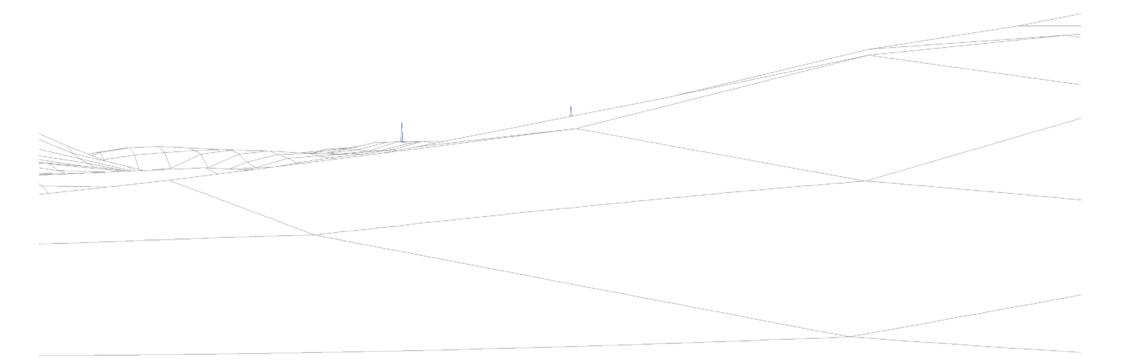
► Reference P46 2 Dolalaw	View A	OS Reference:	291375, 301674	Bearing to centre of view:	30°	Horizontal field of view:	90°	Recommended viewing distance at A3:	25 cm
Carnedd Wen turbine								Apper	ndix 4.1 - Fig 28a
Llanbrynmair turbine									




	< View B >								
Llanbrynmair turbine Carnedd Wen turbine								Appen	dix 4.1 - Fig 28b
► Reference P46 2 Dolalaw	View B	OS Reference:	291375, 301674	Bearing to centre of view:	30°	Horizontal field of view:	50°	Recommended viewing distance at A3:	45 cm



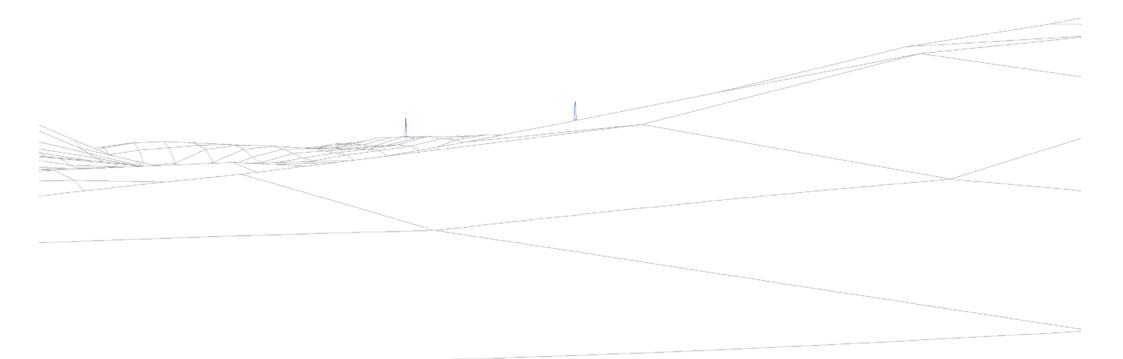
Carnedd Wen turbine								Appen	dix 4.1 - Fig 29a
► Reference P47 3 Dolfach	View A	OS Reference:	291375, 301674	Bearing to centre of view:	30°	Horizontal field of view:	90°	Recommended viewing distance at A3:	25 cm




			< Vie	ew B >					
Llanbrynmair turbine Carnedd Wen turbine								Appen	udix 4.1 - Fig 29b
► Reference P47 3 Dolfach	View B	OS Reference:	291375, 301674	Bearing to centre of view:	30°	Horizontal field of view:	50°	Recommended viewing distance at A3:	45 cm



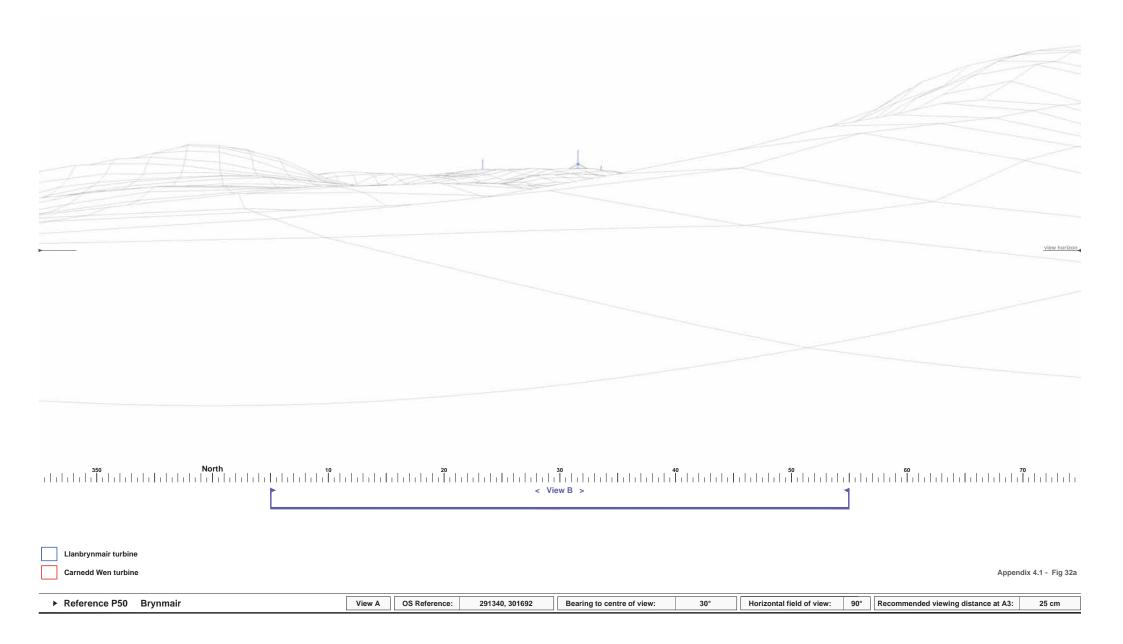
Carnedd Wen turbine								Appen	ndix 4.1 - Fig 30a
▶ Reference P48 1 Dolalaw	View A	OS Reference:	291368, 301678	Bearing to centre of view:	30°	Horizontal field of view:	90°	Recommended viewing distance at A3:	25 cm

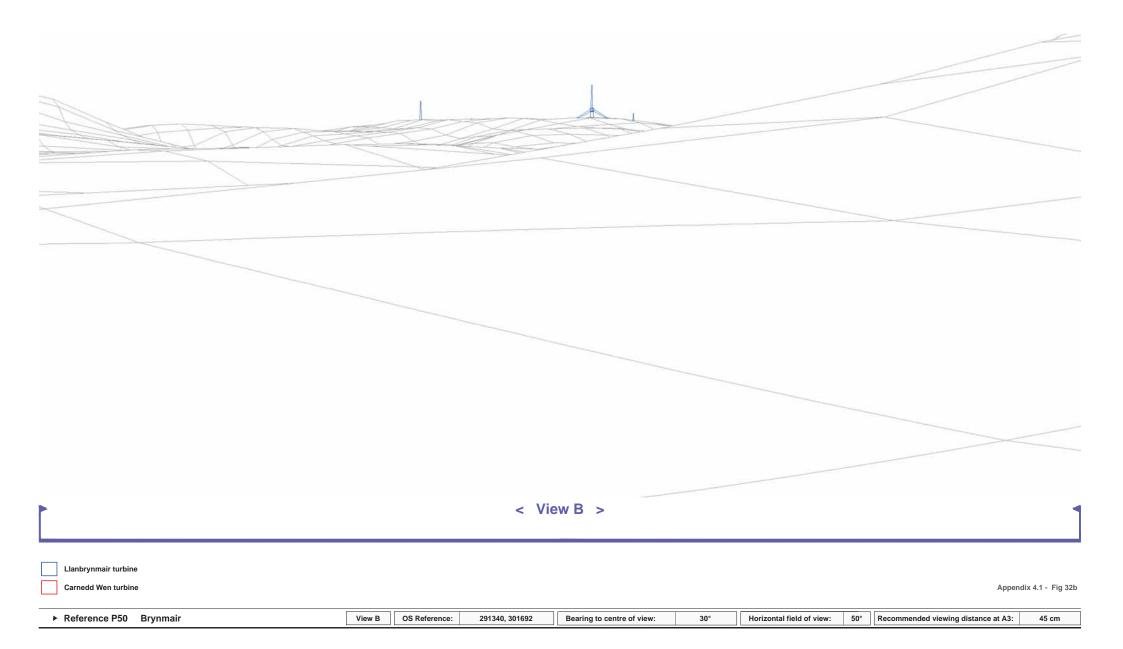


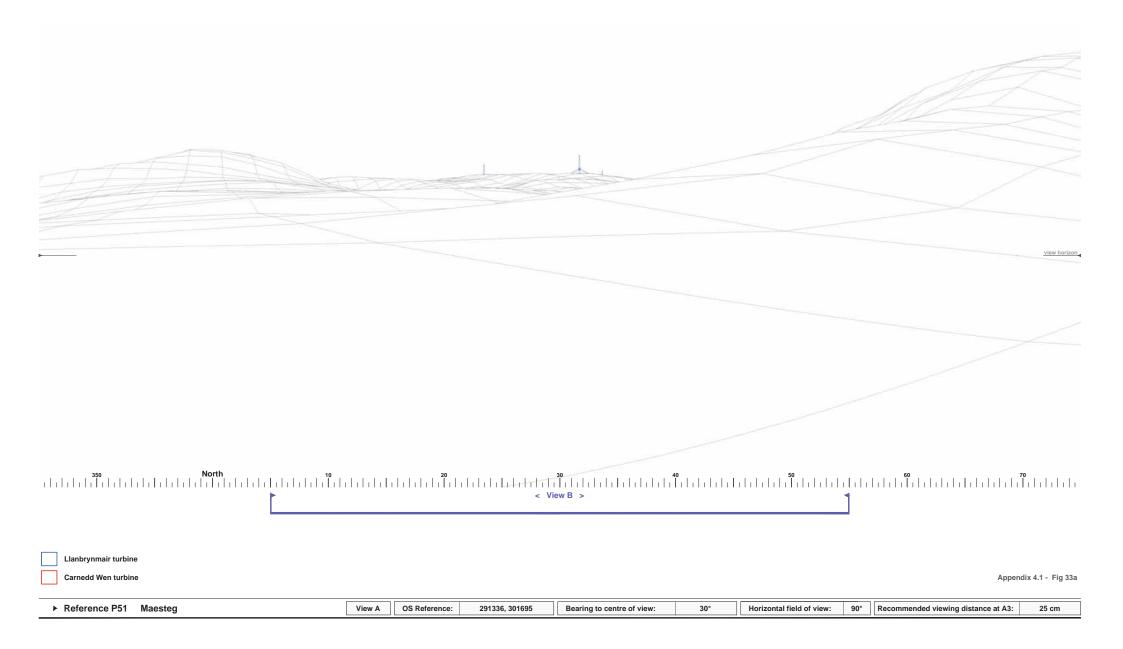
			< Vie	ew B >					
Llanbrynmair turbine Carnedd Wen turbine								Appen	dix 4.1 - Fig 30b
► Reference P48 1 Dolalaw	View B	OS Reference:	291368, 301678	Bearing to centre of view:	30°	Horizontal field of view:	50°	Recommended viewing distance at A3:	45 cm




Llanbrynmair turbine Carnedd Wen turbine		< 1	∕iew B ⇒				Appen	dix 4.1 - Fig 31b
► Reference P49 Dolern	View B	OS Reference: 291357, 301682	Bearing to centre of view:	30°	Horizontal field of view:	50°	Recommended viewing distance at A3:	45 cm

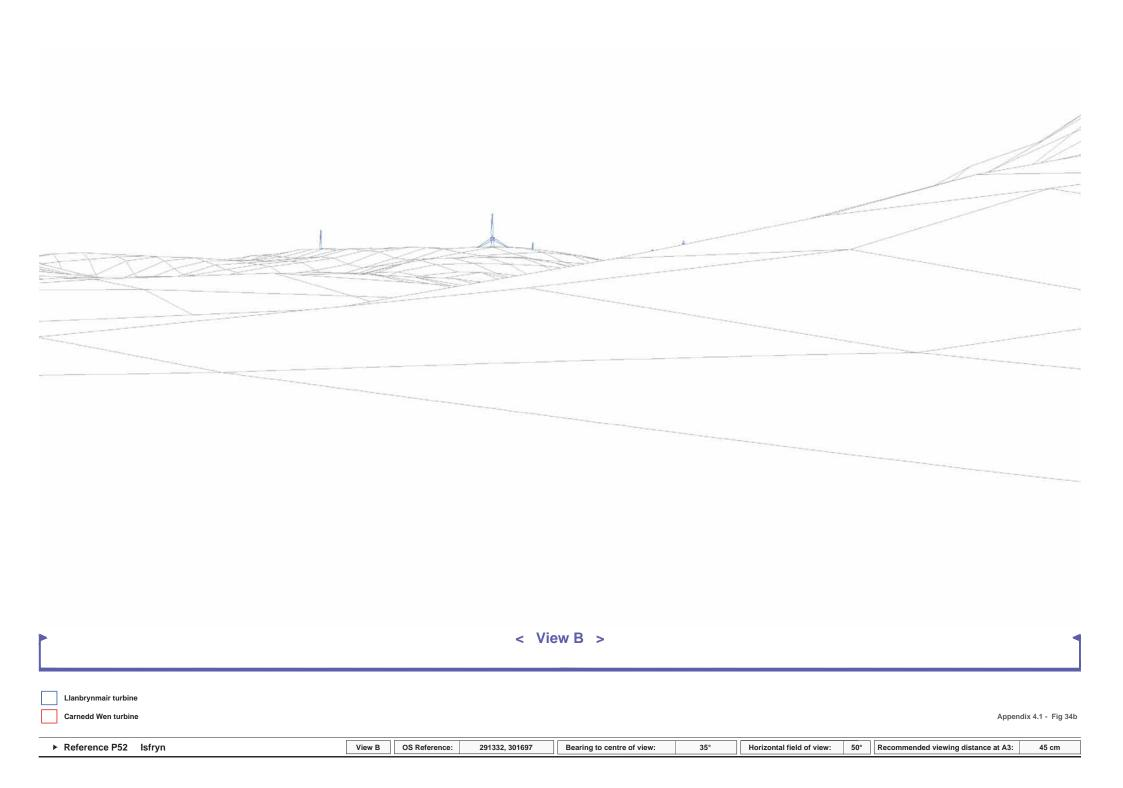






	< View B >	1
Llanbrynmair turbine Carnedd Wen turbine		Appendix 4.1 - Fig 33b
► Reference P51 Maesteg	View B OS Reference: 291336, 301695 Bearing to centre of view: 30°	Horizontal field of view: 50° Recommended viewing distance at A3: 45 cm

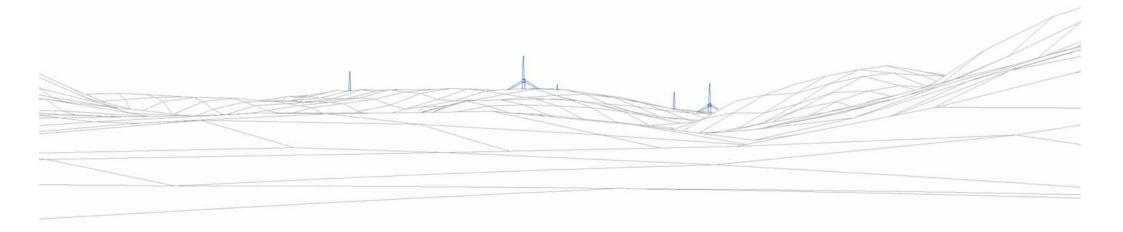






Llanbrynmair turbine									
Carnedd Wen turbine								Apper	dix 4.1 - Fig 35a
► Reference P53 2 Brynderwen	View A	OS Reference:	291276, 301719	Bearing to centre of view:	35°	Horizontal field of view:	90°	Recommended viewing distance at A3:	25 cm

view horizon



View B >

 Llanbrynmair turbine

 Carnedd Wen turbine

 Carnedd Wen turbine

 P. Reference P53
 2 Brynderwen

 View B
 OS Reference:
 291276, 301719

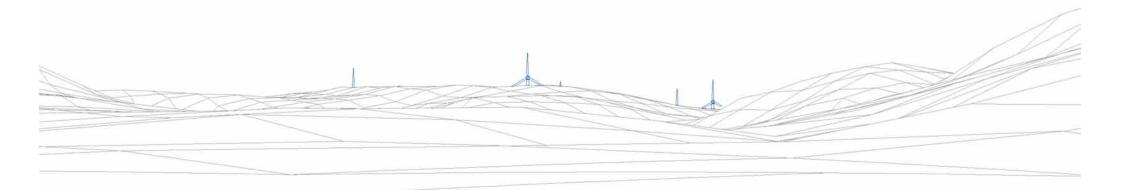
 Bearing to centre of view:
 35°

 Horizontal field of view:
 50°

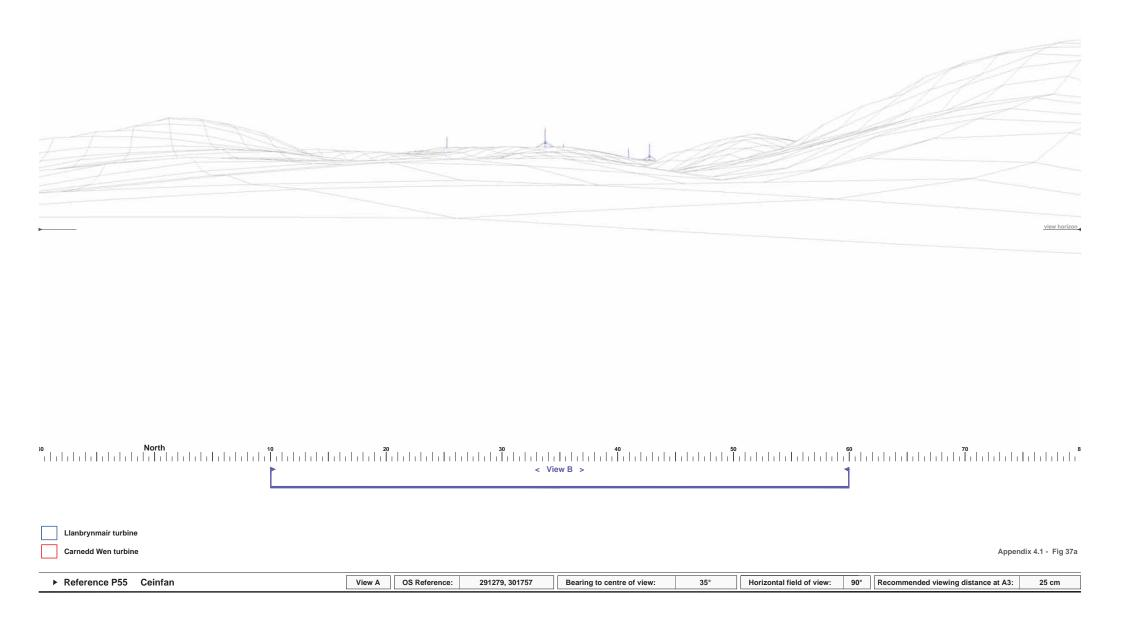
 Recommended viewing distance at A3:
 45 cm

view horizor

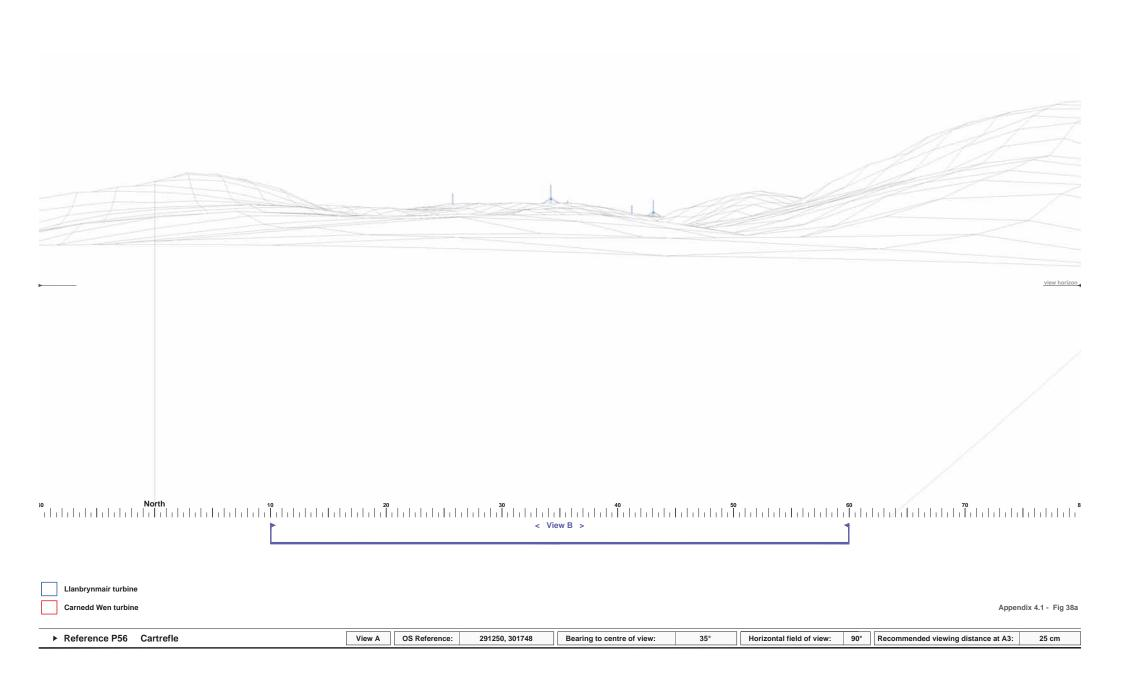
Llanbrynmair turbine										
Carnedd Wen turbine								Apper	ndix 4.1 - Fig 36a	
► Reference P54 1 Brynderwen	View A	OS Reference:	291268, 301721	Bearing to centre of view:	35°	Horizontal field of view:	90°	Recommended viewing distance at A3:	25 cm	

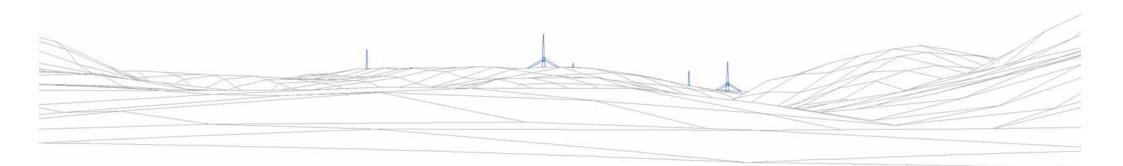


	< View B >								
Llanbrynmair turbine Carnedd Wen turbine							Appen	dix 4.1 - Fig 36b	
► Reference P54 1 Brynderwen	View B	OS Reference:	291268, 301721	Bearing to centre of view:	35°	Horizontal field of view: 50	Recommended viewing distance at A3:	45 cm	




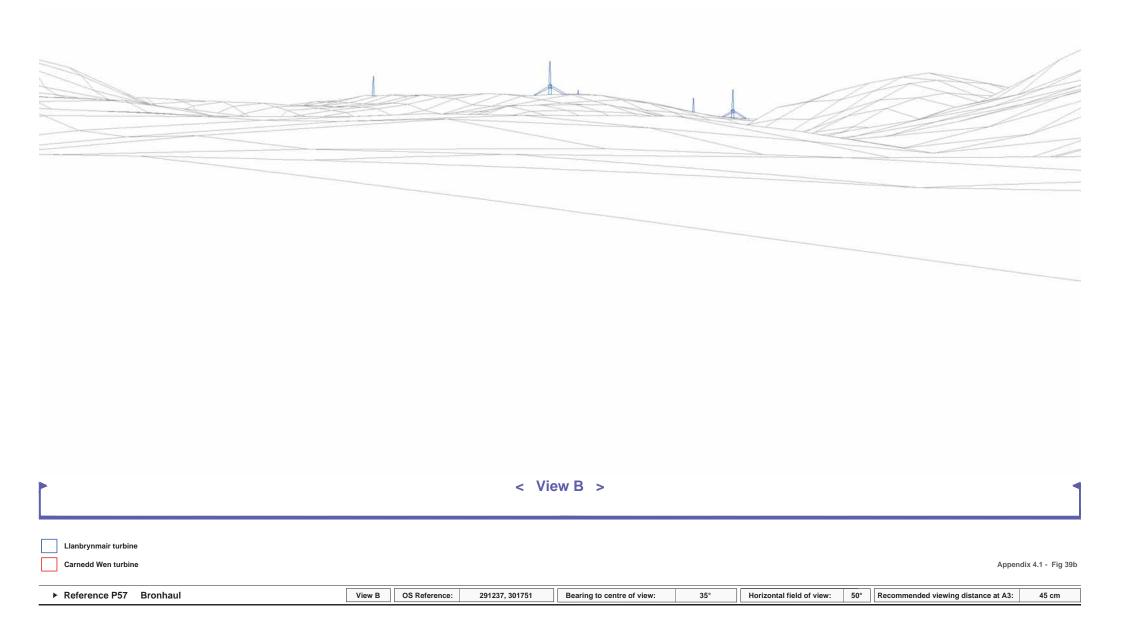
									1
			l.					/	L
		270		1	1	4	Z		
		Lela.				4H			
							_		
•			< Vi	ew B >					
Llanbrynmair turbine Carnedd Wen turbine								Apper	ndix 4.1 - Fig 37b
Reference P55 Ceinfan	View B	OS Reference:	291279, 301757	Bearing to centre of view:	35°	Horizontal field of view:	50°	Recommended viewing distance at A3:	45 cm

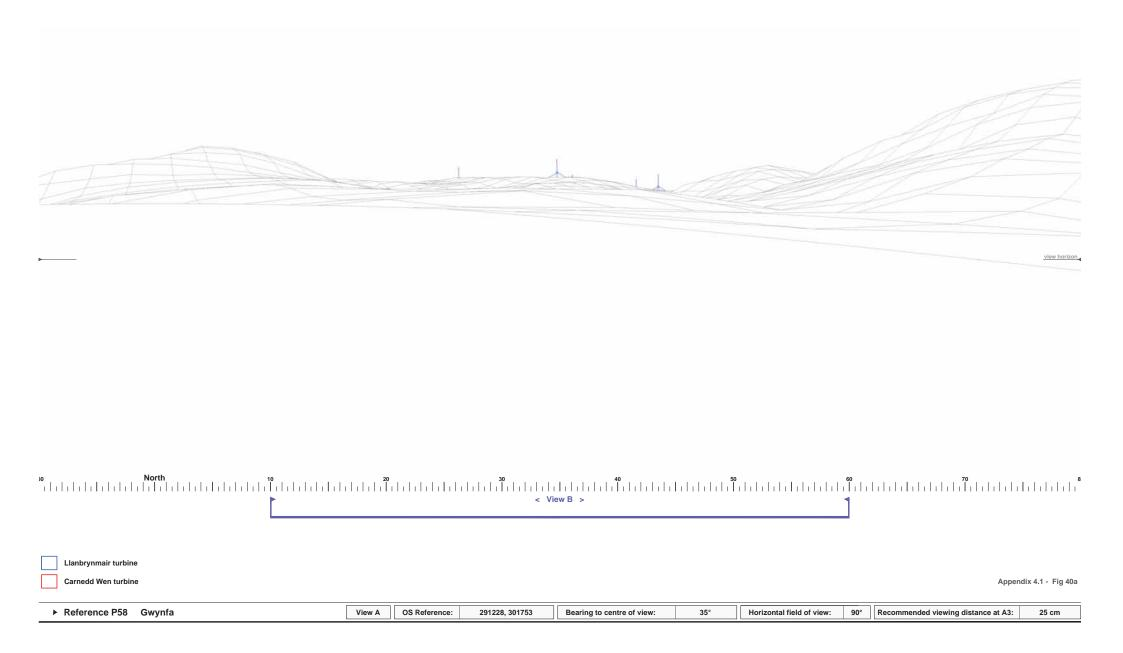





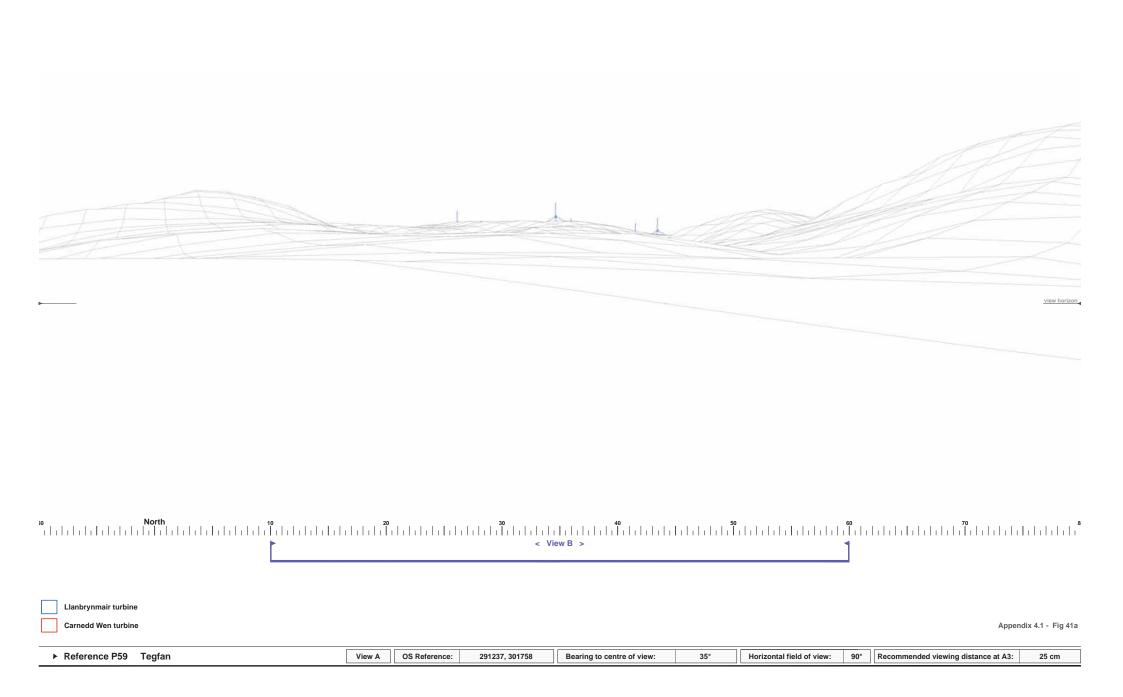
			< Vi	ew B >				1
Llanbrynmair turbine Carnedd Wen turbine								Appendix 4.1 - Fig 38b
Reference P56 Cartrefle	View B	OS Reference:	291250. 301748	Bearing to centre of view:	35°	Horizontal field of view: 50	Recommended viewing distance at	A3: 45 cm

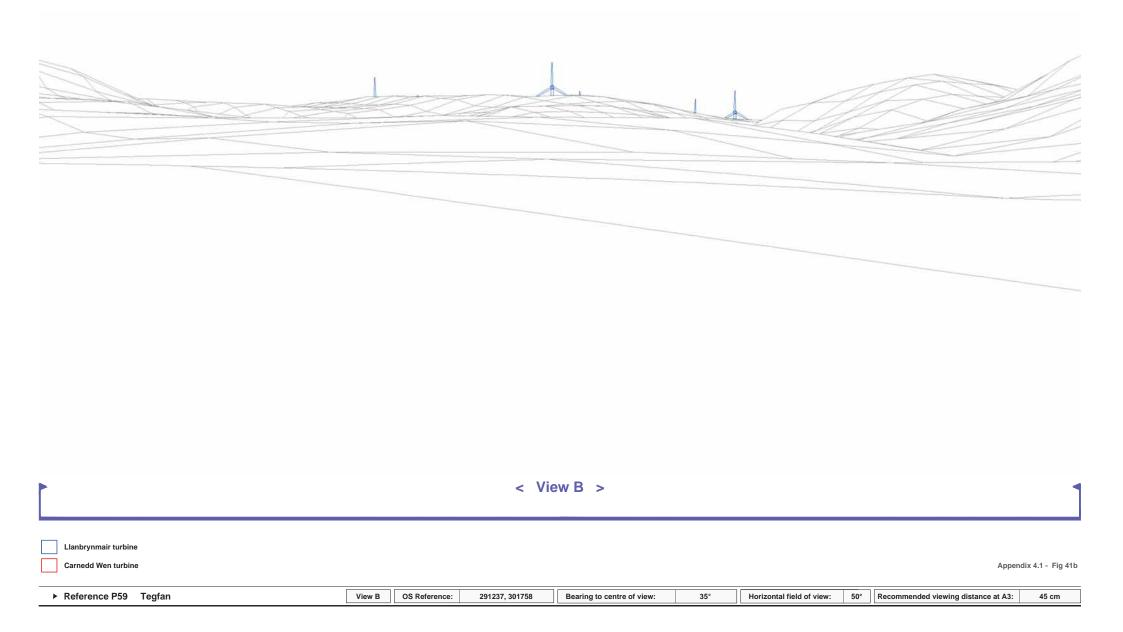


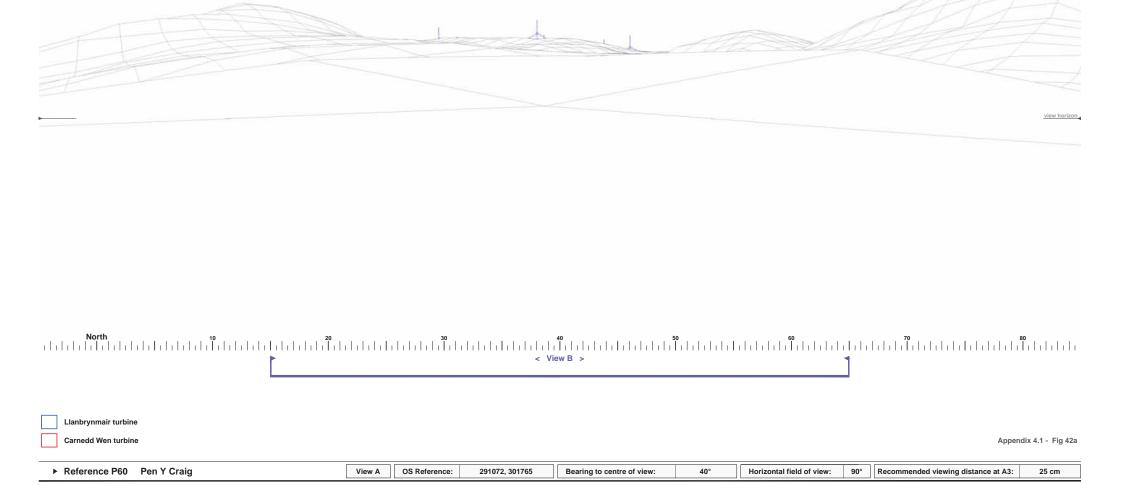


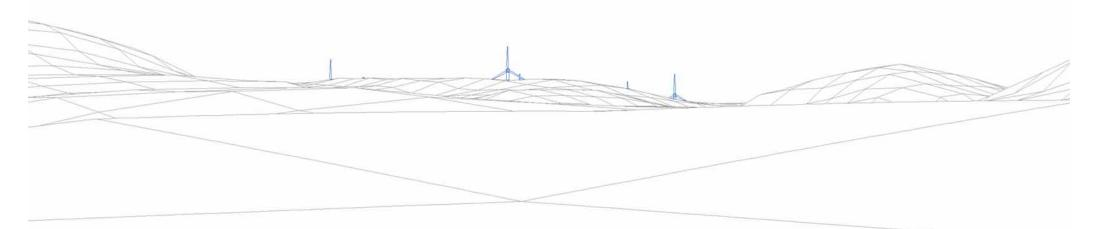















			< Vi	ew B >				
Llanbrynmair turbine								
Carnedd Wen turbine								Appendix 4.1 - Fig 42b
Reference P60 Pen Y Craig	View B	OS Reference:	291072, 301765	Bearing to centre of view:	40°	Horizontal field of view: 50°	Recommended viewing distant	ce at A3: 45 cm

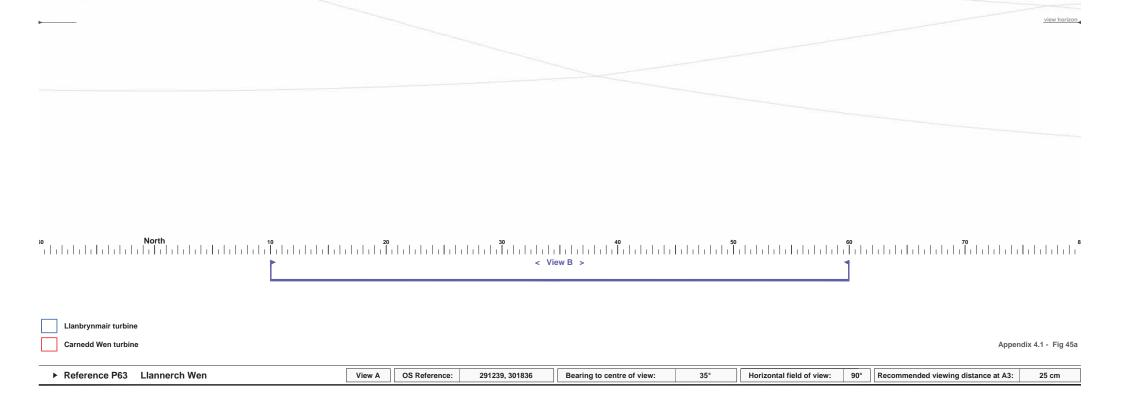
Llanbrynmair turbine Carnedd Wen turbine								Apper	ndix 4.1 - Fig 43a	
► Reference P61 Braichodnant	View A	OS Reference:	291034, 301675	Bearing to centre of view:	45°	Horizontal field of view:	90°	Recommended viewing distance at A3:	25 cm	I


	vlew horizon,

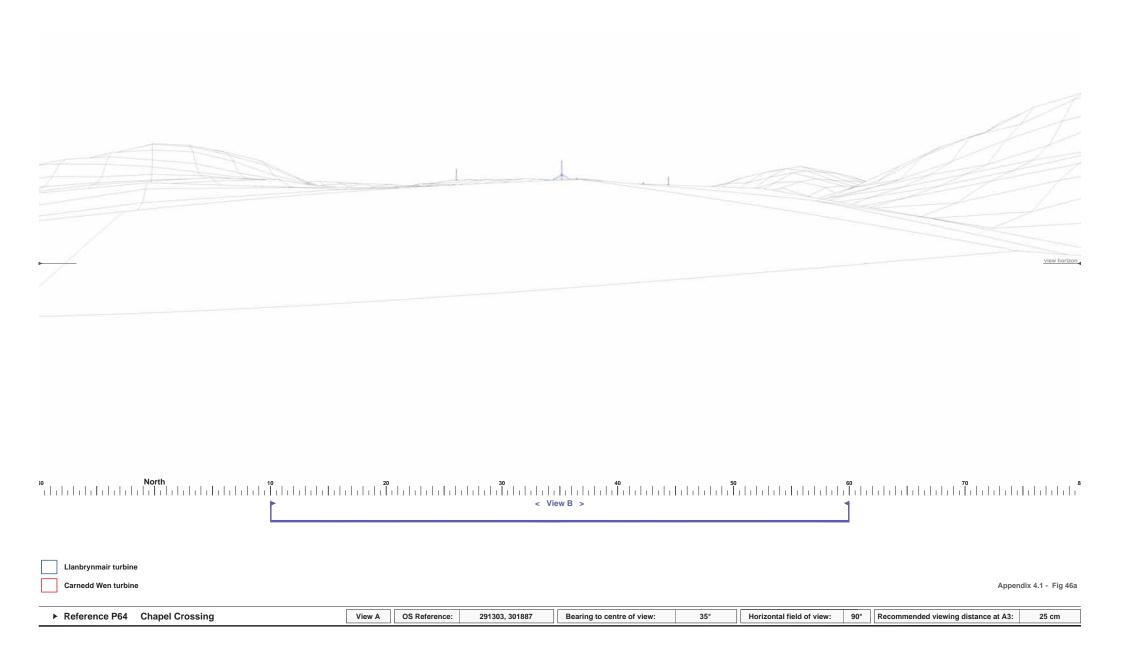














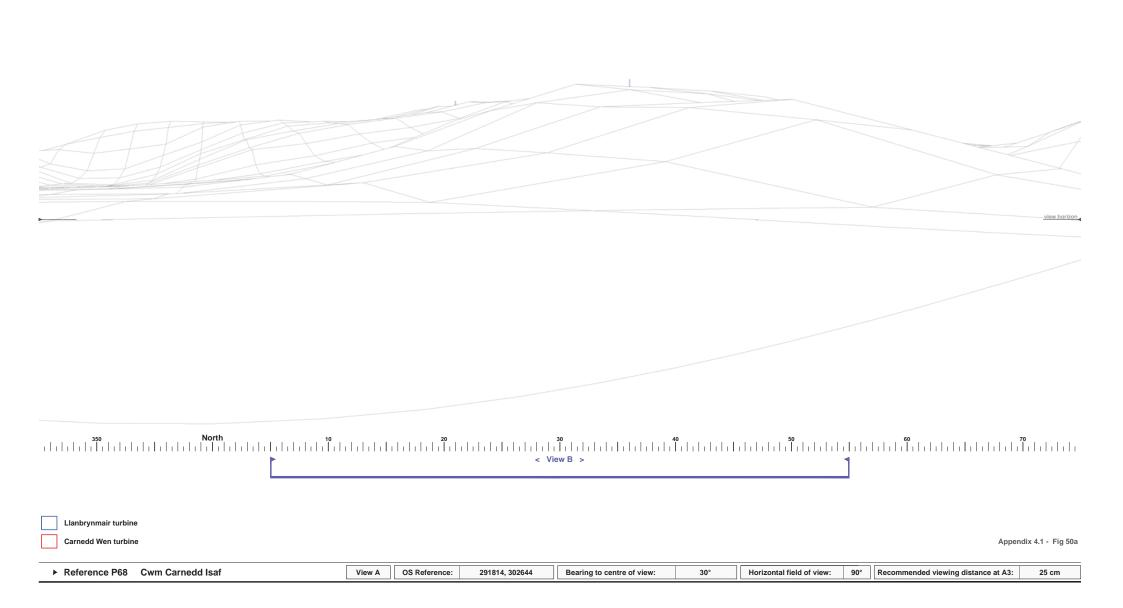
			< Vie	ew B >					
Carnedd Wen turbine								Appen	dix 4.1 - Fig 46b
► Reference P64 Chapel Crossing	View B	OS Reference:	291303, 301887	Bearing to centre of view:	35°	Horizontal field of view:	50°	Recommended viewing distance at A3:	45 cm

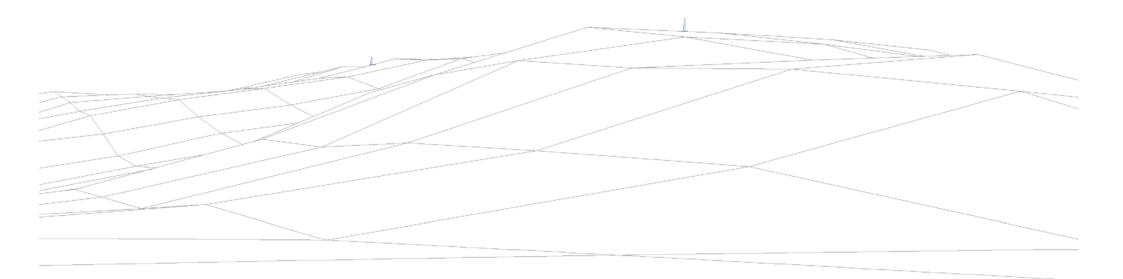


Llanbrynmair turbine Carnedd Wen turbine				ew B >					x 4.1 - Fig 47b
Reference P65 Coed Llwynog	View B	OS Reference:	291263, 301889	Bearing to centre of view:	35°	Horizontal field of view:	50°	Recommended viewing distance at A3:	45 cm

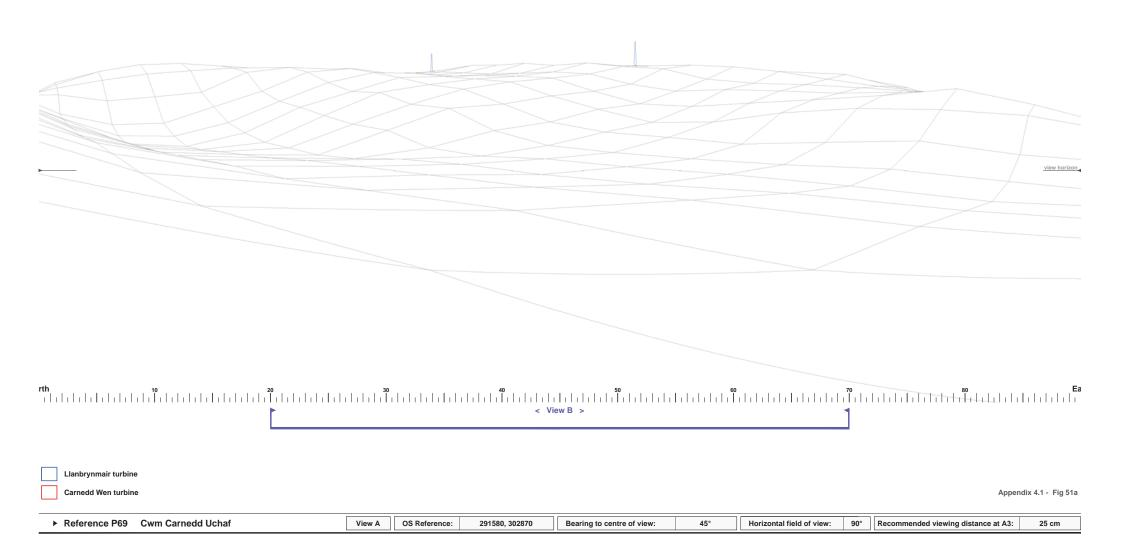
view horizon Llanbrynmair turbine Carnedd Wen turbine Appendix 4.1 - Fig 48a 291255, 301893 ► Reference P66 Gwenlli View A OS Reference: Bearing to centre of view: **40°** Horizontal field of view: 90° Recommended viewing distance at A3: 25 cm

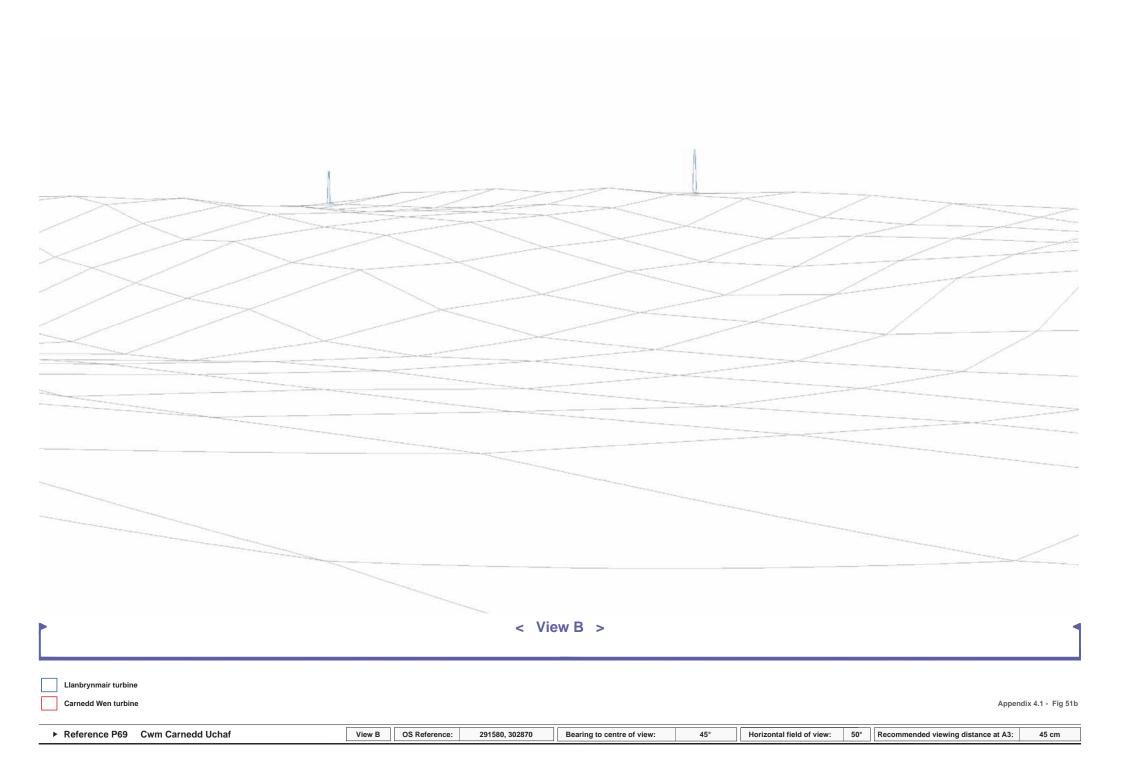


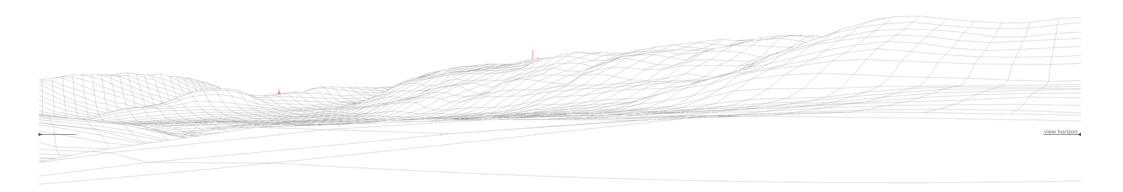




			< Vie	ew B >					•
Llanbrynmair turbine Carnedd Wen turbine								Apper	ndix 4.1 - Fig 50b
► Reference P68 Cwm Carnedd Isaf	View B	OS Reference:	291814, 302644	Bearing to centre of view:	30°	Horizontal field of view:	50°	Recommended viewing distance at A3:	45 cm








rth 10 20 30 40 50 60 70 70 80 Ea

Llanbrynmair turbine									
Carnedd Wen turbine								Apper	ndix 4.1 - Fig 52a
► Reference P86 Wynnstay Farm	View A	OS Reference:	290185, 303009	Bearing to centre of view:	45°	Horizontal field of view:	90°	Recommended viewing distance at A3:	25 cm

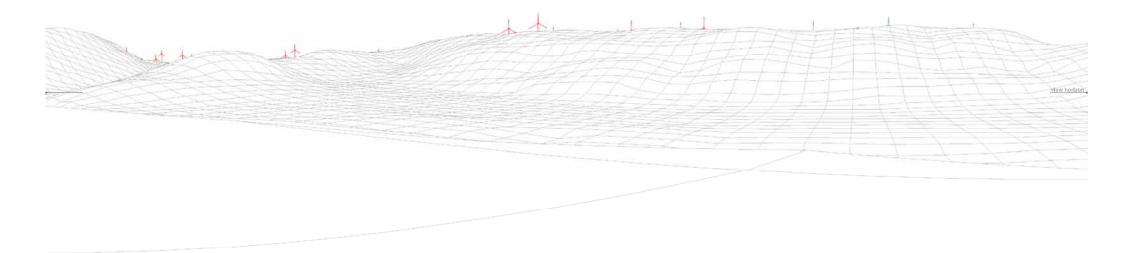
								- Alin	1/
						124	4	E	1
			Le	4757	27	×1		+ <i>A</i>	24
			AT 12	5 A.I	\sim		4	- All	7
	11/		12	744-h-	14		1	74-1	ć
A A A A A A A A A A A A A A A A A A A		SA		4///		741	P	7	
	\leq	XA-7-	411	471_			1		1
	7D		1912						
•			< Vi	ew B >					
Llanbrynmair turbine									
Carnedd Wen turbine								Appen	dix 4.1 - Fig 52b
► Reference P86 Wynnstay Farm	View B	OS Reference:	290185, 303009	Bearing to centre of view:	45°	Horizontal field of view:	50°	Recommended viewing distance at A3:	45 cm



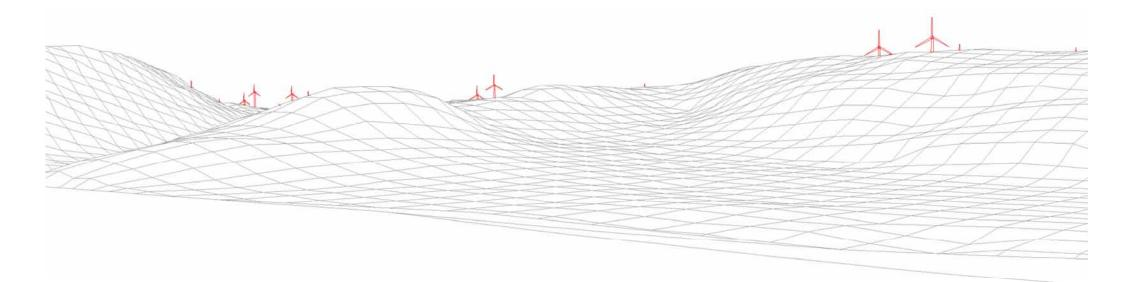
Llanbrynmair turbine										
Carnedd Wen turbine								Appen	dix 4.1 - Fig 53a	
► Reference P87 soar	View A	OS Reference:	290003, 303052	Bearing to centre of view:	50°	Horizontal field of view:	90°	Recommended viewing distance at A3:	25 cm	



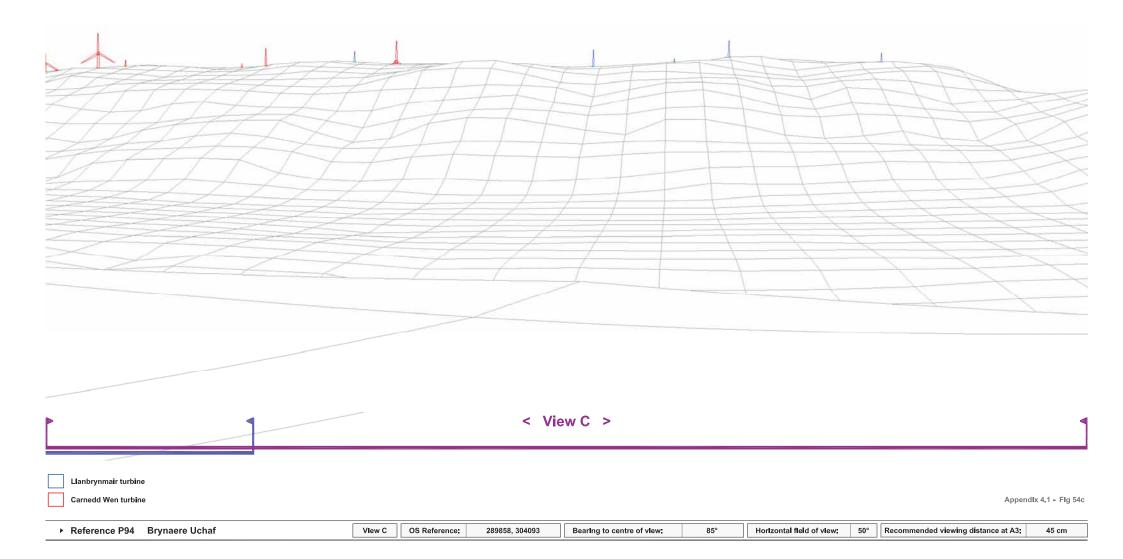
		<	View B >					1
Llanbrynmair turbine Carnedd Wen turbine ► Reference P87 soar	View B OS R	Reference: 290003, 30305	2 Bearing to centre of view:	xx°	Horizontal field of view:	50°	Appe	ndix 4.1 - Fig 53b
		230003, 30305	Dearing to centre of view:	**	nonzontal field of view:	So Rec	sommended viewing distance dl A3:	-5 CIII

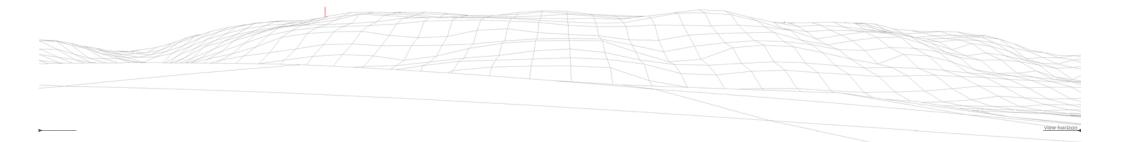


	< View B >					< View C >	1
Llanbrynmair turbine							
Carnedd Wen turbine							Appendix 4.1 - Fig 54a
► Reference P94 Brynaere Uchaf	View A	OS Reference:	289858, 304093	Bearing to centre of view:	65°	Horizontal field of view: 90°	Recommended viewing distance at A3: 25 cm

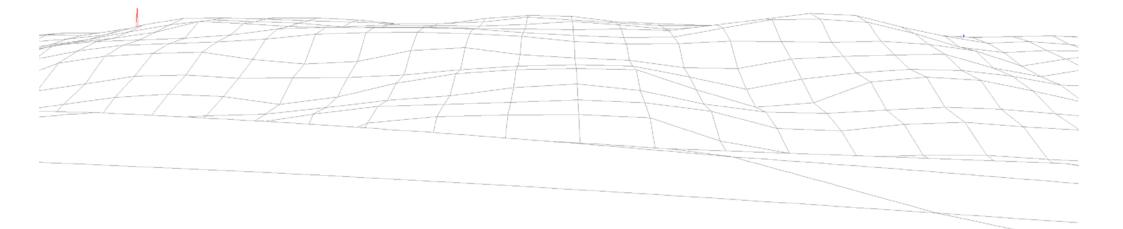


		< Vie	ew B >					
Llanbrynmair turbine Carnedd Wen turbine							Append	dix 4.1 - Fig 54b
► Reference P94 Brynaere Uchaf	View B OS Reference:	289858, 304093	Bearing to centre of view:	45°	Horizontal field of view:	50°	Recommended viewing distance at A3:	45 cm



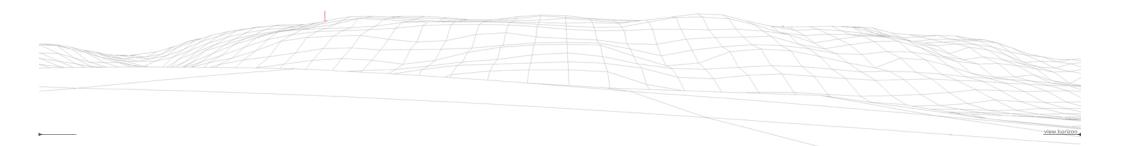


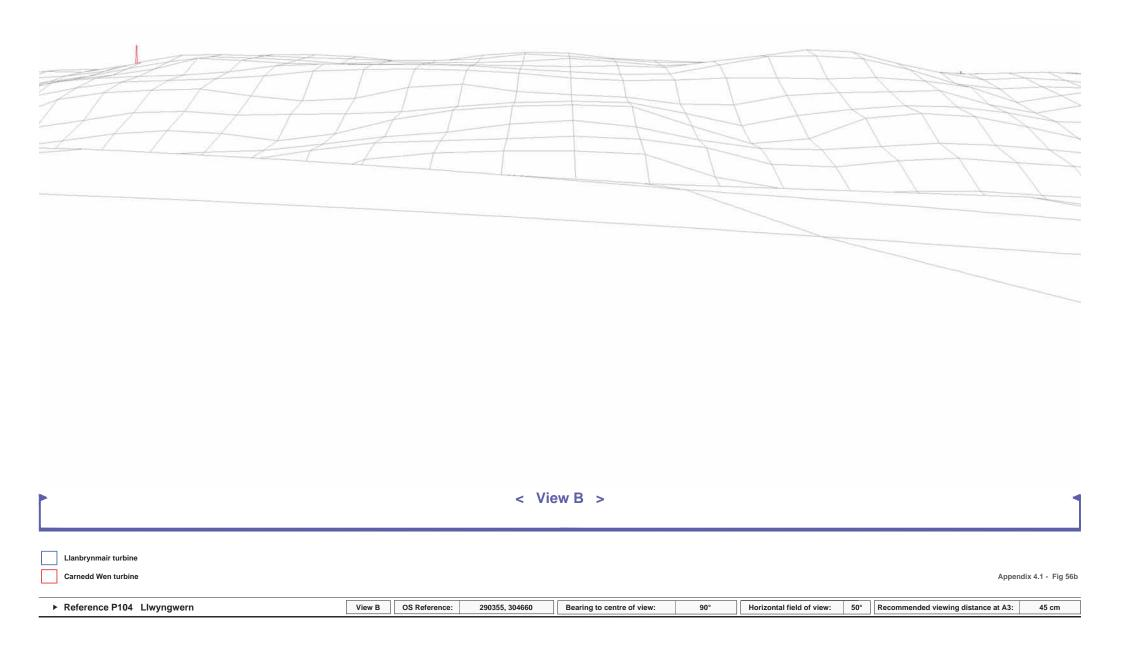
Llanbrynmair turbine Carnedd Wen turbine								Apper	ndix 4.1 - Fig 55a
► Reference P103 Bodhyfryd	View A	OS Reference:	290360, 304663	Bearing to centre of view:	90°	Horizontal field of view:	90°	Recommended viewing distance at A3:	25 cm



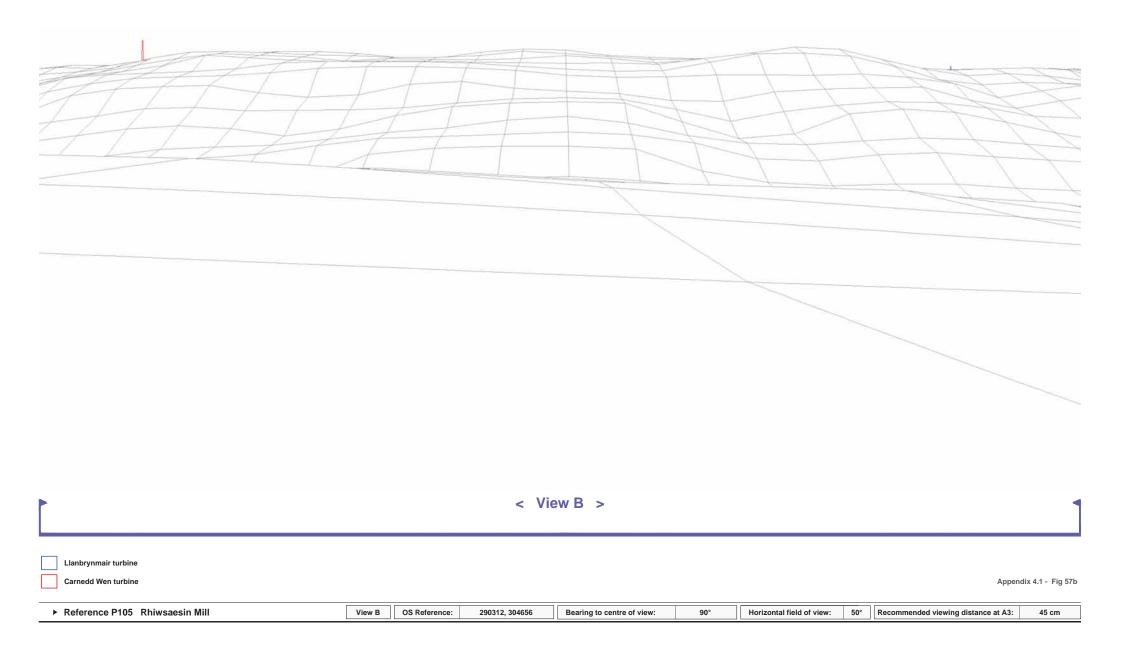
			< Vie	w B >					
Llanbrynmair turbine Carnedd Wen turbine								Append	lix 4.1 - Fig 55b
► Reference P103 Bodhyfryd	View B	OS Reference:	290360, 304663	Bearing to centre of view:	90°	Horizontal field of view:	50°	Recommended viewing distance at A3:	45 cm


Llanbrynmair turbine										
Carnedd Wen turbine								Apper	ndix 4.1 - Fig 56a	
► Reference P104 Llwyngwern	View A	OS Reference:	290355, 304660	Bearing to centre of view:	90°	Horizontal field of view:	90°	Recommended viewing distance at A3:	25 cm	I

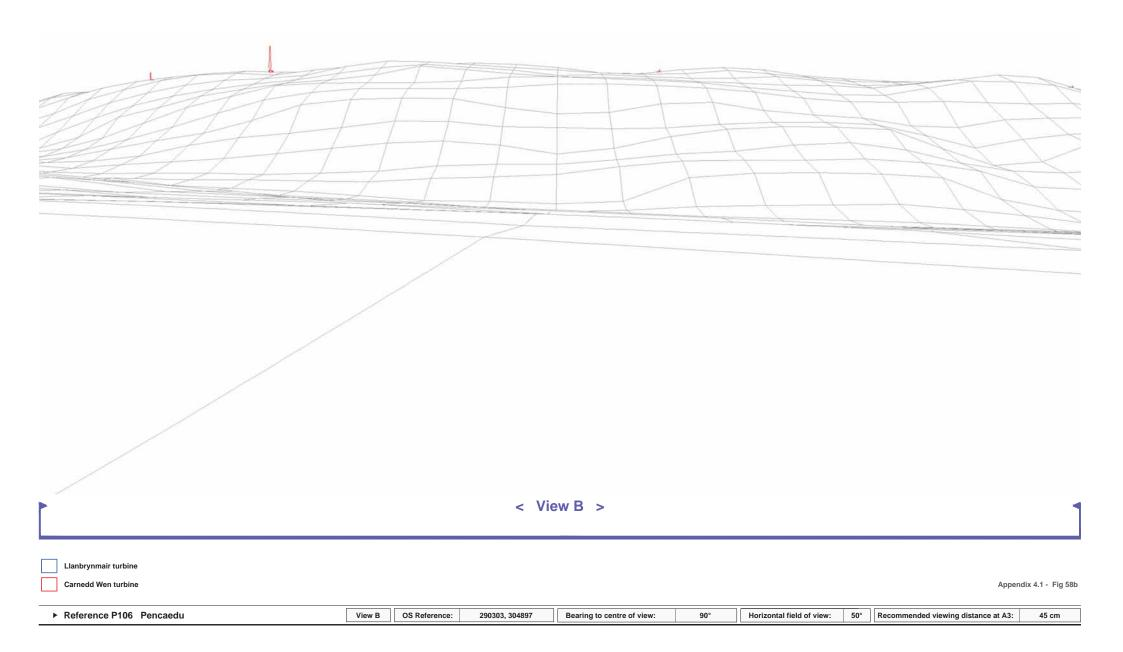




Llanbrynmair turbine Carnedd Wen turbine								Apper	udix 4.1 - Fig 57a
► Reference P105 Rhiwsaesin Mill	View A	OS Reference:	290312, 304656	Bearing to centre of view:	90°	Horizontal field of view:	90°	Recommended viewing distance at A3:	25 cm

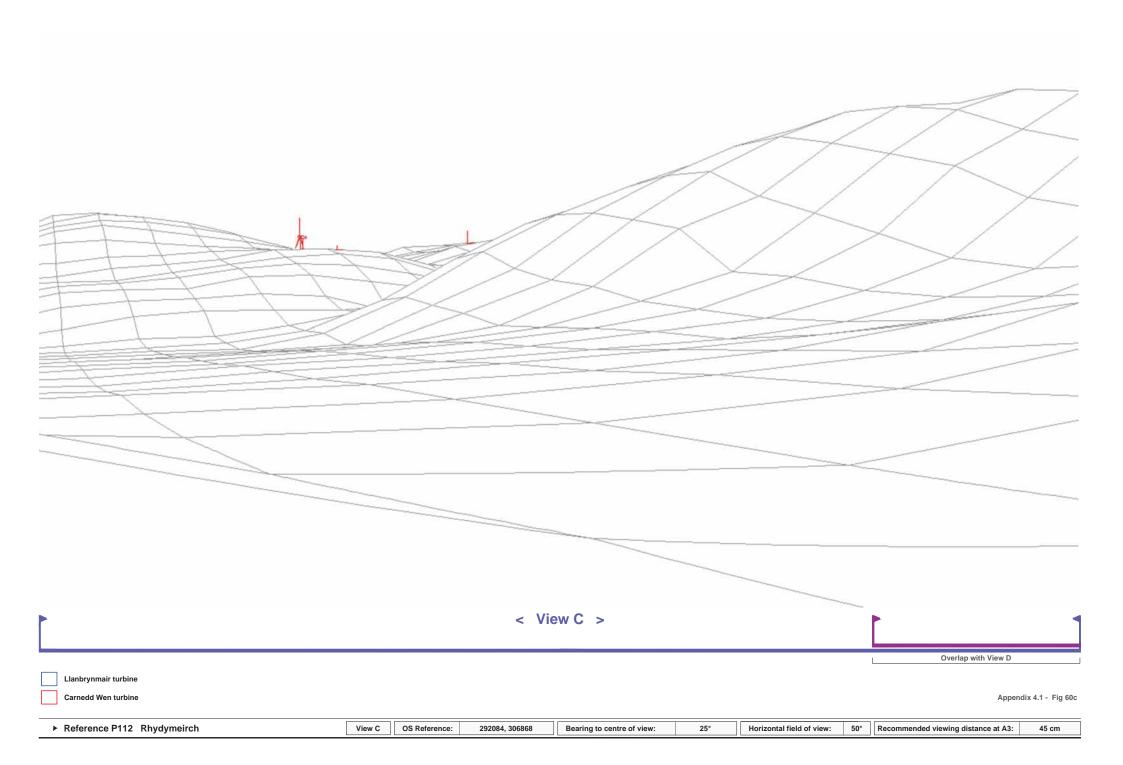




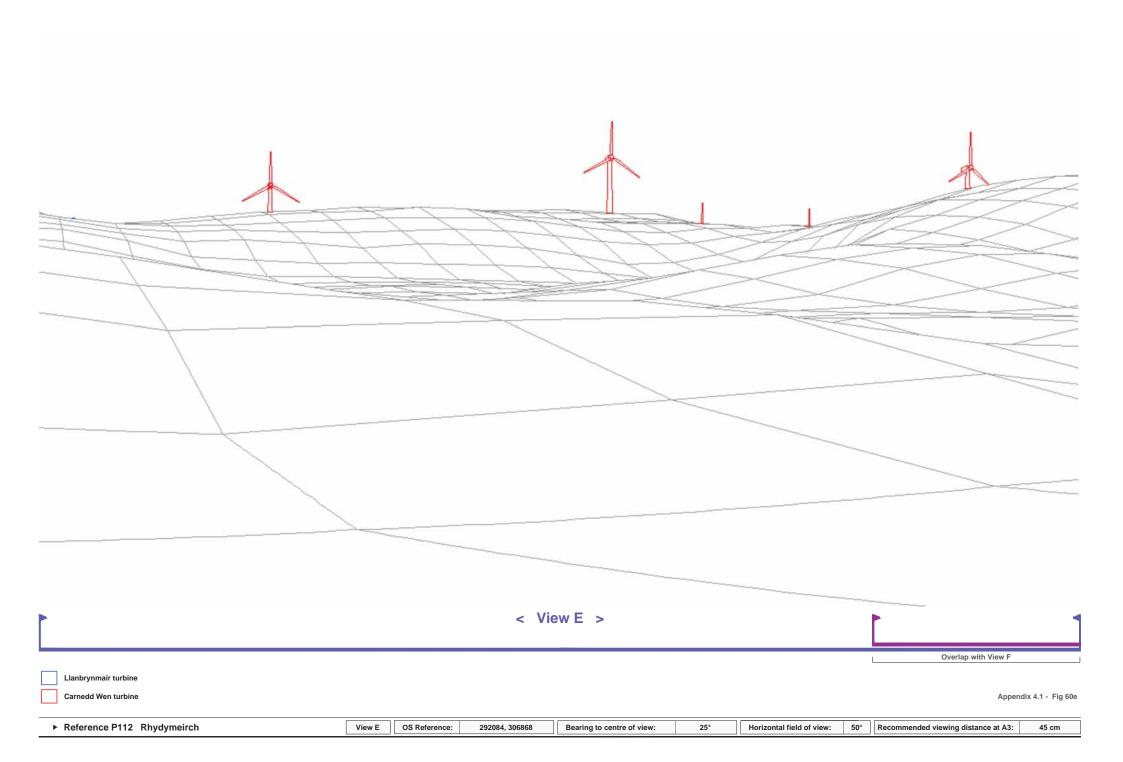


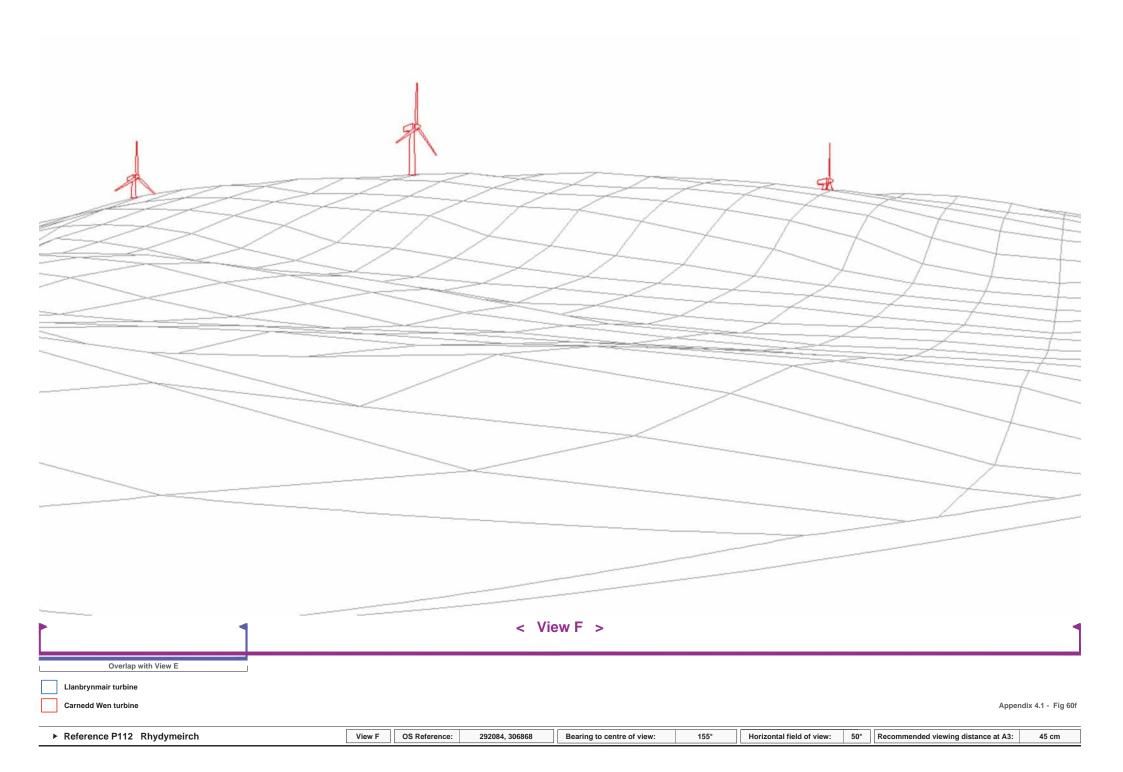
					view horizon
rth 10	20 1 1 1 1 1 1 1 1 1 1	40 			80 Ea
	< View C >	1	<	View D >	1
Llanbrynmair turbine Carnedd Wen turbine					Appendix 4.1 - Fig 60a
► Reference P112 Rhydymeirch	View A OS Referen	ce: 292084, 306868 Bearing to centre	e of view: 45° Horizon	tal field of view: 90° Recommended	viewing distance at A3: 25 cm

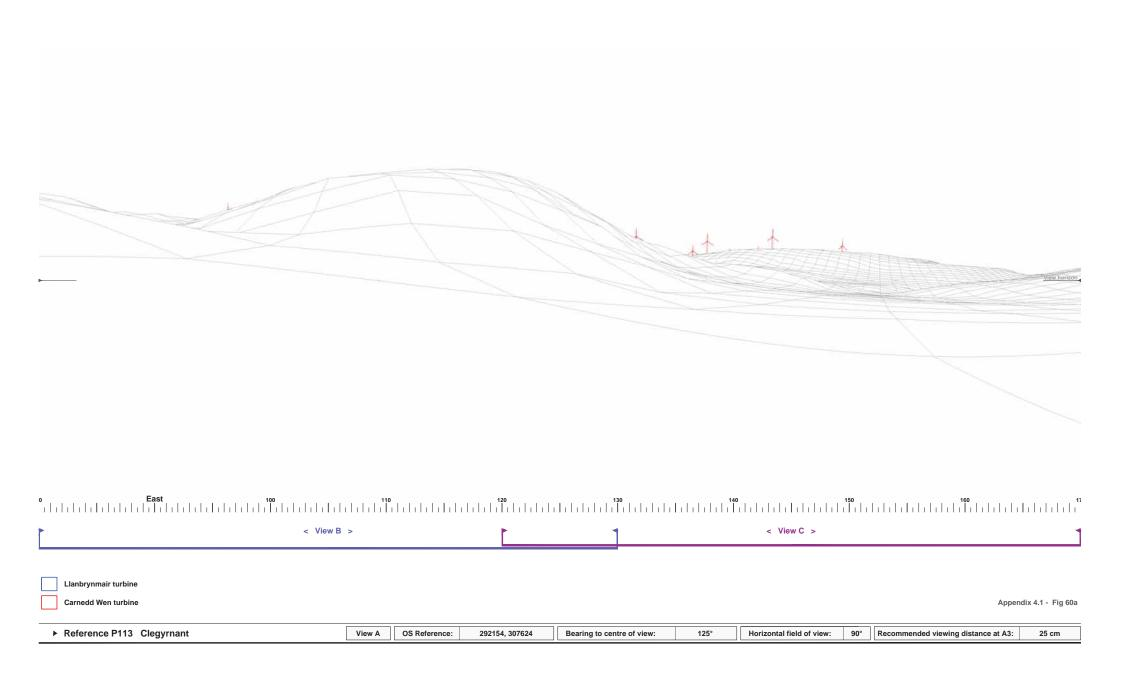
					Tiefw horizon,
110 	↓ ↓ ↓ ↓ ↓ ↓ ↓ ↓ ↓ ↓	130 , , , , , , , , , ,	140 1 1 1 1 1 1 1 1 1 1	150	170 Soi
Llanbrynmair turbine Carnedd Wen turbine					Appendix 4.1 - Fig 60b
► Reference P112 Rhydymeirch	View B OS Reference:	292084, 306868 B	earing to centre of view: 135	° Horizontal field of view: 90° Re	commended viewing distance at A3: 25 cm



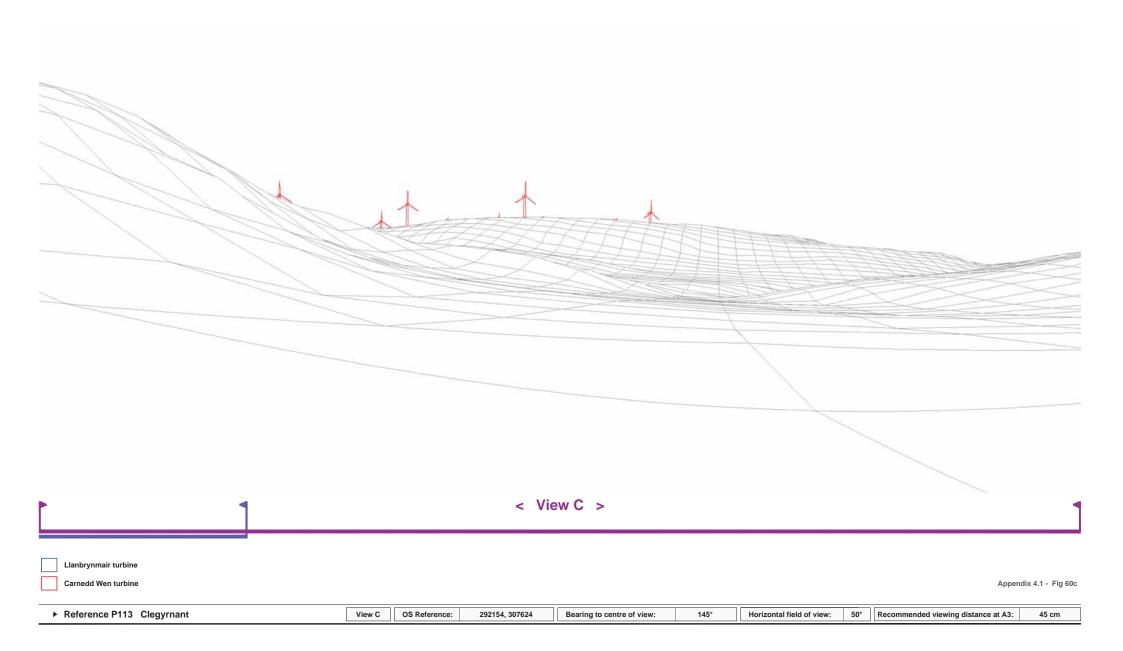
			< Vi	ew D >					1
Overlap with View C Llanbrynmair turbine Carnedd Wen turbine									Appendix 4.1 - Fig 60d
► Reference P112 Rhydymeirch	 View D O	S Reference:	292084, 306868	Bearing to centre of view:	65°	Horizontal field of view:	50° I	Recommended viewing distance	at A3: 45 cm



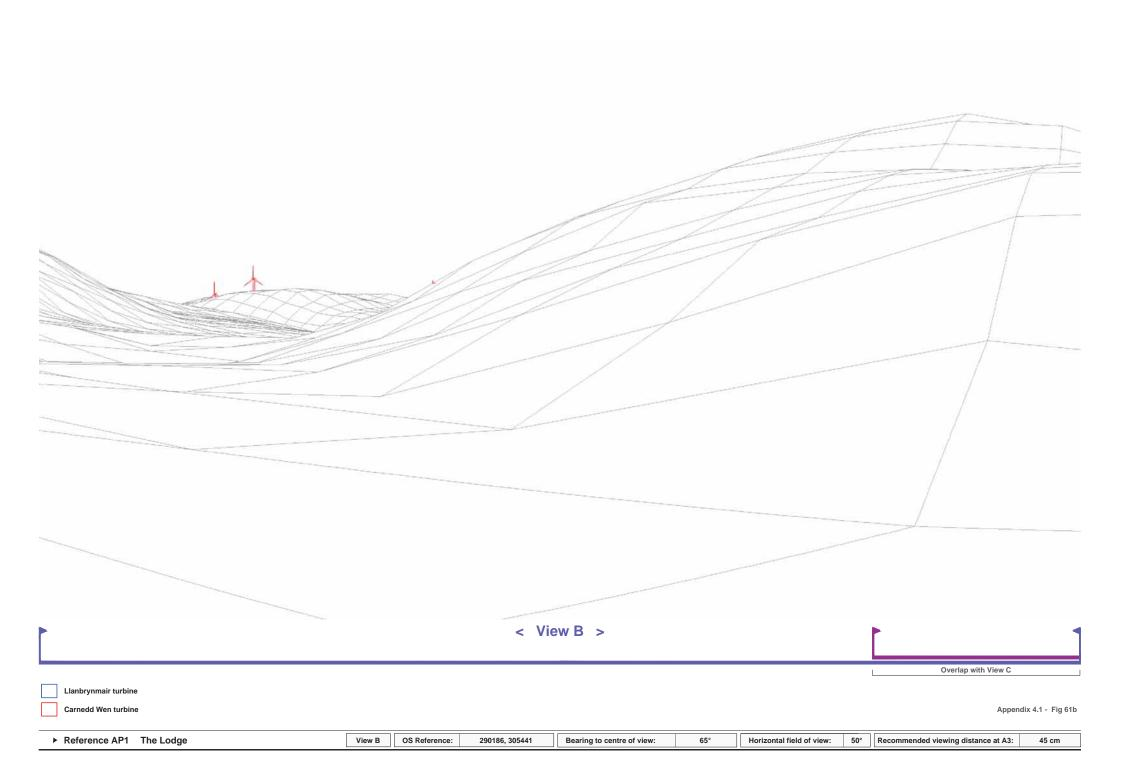


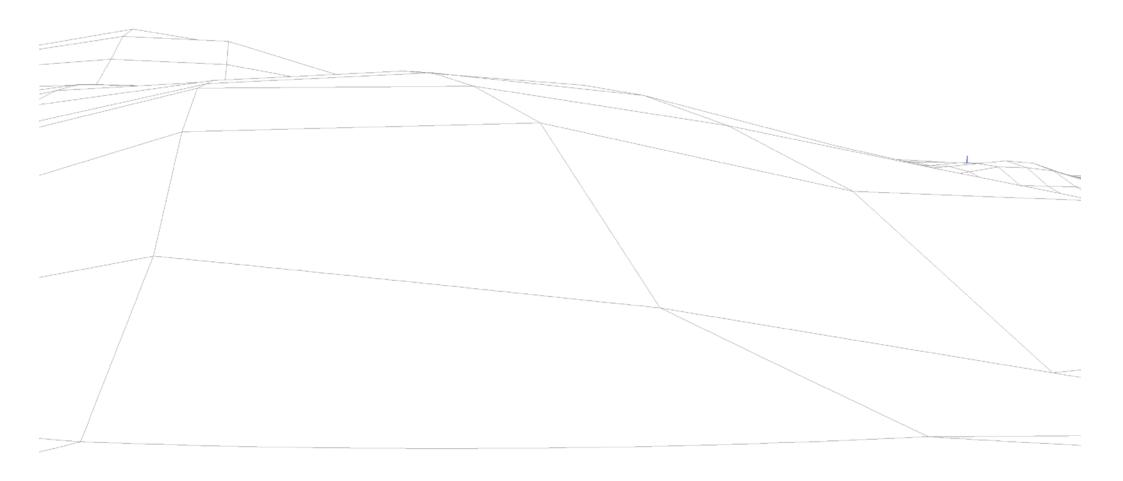



			< Vi	ew B >					
Llanbrynmair turbine Carnedd Wen turbine									4.1 - Fig 60b
Reference P113 Clegyrnant	View B	OS Reference:	292154, 307624	Bearing to centre of view:	105°	Horizontal field of view:	50°	Recommended viewing distance at A3:	45 cm

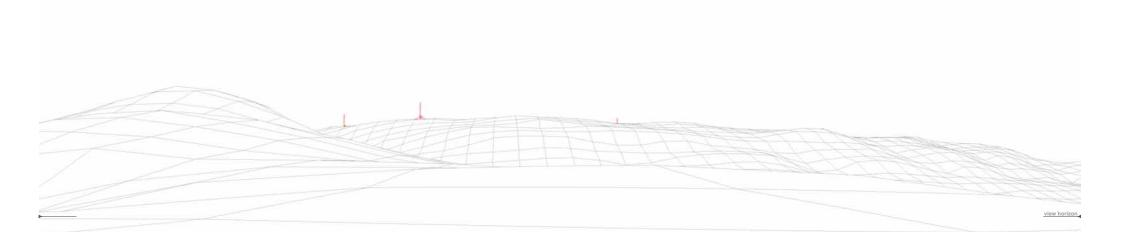


		7-1				
			1			
	a da		1			
			1			
						view horizon
0 0 1 1 1 1 1 1 1 1 1 1	70	80	East	100	110	
< Vie	w B >			< View C >		
Llanbrynmair turbine						
Carnedd Wen turbine						Appendix 4.1 - Fig 61a
► Reference AP1 The Lodge	View A OS Reference:	290186, 305441	Bearing to centre of view:	85° Horizontal field of	view: 90° Recommended v	iewing distance at A3: 25 cm

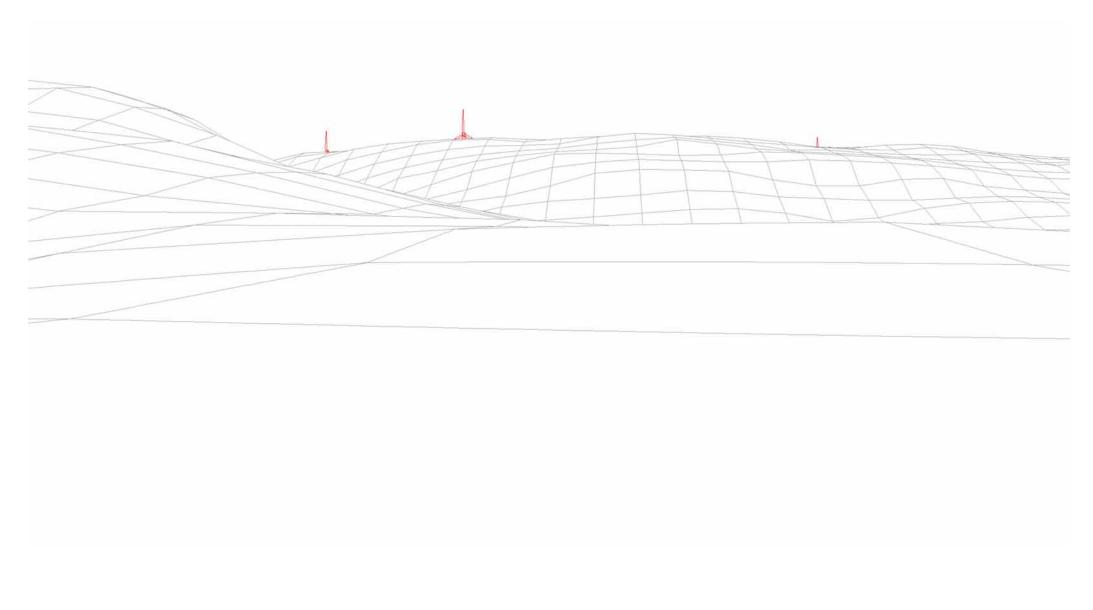








Llanbrynmair turbine									
Carnedd Wen turbine								Apper	ndix 4.1 - Fig 62a
Reference AP2 Opposite P109	View A	OS Reference:	290113, 305132	Bearing to centre of view:	109.95°	Horizontal field of view:	90°	Recommended viewing distance at A3:	25 cm



I	Reference AP2 Opposite P109	View B	OS Reference:	290113, 305132	Bearing to centre of view:	102°	Horizontal field of view:	50°	Recommended viewing distance at A3:	45 cm
	Carnedd Wen turbine								Appen	dix 4.1 - Fig 62b
	Llanbrynmair turbine									



Llanbrynmair turbine										
Carnedd Wen turbine								Appen	dix 4.1 - Fig 63a	
Reference AP4 Adjacent to P28 Pantglas	View A	OS Reference:	293161, 300941	Bearing to centre of view:	0°	Horizontal field of view:	90°	Recommended viewing distance at A3:	25 cm	

